

This factsheet is as at 28 March 2024 unless otherwise specified.

Xtrackers MSCI Taiwan UCITS ETF 1C

a sub fund of Xtrackers

At a Glance

- Direct investment in Taiwanese equities
- Provides diversified exposure to large and mid-cap Taiwanese equities, with 85% market representation

| Fund information | |
|--------------------------|---|
| ISIN | LU0292109187 |
| Share class currency | USD |
| Fund Currency | USD |
| Fund launch date | 19 June 2007 |
| Domicile | Luxembourg |
| Portfolio Methodology | Direct Replication |
| Sub-Portfolio Manager | DWS Investments UK Ltd |
| Investment Manager | DWS Investment GmbH |
| Custodian | State Street Bank International GmbH, Luxembourg Branch |
| All-in fee ¹ | 0.65% p.a. |
| Income treatment | Capitalising |
| NAV per Share | USD 59.57 |
| Total Fund Assets | USD 112.71 Million |
| Total Shares Outstanding | 1.89 Million |
| 1.00 | |

¹ Please see additional information / glossary.

Reference Index key features

The MSCI Taiwan 20-35 Custom Index aims to reflect the performance of the following market:

- Large and mid-cap companies listed in Taiwan
- Covers approximately 85% of free-float market capitalisation
- Weighted by free-float adjusted market capitalization with the largest group entity in the index limited to 35% and the weight of the other entities limited to 20% with a buffer of 10% applied on these limits at each index rebalancing
- Reviewed on a quarterly basis

Additional information on the index, selection and weighting methodology is available at www.msci.com

Key Risks

- —The value of your investment may go down as well as up and past performance does not predict future returns. Investor capital may be at risk up to a total loss.
- —The Fund is exposed to less economically developed economies (known as emerging markets) which involve greater risks than well developed economies. Political unrest and economic downturn may be more likely and will affect the value of your investment.
- —The value of an investment in shares will depend on a number of factors including, but not limited to, market and economic conditions, sector, geographical region and political events.
- —The Fund is exposed to market movements in a single country or region which may be adversely affected by political or economic developments, government action or natural events that do not affect a fund investing in broader markets.

| Listing and trading information | | | | | |
|---------------------------------|------------------|-------------|------------------|--|--|
| Exchange | Bloomberg Ticker | Reuters RIC | Trading Currency | | |
| Xetra | XMTW GY | XMTW.DE | EUR | | |
| SIX Swiss Exchange | XMTW SW | XMTW.S | CHF | | |
| Stuttgart Stock Exchange | XMTW GS | XMTW.SG | EUR | | |
| London Stock Exchange | XMTW LN | XMTW.L | GBp | | |
| London Stock Exchange | XMTD LN | XMTD.L | USD | | |
| Hong Kong Stock Exchange | 3036 HK | 3036.HK | HKD | | |

| Cumulative performance figures | | | | | | | |
|--------------------------------|---------|----------|----------|--------|---------|--------------------------|--|
| | 1 Month | 3 Months | 6 Months | 1 Year | 3 Years | Annualised Volatility | |
| Share Class | 5.77% | 8.32% | 26.51% | 22.85% | 12.20% | 21.73% | |
| Index | 5.83% | 8.50% | 26.93% | 23.71% | 14.58% | 21.00% | |
| Tracking Difference | -0.06% | -0.18% | -0.42% | -0.86% | -2.38% | - | |
| Tracking Error | 0.03% | 0.03% | 0.03% | 0.03% | 0.05% | - | |

| Calendar year performance figures | | | | | | |
|-----------------------------------|--------|--------|--------|---------|--------|--------|
| | 2019 | 2020 | 2021 | 2022 | 2023 | YTD |
| Share Class | 35.39% | 37.37% | 27.24% | -29.55% | 28.69% | 8.32% |
| Index | - | - | 28.14% | -29.05% | 29.58% | 8.50% |
| Tracking Difference | - | - | -0.90% | -0.50% | -0.89% | -0.18% |
| Tracking Error | - | - | 0.07% | 0.04% | 0.03% | 0.03% |



Source: DWS. Index Provider

*Restructuring event(s): 01 December 2020 to date Index: MSCI Taiwan 20-35 Custom Index | Performance shown: ETF NAV (USD) vs index (USD).

19 June 2007 to 01 December 2020 Index: MSCI Total Return Net Taiwan Index | Performance shown: ETF NAV (USD) vs index (USD).

Index performance, Tracking Error and Tracking Difference calculations were reset on 01 December 2020.

| Rolling performance figures | | | | | | | | | | | |
|-----------------------------|-------------|-------------|-------------|-------------|-------------|-------------|-------------|-------------|-------------|-------------|-----------------|
| | 3/14 - 3/15 | 3/15 - 3/16 | 3/16 - 3/17 | 3/17 - 3/18 | 3/18 - 3/19 | 3/19 - 3/20 | 3/20 - 3/21 | 3/21 - 3/22 | 3/22 - 3/23 | 3/23 - 3/24 | Since launch |
| Share Class | 11.72% | -9.08% | 22.18% | 18.91% | -5.98% | 0.37% | 89.59% | 6.39% | -14.16% | 22.85% | 7.64% |
| Index | - | - | - | - | - | - | - | 7.15% | -13.56% | 23.71% | - |
| Tracking Difference | - | - | - | - | - | - | - | -0.76% | -0.60% | -0.86% | - |
| Tracking Error | - | - | - | - | - | - | - | 0.07% | 0.04% | 0.03% | - |

Past performance does not predict future returns.



This factsheet is as at 28 March 2024 unless otherwise specified.

| Top 10 ETF constituents | | |
|------------------------------------|--------------|--------|
| Issuer | ISIN | Weight |
| TAIWAN SEMICONDUCTOR MANUFACTURING | TW0002330008 | 32.82% |
| HON HAI PRECISION INDUSTRY LTD | TW0002317005 | 6.12% |
| MEDIATEK INC | TW0002454006 | 5.56% |
| QUANTA COMPUTER INC | TW0002382009 | 2.39% |
| DELTA ELECTRONICS INC | TW0002308004 | 2.11% |
| UNITED MICRO ELECTRONICS CORP | TW0002303005 | 1.85% |
| CTBC FINANCIAL HOLDING LTD | TW0002891009 | 1.81% |
| FUBON FINANCIAL HOLDING LTD | TW0002881000 | 1.71% |
| CHUNGHWA TELECOM LTD | TW0002412004 | 1.50% |
| ASE TECHNOLOGY HOLDING LTD | TW0003711008 | 1.50% |

| ETF PE Ratio (Forward) | 17.84 |
|----------------------------------|-------|
| ETF PE Ratio (Trailing) | 20.71 |
| Number of Securities in the Fund | 92 |
| | |

Source: DWS, 28 March 2024

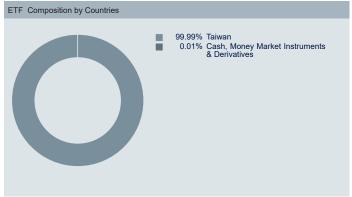
ETE Fundamentals

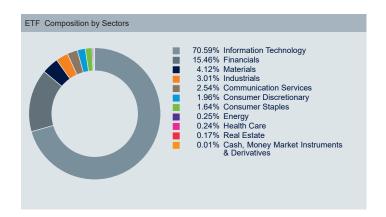
| Index information | |
|------------------------------|--------------------------------|
| Index Name | MSCI Taiwan 20-35 Custom Index |
| Index Provider | MSCI INC. |
| Bloomberg Symbol | NU728263 |
| Index Type | Total Return Net |
| Index Base Currency | USD |
| Number of Index constituents | 89 |
| Index Rebalance Frequency | Quarterly |

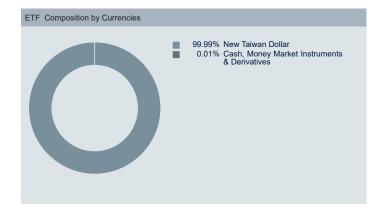
Source: Index Provider

MSCI Taiwan UCITS ETF

Source: DWS Figures may not always add up to 100.00% due to rounding







Further information on Xtrackers

DWS CH AG **Xtrackers** Prime Tower - Hardstrasse 201 CH-8021 Zürich

Hotline: +41 (44) 227 3747 Webseite: www.etf.dws.com/en-ch/ E-Mail: Xtrackers.Switzerland@dws.com

Additional Information

A Glossary of Terms is available at Xtrackers.com.

ETF performance is shown on NAV basis, net of fees and index replication costs. Index performance is calculated on a total return basis. On restructuring event dates, index values are re-based to match the index level of the previous index. Volatility is calculated since launch of the share class.

Disclaimer

The information included in this document is intended to be advertising of the aforementioned financial services / financial products, according to Art. 68 of the Financial Services Act (FinSA). This document has been prepared without consideration of the investment needs, objectives or financial circumstances of any investor. Before making an investment decision, investors need to consider, with or without the assistance of an investment adviser, whether the investments and strategies described or provided by DWS are appropriate in light of their particular investment needs, objectives and financial circumstances. Information in this document has been prepared from sources believed to be reliable and current. However, accuracy or completeness of the sources cannot be guaranteed. DWS does not give tax or legal advice. Investors should seek advice from their own tax experts and lawyers, when considering investments and strategies suggested by DWS. Investments with DWS are not guaranteed. DWS does not give tax or legal advice. Investors should seek advice from their own tax experts and by the Federal Deposit Insurance Corporation ("FDIC") or any other governmental entity, and are not guaranteed by obligations of DWS or its affiliates.

Investments are subject to various risks, including market fluctuations, regulatory change, counterparty risk, possible delays in repayment and loss of income and principal invested. The value of the investment are possible even over short periods of time. This document is and you may not recover the amount originally invested at any point in time. Furthermore, substantial fluctuations of the value of the investment are possible even over short periods of time. This document has been prepared to a foreign and provided by the provided by obligations or other lumination or which would subject DWS to any registration or further value of the investment are possibl

Any investment decision in relation to a fund should be based solely on the latest version of the prospectus, the audited annual and, if more recent, un-audited semi-annual reports and the Key Information Document (KID Any investment decision in relation to a fund should be abset solerly on the latest version of the prospectus, in the adulted annual and, in Indicated we demind in a finite recent, in relation to a fund should be a considered from the registered office of the Swiss Representative at DWS CH AG, Hardstrasses 201, CH-8005 Zurich or on https://ett.dws.com/en-ch/ in English and https://ett.dws.com/de-ch/ in German. In respect of the united office of the Polace of performance is the registered office of the Representative or at the registered office of the Representative at DWS CH AG, Hardstrasses 201, CH-8005 Zurich or on https://ett.dws.com/en-ch/ in English and https://ett.dws.com/de-ch/ in German. In respect of the united office of the Representative of the place of performance is the registered office of the Representative or at the re

Index Disclaimer

The funds or securities referred to herein are not sponsored, endorsed, or promoted by MSCI, and MSCI bears no liability with respect to any such funds or securities or any index on which such funds or securities are based. The Prospectus of Xtrackers MSCI Taiwan UCITS ETF contains a more detailed description of the limited relationship MSCI has with Xtrackers and any related funds.