





# **CADIZ BCI MONEY MARKET FUND (A)**

## MINIMUM DISCLOSURE DOCUMENT | 31 DECEMBER 2023

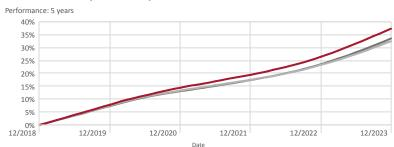
## **INVESTMENT OBJECTIVE**

The investment objective is to provide a medium whereby investors can obtain undivided participation in a diversified portfolio of money market instruments and assets in liquid form.

### **INVESTMENT POLICY**

The Cadiz BCI Money Market Fund is a local money market portfolio. The investment objective is to provide a medium whereby investors can obtain undivided participation in a diversified portfolio of money market instruments and assets in liquid form. The primary performance objective of the portfolio is to obtain as high a level of current income as is consistent with preservation and liquidity. Capital gains will be of an incidental nature.

## **PERFORMANCE** (Net of Fees)



Cadiz BCI Money Market Fund (A)

\_\_\_\_ ASISA Category

Fund Benchmark					
Cumulative (%)	1 Year	3 Years	5 Years	10 Years	Since Inception
Fund	8.64	20.00	37.29	95.22	255.07
Fund Benchmark	8.06	18.02	33.45	86.39	231.33
ASISA Category	7.39	16.82	32.38	85.49	230.17
Annualised (%)					
Fund	8.64	6.27	6.54	6.92	7.36
Fund Benchmark	8.06	5.68	5.94	6.42	6.95
ASISA Category	7.39	5.32	5.77	6.37	6.92
Inception date: 27 Feb	2006				

...

Risk Statistics Fund

Standard Deviation	1 Year	3 Years	Maximum Drawdown	1 Year	3 Years
Fund	0.14%	0.52%	Fund	-	-
Fund Benchmark	0.18%	0.52%	Fund Benchmark	-	-
111-b	_1		! !		

Highest and Lowest: Calendar year performance since inception						
Fund	High	12.27%	Fund Benchmark	High	11.69%	
	Low	4.40%		Low	3.81%	

## **MONTHLY RETURNS (%)**

	JAN	FEB	MAR	APR	MAY	JUN	JUL	AUG	SEP	OCT	NOV	DEC	YTD
2023	0.6	0.6	0.7	0.7	0.7	0.7	0.7	0.7	0.7	0.7	0.7	0.7	8.64
2022	0.4	0.4	0.4	0.4	0.4	0.4	0.5	0.5	0.5	0.6	0.6	0.6	5.81
2021	0.4	0.4	0.3	0.4	0.4	0.4	0.4	0.4	0.4	0.4	0.3	0.4	4.40
2020	0.6	0.6	0.6	0.4	0.5	0.5	0.4	0.5	0.5	0.4	0.4	0.4	6.10
2019	0.6	0.6	0.7	0.6	0.6	0.6	0.6	0.6	0.6	0.6	0.6	0.6	7.82
2018	0.6	0.6	0.7	0.6	0.6	0.6	0.6	0.6	0.6	0.6	0.6	0.6	7.75

Annualised return is the weighted average compound growth rate over the period measured.

## **FUND INFORMATION**

Portfolio Manager: Cadiz Asset Management

Launch date:27 Feb 2006Portfolio Value:R 646 784 214NAV Price (Fund Inception):100 centsNAV Price as at month end:100 centsJSE Code:AFMMISIN Number:ZAE000078341

ASISA Category: South African - Interest Bearing -

Money Market

Fund Benchmark: SteFI Composite index

Minimum Investment Amount: None

#Monthly Fixed Admin Fee: Refer page 2 notes

Valuation: Daily
Valuation time: 12:00
Transaction time: 11:30
Regulation 28: No

## FEE STRUCTURE

Annual Service Fee: 0.29% (Incl. VAT)

Performance Fee: None

\* Total Expense Ratio (TER): Sep 23 : 0.32% (PY: 0.32%)
Performance fees incl in TER: Sep 23 : 0.00% (PY: 0.00%)
Portfolio Transaction Cost: Sep 23 : 0.00% (PY: 0.00%)
Total Investment Charge: Sep 23 : 0.32% (PY: 0.32%)
All percentages include VAT,

where applicable

## Income Distribution (cpu)

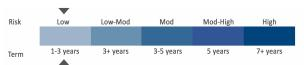
Jan-23	Feb-23	Mar-23	Apr-23	May-23	Jun-23
0.63	0.60	0.68	0.67	0.70	0.70
Jul-23	Aug-23	Sep-23	Oct-23	Nov-23	Dec-23

Date of Income Declaration:

Monthly

Date of Income Payment: 2nd working day of new month

## **RISK PROFILE**



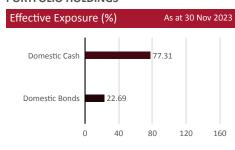
## Low Risk

- This portfolio has no equity exposure, resulting in low risk, stable investment returns.
- The portfolio is exposed to interest rate risks.
- The portfolio is suitable for short term investment horizons.

# **CADIZ BCI MONEY MARKET FUND (A)**

## MINIMUM DISCLOSURE DOCUMENT | 31 DECEMBER 2023

#### PORTFOLIO HOLDINGS



Derivative exposure included above (look-through on underlying funds included) 0.00%



### INFORMATION AND DISCLOSURES

#### Risks

Certain investments - including those involving futures, options, equity swaps, and other derivatives may give rise to substantial risk and might not be suitable for all investors. Where foreign securities are included in the portfolio there may be additional risks such as potential constraints on liquidity and repatriation of funds, macroeconomic risk, political risk, foreign exchange risk, tax risk, settlement risk as well as potential limitations on the availability of market information.

### \* Total Expense Ratio (TER)

Please note: A higher TER ratio does not necessarily imply a poor return, nor does a low TER imply a good return. The current TER cannot be regarded as an indication of future TER's. Transaction Costs are a necessary cost in administering the Fund and impacts Fund returns. It should not be considered in isolation as returns may be impacted by many other factors over time including market returns, the type of Fund, the investment decisions of the investment manager and the TER. The prior year ("PY") TER and Transaction cost calculations are based upon the portfolio's direct costs for the financial year ended 30 June 2023, whilst the underlying portfolios' ratio and cost calculations are based upon their most recent published figures, being 30 September 2023.

#### **Effective Annual Cost:**

Boutique Collective Investments adopted the ASISA Standard on Effective Annual Cost ("EAC"). The EAC measure allows you to compare charges on your investments as well as their impact on your investment returns prior to investing. For further information regarding the ASISA Standard on Effective Annual Cost and access to the EAC calculator please visit our website at www.bcis.co.za. BCI calculates the EAC as per the ASISA standard for a period of 3 years up till the most recent TER reporting period.

#Monthly Fixed Admin Fee: R15 excl. VAT which will apply to all direct investor accounts with balances of less than R100 000 at month end, unless an investor transacts online, in which case no such fee will be levied

### **Total Investment Charges**

* Total Expense Ratio (TER)	Transactional Cost (TC)	Total Investment Charge (TER & TC)
0.32%	0.00%	0.32%
Of the value of the Fund was incurred as expenses relating to the administration of the Fund.	Of the value of the Fund was incurred as costs relating to the buying and selling of the assets underlying the Fund.	Of the value of the Fund was incurred as costs relating to the investment of the Fund.

## **FAIS Conflict of Interest Disclosure**

Please note that your financial advisor may be a related party to the co-naming partner and/or BCI. It is your financial advisor's responsibility to disclose all fees he/she receives from any related party. The portfolio's TER includes all fees paid by portfolio to BCI, the trustees, the auditors, banks, the co-naming partner, underlying portfolios, and any other investment consultants/managers as well as distribution fees and LISP rebates, if applicable. The portfolio's performance numbers are calculated net of the TER expenses. The investment manager earns a portion of the service charge and performance fees where applicable. In some instances portfolios invest in other portfolios which form part of the BCI Scheme. These investments will be detailed in this document, as applicable.

## **Investment Manager**

Cadiz Asset Management (Pty) Ltd is an authorised Financial Service Provider FSP 45442.

- 🕂 Additional information, including application forms, annual or quarterly reports can be obtained from BCI, free of charge or can be accessed on our website www.bcis.co.za.
- -;- Valuation takes place daily and prices can be viewed on our website (www.bcis.co.za) or in the daily newspaper.
- + Actual annual performance figures are available to existing investors on request.
- 4 Upon request the Manager will provide the investor with portfolio quarterly investment holdings reports.

## **Management Company Information**

Boutique Collective Investments (RF) (Pty) Limited Catnia Building, Bella Rosa Village, Bella Rosa Street, Bellville, 7530

Tel: +27 (0)21 007 1500/1/2

+ Email: clientservices@bcis.co.za + www.bcis.co.za

## **Custodian / Trustee Information**

The Standard Bank of South Africa Limited Tel: 021 441 4100

## DISCLAIMER

Boutique Collective Investments (RF) (Pty) Ltd ("BCI") is a registered Manager of the Boutique Collective Investments Scheme, approved in terms of the Collective Investments Scheme Control Act, No 45 of 2002 and is a full member of ASISA. Collective Investment Schemes in securities are generally medium to long term investments. The value of participatory interests may go up or down and past performance is not necessarily an indication of future performance. BCI does not guarantee the capital or the return of a portfolio. Collective Investments are traded at ruling prices and can engage in borrowing and scrip lending. A schedule of fees, charges and maximum commissions is available on request. BCI reserves the right to close the portfolio to new investors and reopen certain portfolios from time to time in order to manage them more efficiently. Additional information, including application forms, annual or quarterly reports can be obtained from BCI, free of charge. Performance figures quoted for the portfolio are from Morningstar, as at the date of this minimum disclosure document for a lump sum investment, using NAV-NAV with income reinvested and do not take any upfront manager's charge into account. Income distributions are declared on the ex-dividend date. Actual investment performance will differ based on the initial fees charge applicable, the actual investment date, the date of reinvestment and dividend withholding tax. BCI retains full legal responsibility for the third party named portfolio. Although reasonable steps have been taken to ensure the validity and accuracy of the information in this document, BCI does not accept any responsibility for any claim, damages, loss or expense, however it arises, out of or in connection with the information in this document, whether by a client, investor or intermediary. This document should not be seen as an offer to purchase any specific product and is not to be construed as advice or guidance in any form whatsoever. Investors are encouraged to obtain independent professional investment and taxation advice before investing with or in any of BCI's products. Access the BCI Privacy Policy and the BCI Terms and Conditions on the BCI website (www.bcis.co.za). A money market portfolio is not the same as a bank deposit account. The price is targeted at a constant value. The total return to the investor is made up of interest received and any gain or loss made on any particular instrument. In most cases the return will merely have the effect of increasing or decreasing the daily yield, but that in the case of abnormal losses it can have the effect of reducing the capital value of the portfolio. Excessive withdrawals from the portfolio may place the portfolio under liquidity pressures and in such circumstances a process of ring-fencing of withdrawal instructions and managed pay-outs over time may be followed. The yield is calculated using an annualised seven day rolling average