

Ordinary Shares

■ Fund objective

The investment objective is to maximise shareholders' total returns by investing in the shares and securities of property companies and property related businesses internationally and also in investment property located in the UK.

■ Cumulative performance as at 28-March-24 (%)

	1 Month	3 Months	6 Months	YTD	1 Year	3 Years	5 Years
Nav	9.1	-3.5	17.1	-3.5	21.0	-5.1	1.1
Benchmark	8.4	-4.1	16.3	-4.1	15.4	-14.5	-14.8
Share price	5.2	-5.1	17.6	-5.1	22.9	-6.0	0.3

■ Discrete performance as at 28-March-24 (%)

	2023/2024	2022/2023	2021/2022	2020/2021	2019/2020
Nav	21.0	-35.5	21.6	20.6	-11.7
Benchmark	15.4	-34.0	12.2	15.9	-14.0
Share price	22.9	-36.2	19.9	28.3	-16.8

Source: Columbia Threadneedle Investments, Lipper

Performance data is in GBP \pounds terms. Investors should be aware that past performance should not be considered a guide to future performance. All fund performance data is net of all fees and expenses.

Sector allocation (% NAV)

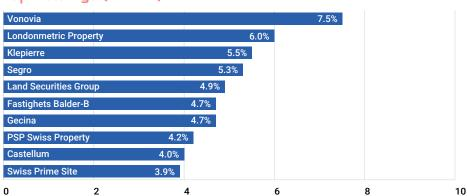
Industrials	19.8
German Residential	15.1
UK Diversifieds	12.4
European Shopping Centres	11.2
Swiss Diversified	8.1
French Offices	6.8
Swedish Diversified	6.0
Nordic Residential	5.2
UK Majors	4.9
UK Direct Property	3.4
Spanish Diversified	3.2
Student Housing	2.8

German Offices	2.4
UK Retail	1.9
Self Storage	1.5
European Healthcare	1.4
UK Healthcare	1.4
UK London Offices	1.4
Supermarkets	1.0
Hotels	0.7
Benelux Diversified	0.2
UK/Ireland Residential	0.1
Norwegian Offices	0.0
Total	110.9

Trust Facts

Fund manager(s):	Marcus Phayre-Mudge
Fund type:	UK Investment Trust
Sector:	AIC Property Securities
Benchmark:	FTSE EPRA/NAREIT Developed Europe Capped TR Net GBP
Fund currency:	GBP
Fund size:	£1115m
Share price:	325.0p
Historic Yield:	4.9%
Net gearing:	10.9%
Ongoing charge:	1.23%
Annual management fee:	£4.09m plus 0.20% of net assets p.a
	15% of outperformance
Performance fee:	of benchmark plus 1% hurdle
Performance fee: Distribution policy:	
	1% hurdle Semi-annual
Distribution policy:	1% hurdle Semi-annual January, August
Distribution policy: Year end:	1% hurdle Semi-annual January, August 31 March
Distribution policy: Year end: ISIN:	1% hurdle Semi-annual January, August 31 March GB0009064097
Distribution policy: Year end: ISIN: FATCA:	1% hurdle Semi-annual January, August 31 March GB0009064097 ML6PKQ.99999.SL.826
Distribution policy: Year end: ISIN: FATCA: NAV (Inc) per share:	1% hurdle Semi-annual January, August 31 March GB0009064097 ML6PKQ.99999.SL.826 351.4
Distribution policy: Year end: ISIN: FATCA: NAV (Inc) per share: Discount:	1% hurdle Semi-annual January, August 31 March GB0009064097 ML6PKQ.99999.SL.826 351.4 -7.5%

Top holdings (% NAV)











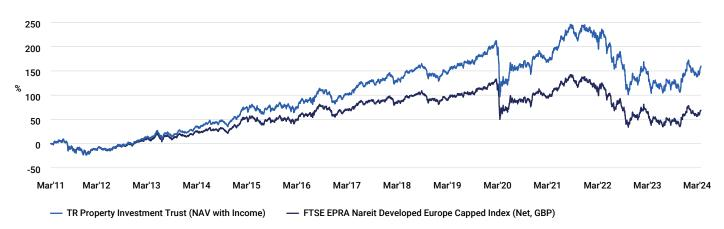








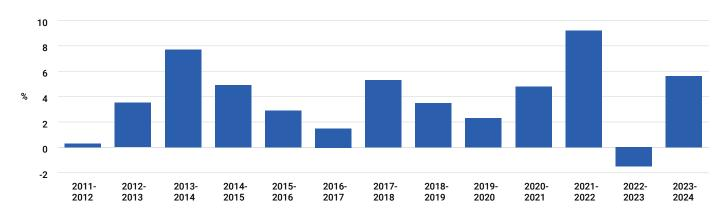
Historical Performance



Fund performance



Excess return (net of fees) vs Benchmark per financial year

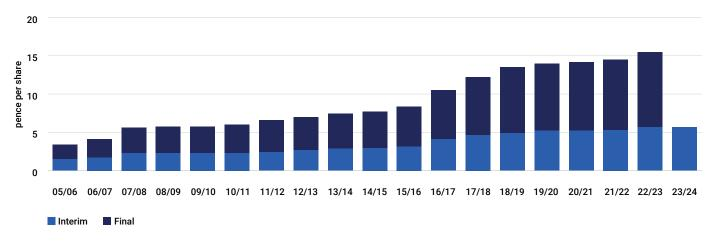






March 2024 - all data as of 28/03/2024 unless otherwise stated

Dividend history



Risk warning

The value of investments and any income derived from them can go down as well as up as a result of market or currency movements and investors may not get back the original amount invested. The market value of the shares of TR Property may not reflect the underlying net asset value of the investments held by TR Property. TR Property is able to borrow to raise further funds for investment purposes if the fund manager and the board of directors consider that it may be commercially advantageous to do so. This is generally described as "gearing". An investment trust which has made investments as a result of gearing may have a more volatile share price as a result; gearing can increase shareholder returns in rising markets but conversely can increase the extent to which the value of the funds attributable to shareholders decreases in falling markets.

■ © 2024 Columbia Threadneedle Investments. Columbia Threadneedle Investments is the global brand name of the Columbia and Threadneedle group of companies.

This financial promotion is issued for marketing and information purposes only by Columbia Threadneedle Investments in the UK.

TR Property Investment Trust PLC is an investment trust and its Ordinary Shares are traded on the main market of the London Stock Exchange.

English language copies of the key information document (KID) can be obtained from Columbia Threadneedle Investments, Cannon Place, 78 Cannon Street, London EC4N 6A. Email: inv.trusts@columbiathreadneedle.com or electronically at www.columbiathreadneedle.com. Please read before taking any investment decision.

The information provided in the marketing material does not constitute, and should not be construed as, investment advice or a recommendation to buy, sell or otherwise transact in the Funds. The manager has the right to terminate the arrangements made for marketing.

Financial promotions are issued for marketing and information purposes; in the United Kingdom by Columbia Threadneedle Management Limited, which is authorised and regulated by the Financial Conduct Authority; in the EEA by Columbia Threadneedle Netherlands B.V., which is regulated by the Dutch Authority for the Financial Markets (AFM); and in Switzerland by Columbia Threadneedle Management (Swiss) GmbH, acting as representative office of Columbia Threadneedle Management Limited. In the Middle East: This document is distributed by Columbia Threadneedle Investments (ME) Limited, which is regulated by the Dubai Financial Services Authority (DFSA). For Distributors: This document is intended to provide distributors with information about Group products and services and is not for further distribution. For Institutional Clients: The information in this document is not intended as financial advice and is only intended for persons with appropriate investment knowledge and who meet the regulatory criteria to be classified as a Professional Client or Market Counterparties and no other Person should act upon it.



