A Accumulation USD | Data as at 30.06.2021

Fund objectives and investment policy

The fund aims to provide income and capital growth in excess of the Bloomberg Barclays US Aggregate Bond (TR) Index after fees have been deducted over a three to five year period by investing in bonds denominated in USD.

This fund may use financial derivative instruments as a part of the investment process. Derivatives carry a high degree of risk and should only be considered by sophisticated investors.

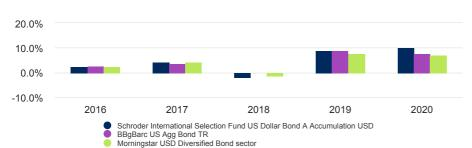
Past Performance is not a guide to future performance and may not be repeated. The value of investments and the income from them may go down as well as up and investors may not get back the amounts originally invested. Exchange rate changes may cause the value of any overseas investments to rise or fall.

Share class performance (%)

Performance (%)	1 month	3 months	6 months	YTD	1 year	3 years	5 years	10 years
Fund (bid to bid)	0.6	1.9	-1.2	-1.2	2.0	19.1	18.5	39.1
Fund (offer to bid)	-2.5	-1.1	-4.2	-4.2	-1.1	15.5	15.0	34.9
Target	0.7	1.8	-1.6	-1.6	-0.3	16.9	16.1	39.6
Comparator	0.3	1.5	-1.1	-1.1	2.4	14.9	14.6	31.6

Annualized performance (%)	3 years	5 years	10 years
Fund (bid to bid)	6.0	3.5	3.4
Fund (offer to bid)	4.9	2.8	3.0
Target	5.3	3.0	3.4
Comparator	4.7	2.8	2.8

Performance over 5 years (%)



Past performance and any forecasts are not necessarily a guide to the future or likely performance.

The value of investments and income from them can go down as well as up and is not guaranteed. The distributions are not guaranteed. Ordinarily, they will be reviewed annually. In the event of the Fund's income and realised gains being less than indicated distribution amount per unit per annum, distributions will be made from capital. Investors should be aware that the distributions may exceed the income and realised gains of the Fund at times and lead to a reduction of the amount originally

invested, depending on the date of initial investment. Some performance differences between the fund and the benchmark may arise as the benchmark returns are not adjusted for non-dealing days of the fund. Where 'since inception' performance figures are stated, please note that the inception date is the same as the share class launch date under 'Fund Facts'.

Ratings and accreditation



Please refer to the Source and ratings information section for details on the icons shown above.

Fund facts

Fund manager	Neil Sutherland Lisa Hornby
Managed fund since	17.10.2014 ; 17.10.2014
Fund management company	Schroder Investment Management (Europe) S.A.
Domicile	Luxembourg
Fund launch date	15.12.1997
Share class launch date	17.01.2000
Fund base currency	USD
Share class currency	USD
Fund size (Million)	USD 910.20
Number of holdings	300
Target	BBgBarc US Agg Bond TR
Comparator	Morningstar USD Diversified Bond sector
Unit NAV	USD 26.2414
Dealing frequency	Daily
Distribution rate	No Distribution
Distribution frequency	No Distribution

Fees & expenses

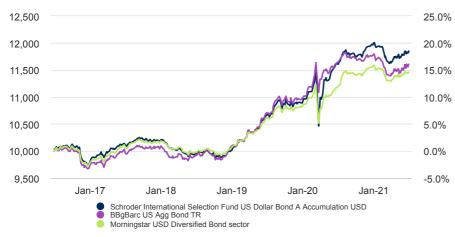
Initial sales charge up to	3.00%
Annual management fee	0.75%
Ongoing charge	0.94%
Redemption fee	0.00%
Purchase details	
Minimum initial subscription	USD 1,000 ; EUR 1,000 or their near equivalent

convertible currency.

Schroders Schroder International Selection Fund US Dollar Bond

A Accumulation USD | Data as at 30.06.2021

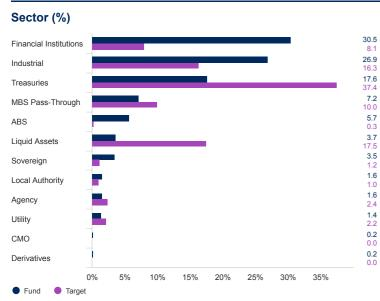
Return of USD 10,000



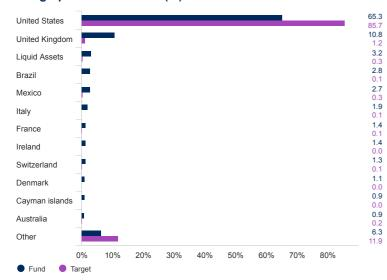
The chart is for illustrative purposes only and does not reflect an actual return on any investment.

Returns are calculated bid to bid (which means performance does not include the effect of any initial charges), net income reinvested, net of fees.

Asset allocation



Geographical Breakdown (%)



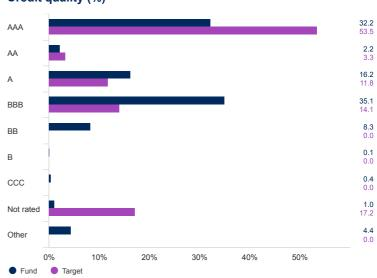


LU0106260564
SCHUBAA LX
5795732
LU0106260564.LUF

Risk statistics & financial ratios

	Fund	Target
Annual volatility (%) (3y)	4.0	3.5
Effective duration (years)	6.0	-
Current yield (%)	2.9	-
Yield to maturity	1.9	-

Source: Morningstar. The above ratios are based on bid to bid price based performance data.



Top 10 holdings (%)

Holding name	%
US TREASURY N/B 1.1250 15/02/2031	5.2
US TREASURY N/B 0.7500 31/03/2026	3.6
US TREASURY N/B 1.8750 15/02/2041	3.2
FR SD8128 2.0000000 01/02/2051	2.9
FN MA4208 2.0000000 01/12/2050	2.8
TREASURY NOTE 1.6250 15/05/2031 SERIES GOVT	2.0
STANDARD CHARTERED PLC 2.6780 29/06/2032 144A	1.7
TREASURY NOTE 1.6250 31/12/2021 SERIES GOVT	1.5
FR SD8147 2.5000 01/05/2051	1.5
SANTANDER UK GROUP HLDGS 1.0890 15/03/2025	1.3

Credit quality (%)

A Accumulation USD | Data as at 30.06.2021

Source: Schroders. Top holdings and asset allocation are at fund level. Derivatives are displayed on the notional basis of the underlying exposure where possible. Due to the different treatment of derivative types, the allocation to Liquid Assets may vary between each chart.

Share class available

	A Accumulation USD	A Distribution USD
Distribution frequency	No Distribution	Quarterly
ISIN	LU0106260564	LU0083284397
Bloomberg	SCHUBAA LX	SCHUBAI LX
SEDOL	5795732	5389737

Contact information

Schroder Investment Management (Europe) S.A. 5, rue Höhenhof Sennigerberg Luxembourg L-1736 Tel: +352 341 342 202 Fax: +352 341 342 342

Schroder Investment Management (Singapore) Ltd 138 Market Street #23-01 CapitaGreen Singapore 048946 Tel: (65) 6534 4288 Fax: (65) 6536 6626

For your security, all telephone calls are recorded Schroders Reg No 199201080H

Benchmark and corporate action information

The fund's performance should be assessed against its target benchmark being to exceed the Bloomberg Barclays US Aggregate Bond (TR) index and compared against the Morningstar USD Diversified Bond Category. The fund's investment universe is expected to overlap to a limited extent with the components of the target benchmark. However, the fund will likely reflect certain features of the target benchmark (namely currency exposure). The comparator benchmark is only included for performance comparison purposes and does not have any bearing on how the investment manager invests the fund's assets. The investment manager invests on a discretionary basis and there are no restrictions on the extent to which the fund's portfolio and performance may deviate from the target benchmark. The investment manager will invest in companies or sectors not included in the target benchmark in order to take advantage of specific investment opportunities. The target benchmark has been selected because it is representative of the type of investments in which the fund is likely to invest and it is, therefore, an appropriate target in relation to the return that the fund aims to provide. The comparator benchmark has been selected because that the benchmark is a suitable comparison for performance purposes given the fund's investment objective and policy.

Source and ratings information

Source of all performance data, unless otherwise stated: Morningstar, bid to bid, net income reinvested, net of fees.

Morningstar Rating: © Morningstar 2021. All Rights Reserved. The information contained herein: (1) is proprietary to Morningstar and/or its content providers; (2) may not be copied or distributed; and (3) is not warranted to be accurate, complete or timely. Neither Morningstar nor its content providers are responsible for any damages or losses arising from any use of this information. Past performance is no guarantee of future results.

A Accumulation USD | Data as at 30.06.2021

Important information

This advertisement or publication has not been reviewed by the Monetary Authority of Singapore.

Schroder International Selection Fund (the "Company"), a Luxembourg-registered open-ended investment company, is the responsible person for the Company's sub-funds (each, a"Fund"and collectively, the"Funds") recognised under Section 287 of the Securities and Futures Act of Singapore, and has appointed Schroder Investment Management (Singapore) Ltd as its Singapore corporate representative in this regard. This document does not constitute an offer to anyone, or a solicitation by anyone, to subscribe for shares in any Fund. Nothing in this document should be construed as advice or a recommendation to buy or sell shares in any Fund. This document is published for information and general circulation only and does not have any regard to the specific investment objectives, financial situation and the particular needs of any specific person who may receive this document. Investors should seek independent advice from a financial advisor before investing in shares of any Fund. Subscriptions in shares of any Fund can only be made on the basis of its latest Product Highlights Sheet and prospectus, copies of which can be obtained from Schroder Investment Management (Singapore) Ltd. or its distributors. Investors need to read the Product Highlights Sheet and the prospectus of each Fund carefully before investing. Investors also should consider each Fund's investment objective, risks, charges and expenses carefully before investing. Investments in any Fund involves risks which are fully described in the Fund's prospectus. Past performance of each Fund or the managers, and any economic and market trends or forecast, are not necessarily indicative of the future or likely performance of the Fund or the manager. The value of shares of each Fund, and the income accruing to the shares, if any, of the Fund, may fall as well as rise and investors may not get back the full amount invested. Investors investing in a Fund denominated in a non-local currency should be aware of exchange rate risks. The views and opinions expressed in this document may change without notice. This document is issued by Schroder Investment Management (Europe) S.A., R.C.S. Luxembourg: B 37.799, 5, rue Höhenhof, L-1736 Senningerberg. Third party data is owned or licensed by the data provider and may not be reproduced or extracted and used for any other purpose without the data provider's consent. Third party data is provided without any warranties of any kind. The data provider and issuer of the document shall have no liability in connection with the third party data. The Prospectus and/or www.schroders.com contains additional disclaimers which apply to the third party data.