**DWS** Xtrackers

This factsheet is as at 28 March 2024 unless otherwise specified.

### Xtrackers MSCI USA ESG Screened UCITS ETF 1C

a sub fund of Xtrackers (IE) Plc

### At a Glance

- Provides diversified exposure to large and mid-cap equities that exhibit higher ESG characteristics, and lower carbon exposure compared to their peers

Fund information							
ISIN	IE00BJZ2DC62						
Share class currency	USD						
Fund Currency	USD						
Fund launch date	06 March 2015 (Launch date of merged sub-fund: 09 May 2011)						
Share class launch date	06 March 2015 (Launch date of merged sub-fund: 09 May 2011)						
Domicile	Ireland						
Portfolio Methodology	Direct Replication						
Sub-Portfolio Manager	DWS Investments UK Ltd						
Investment Manager	DWS Investment GmbH						
Custodian	State Street Custodial Services (Ireland) Limited						
All-in fee1	0.07% p.a.						
Income treatment	Capitalising						
NAV per Share	USD 44.28						
Total Fund Assets	USD 141.16 Million						
Total Shares Outstanding	3.14 Million						

1 Please see add	tional information	/ Glossary.
------------------	--------------------	-------------

Listing and trading information						
Exchange	Bloomberg Ticker	Reuters RIC	Trading Currency			
London Stock Exchange	XRMU LN	XRMU.L	USD			
Xetra	XRSM GY	XRSM.DE	EUR			
London Stock Exchange	XRSS LN	XRSS.L	GBp			
Italian Stock Exchange	XRSM IM	XRSM.MI	EUR			
BX Berne eXchange	XRSM BW	XRSM.BN	CHF			

Cumulative performance figures							
	1 Month	3 Months	6 Months	1 Year	3 Years	Annualised Volatility	
Share Class	2.97%	10.08%	23.90%	30.71%	31.69%	19.08%	
Index	2.97%	10.02%	23.74%	30.44%	-	19.16%	
Tracking Difference	0.01%	0.06%	0.16%	0.27%	-	-	
Tracking Error	0.02%	0.05%	0.06%	0.05%	-	-	

### Calendar year performance figures

	2019	2020	2021	2022	2023	YTD
Share Class	30.90%	16.39%	26.86%	-21.00%	28.92%	10.08%
Index	-	-	-	-21.16%	28.67%	10.02%
Tracking Difference	-	-	-	0.16%	0.25%	0.06%
Tracking Error	-	-	-	0.04%	0.04%	0.05%

### **Reference Index key features**

The MSCI USA Select ESG Screened Index aims to reflect the performance of the following market:

- Large and mid-cap companies from the USA

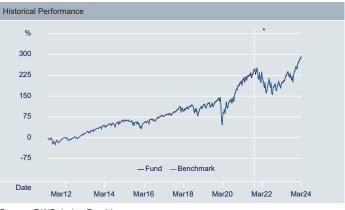
- Securities issued by entities failing to meet the following ESG standards, amongst others, are excluded: are associated with controversial weapons, are assigned an MSCI ESG Rating of 'CCC' or are unrated, derive certain revenues from tobacco, conventional weapons, nuclear weapons, civilian firearms, thermal coal, unconventional and/or arctic oil and gas extraction, and palm oil; and any issuer with an MSCI Controversies Score of 0

- Reduced greenhouse gas intensity relative to the parent index

- Reviewed on a quarterly basis Additional information on the index, selection and weighting methodology is available at www.msci.com

### **Key Risks**

- The value of your investment may go down as well as up and past performance does not predict future returns. Investor capital may be at risk up to a total loss.
- The value of an investment in shares will depend on a number of factors including, but not limited to, market and economic conditions, sector, geographical region and political events.
- The Fund is exposed to market movements in a single country or region which may be adversely affected by political or economic developments, government action or natural events that do not affect a fund investing in broader markets.



Source: DWS, Index Provider

\*Restructuring event(s): 20 October 2021 to date Index: MSCI USA Select ESG Screened Index | Performance shown: ETF NAV (USD) vs index (USD). 06 March 2015 to 20 October 2021 Index: Russell MIDCAP Index | Performance

March 2015 to 20 October 2021 Index: Russell MIDCAP Index | Performance shown: ETF NAV (USD) vs index (USD).
\*Restructuring event(s): On 18 June 2015 db x-trackers Russell MIDCAP UCITS

\*Restructuring event(s): On 18 June 2015 db x-trackers Russell MIDCAP UCITS ETF merged into db x-trackers Russell Midcap UCITS ETF (DR). Fund performance prior to 18 June 2015 relates to db x-trackers Russell MIDCAP UCITS ETF. Tracking Error and Tracking Difference calculations are reset on the merger date. Index performance, Tracking Error and Tracking Difference calculations were reset on 20 October 2021.

### Rolling performance figures

	3/14 - 3/15	3/15 - 3/16	3/16 - 3/17	3/17 - 3/18	3/18 - 3/19	3/19 - 3/20	3/20 - 3/21	3/21 - 3/22	3/22 - 3/23	3/23 - 3/24	Since launch
Share Class	13.12%	-4.64%	16.24%	11.47%	5.79%	-18.82%	72.57%	10.69%	-8.99%	30.71%	11.22%
Index	-	-	-	-	-	-	-	-	-9.16%	30.44%	-
Tracking Difference	-	-	-	-	-	-	-	-	0.17%	0.27%	-
Tracking Error	-	-	-	-	-	-	-	-	0.03%	0.05%	-
Beer and the second second second second bear for a second second											

Past performance does not predict future returns.

# THINK ETF. THINK X.

<sup>-</sup> Direct investment in US equities

# NWS Xtrackers

This factsheet is as at 28 March 2024 unless otherwise specified.

Top 10 ETF constituents						
lssuer		ISIN	Weight			
MICROSOFT-T ORD		US5949181045	7.00%			
APPLE ORD		US0378331005	5.94%			
NVIDIA ORD		US67066G1040	5.26%			
AMAZON.COM INC ORD		US0231351067	3.96%			
META PLATFORMS ORD A	US30303M1027	2.54%				
ALPHABET INC-CLA ORD	US02079K3059	2.11%				
ALPHABET INC-CL C ORD		US02079K1079	1.85%			
LILLY ORD		US5324571083	1.48%			
BROADCOM LIMITED ORD		US11135F1012	1.39%			
JPMORGAN CHASE ORD		US46625H1005	1.37%			
ETF Fundamentals						
ETF PE Ratio (Forward)	22.52					
ETF PE Ratio (Trailing)						
Number of Securities in the Fund	551					

Source: DWS, 28 March 2024

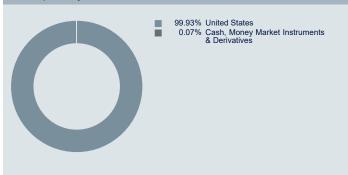
Index information	
Index Name	MSCI USA Select ESG Screened Index
Index Provider	MSCI INC.
Bloomberg Symbol	NU737014
Index Type	Total Return Net
Index Base Currency	USD
Number of Index constituents	548

Quarterly

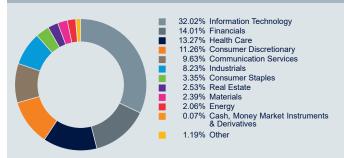
MSCI USA ESG Screened UCITS ETF

Source: DWS Figures may not always add up to 100.00% due to rounding

ETF Composition by Countries



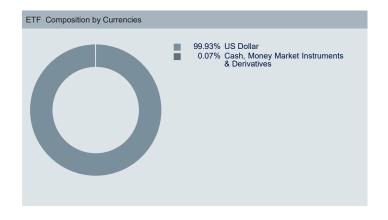
ETF Composition by Sectors



Source: Index Provide

Index Rebalance Frequency

Additional share classes available							
Share Class	ISIN	Currency Hedged	Income	AuM			
2C - EUR Hedged	IE000TSML5I8	EUR	Capitalising	USD 2.01 mn			



### Further information on Xtrackers ETFs

DWS Investment S.A. | Xtrackers ETF Hotline: +44 (0)20 7547 1747 Team 2, Boulevard Konrad Adenauer L-1115 Luxembourg

Telephone: +352 42 101 8190

Website: www.Xtrackers.com E-Mail: Xtrackers@dws.com

### Additional Information

A Glossary of Terms is available at Xtrackers.com.

ETF performance is shown on NAV basis, net of fees and index replication costs. Index performance is calculated on a total return basis. On restructuring event dates, index values are re-based to match the index level of the previous index. Volatility is calculated since launch of the share class.

### Disclaimer

This document is intended as marketing communication does not create any legally binding obligations on the part of DWS Group GmbH & Co. KGaA and/or its affiliates (DWS). This document does not constitute investment advice. Without limitation, this document does not constitute an offer, an invitation to offer or a recommendation to enter into any transaction. Before making an investment decision, investors need to consider, with or without the assistance of an investment adviser, whether the investments and strategies described or provided by DWS are appropriate in light of their particular investment needs, objectives and financial circumstances. Information in this document has been obtained or derived from sources believed to be reliable and current. However, accuracy or completeness of the sources cannot be guaranteed.

appropriate in light of their particular investment needs, objectives and financial circumstances. Information in this document has been obtained or derived from sources believed to be reliable and current. However, accuracy or completeness of the sources cannot be guaranteed. According to the information in the sales prospectus distribution of the products mentioned in this document is subject to restrictions of the relevant jurisdictions. This document and the information contained herein may only be distributed and published in jurisdictions in which such distribution and publication is permissible in accordance with applicable law in those jurisdictions. Direct or indirect distribution of this document is prohibited in the USA as well as to or for the account of US persons and persons residing in the USA. Xtrackers (IE) plc is an undertaking for collective investment in transferable securities (UCITS) in accordance with the applicable laws and regulations and set up as open-ended investment company with variable capital and segregated liability amongst its respective compartments. Investors must buy and must usually sell shares in Xtrackers UCITS ETFs on a secondary market with the assistance of an intermediary (e.g. a stockbroker) and may incur fees for doing so. In addition, investors may pay more than the current net asset value when buying shares and may receive less than the current net asset value when selling them. Before making any investment decision, investors should refer to the Risk Factors in the Prospectus and Key Information Document. Tax treatment of the Xtrackers UCITS ETFs depends on the individual circumstances of each investor. Xtrackers (IE) plc is incorporated in Ireland with registered number 393802 and has its registered office at 78 Sir John Rogerson's Quay, Dublin 2, Ireland. DWS Investment S.A. acts as the management company of Xtrackers (IE) plc. The Investment Company may decide to terminate the arrangements made for the marketing of this full. Complete information

© 2024 DWS International GmbH acting through its branch offices where relevant

### Index Disclaimer

The funds or securities referred to herein are not sponsored, endorsed, or promoted by MSCI, and MSCI bears no liability with respect to any such funds or securities or any index on which such funds or securities are based. The Prospectus of Xtrackers MSCI USA ESG Screened UCITS ETF contains a more detailed description of the limited relationship MSCI has with Xtrackers and any related funds.

## THINK ETF. THINK X.