A Distribution SGD | Data as at 30.06.2021

Fund objectives and investment policy

The fund aims to provide an income distribution of 5% per annum and capital growth over a market cycle by investing in a diversified range of assets and markets worldwide. The fund aims to provide a volatility (a measure of how much the fund's returns may vary over a year) of between 5-7% per annum.

This fund may use financial derivative instruments as a part of the investment process. Derivatives carry a high degree of risk and should only be considered by sophisticated investors.

Past Performance is not a guide to future performance and may not be repeated. The value of investments and the income from them may go down as well as up and investors may not get back the amounts originally invested. Exchange rate changes may cause the value of any overseas investments to rise or fall.

Share class performance (%)

Performance (%)	1 month	3 months	6 months	YTD	1 year	3 years	5 years	Since inception
Fund (bid to bid)	1.5	3.2	5.8	5.8	11.9	14.4	24.1	16.2
Fund (offer to bid)	-3.6	-1.9	0.5	0.5	6.3	8.7	17.9	10.4

Annualized performance (%)	3 years	5 years	Since inception
Fund (bid to bid)	4.6	4.4	2.4
Fund (offer to bid)	2.8	3.3	1.6

Performance over 5 years (%)



Past performance and any forecasts are not necessarily a guide to the future or likely performance.

The value of investments and income from them can go down as well as up and is not guaranteed. The distributions are not guaranteed. Ordinarily, they will be reviewed annually. In the event of the Fund's income and realised gains being less than indicated distribution amount per unit per annum, distributions will be made from capital. Investors should be aware that the distributions may exceed the income and realised gains of the Fund at times and lead to a reduction of the amount originally invested, depending on the date of initial investment. Where 'since inception' performance figures are stated, please note that the inception date is the same as the share class launch date under 'Fund Facts'.

Ratings and accreditation



Please refer to the Source and ratings information section for details on the icons shown above.

Fund facts

Fund manager	Dorian Carrell Remi Olu-Pitan
Managed fund since	01.09.2018 ; 01.09.2018
Fund management company	Schroder Investment Management (Europe) S.A.
Domicile	Luxembourg
Fund launch date	18.04.2012
Share class launch date	25.02.2015
Fund base currency	USD
Share class currency	SGD
Fund size (Million)	USD 2,046.60
Unit NAV	SGD 123.4422
Dealing frequency	Daily
Distribution rate	Fixed
Distribution frequency	Monthly
Fees & expenses	

Initial sales charge up to	5.00%
Annual management fee	1.25%
Ongoing charge Redemption fee	1.55% 0.00%

Purchase details

Minimum initial subscription	EUR 1,000 ; USD 1,000 or their near equivalent in any other freely convertible currency.

Codes

ISIN	LU1188199696
Bloomberg	SCGMAIA LX
SEDOL	BVFB963
Reuters code	LU1188199696.LUF

A Distribution SGD | Data as at 30.06.2021

Return of SGD 10,000



Risk statistics & financial ratios

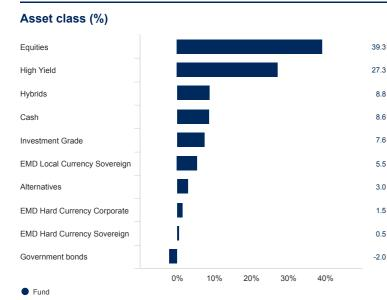
	Fund
Annual volatility (%) (3y)	9.0
Sharpe ratio (3y)	0.4
Fund Yield	4.0

Source: Morningstar. The above ratios are based on bid to bid price based performance data.

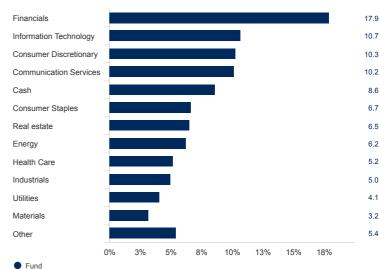
The chart is for illustrative purposes only and does not reflect an actual return on any investment.

Returns are calculated bid to bid (which means performance does not include the effect of any initial charges), net income reinvested, net of fees.

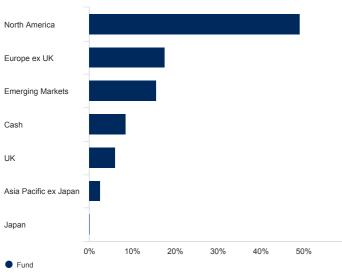
Asset allocation



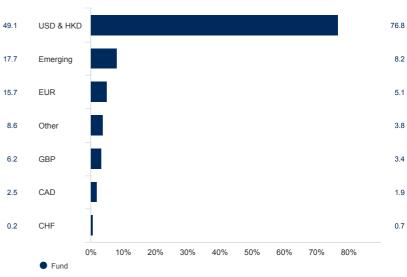
Sector (%)



Region (%)



Currency (%)



A Distribution SGD | Data as at 30.06.2021

Top 10 holdings (%)

Holding name	%
TAIWAN SEMICONDUCTOR MANUFACTURING	1.2
MICROSOFT CORP	0.9
SAMSUNG ELECTRONICS NON VOTING PRE PREF	0.9
BUNGE LTD PERP 4.875 31-DEC-2049	0.9
ALPHABET INC CLASS A A	0.7
FACEBOOK CLASS A INC A	0.7
BANK OF AMERICA CORP PERP 7.25 31-DEC-2049	0.6
AMAZON COM INC	0.6
APPLE INC	0.5
AIA GROUP LTD	0.5

Source: Schroders. Top holdings and asset allocation are at fund level. Derivatives are displayed on the notional basis of the underlying exposure where possible. Due to the different treatment of derivative types, the allocation to Liquid Assets may vary between each chart.

Share class available

	A Distribution SGD	A Accumulation SGD
Distribution frequency	Monthly	No Distribution
ISIN	LU1188199696	LU0960925559
Bloomberg	SCGMAIA LX	SCGASGD LX
SEDOL	BVFB963	BD053M8

Contact information

Schroder Investment Management (Europe) S.A.

5, rue Höhenhof Sennigerberg Luxembourg I -1736

Tel: +352 341 342 202 Fax: +352 341 342 342

Schroder Investment Management (Singapore) Ltd 138 Market Street

#23-01 CapitaGreen Singapore 048946

Tel: (65) 6534 4288 Fax: (65) 6536 6626

For your security, all telephone calls are recorded Schroders Reg No 199201080H

Benchmark and corporate action information

The fund's performance should be assessed against its target benchmark, being to provide income of 5% per year and capital growth and the volatility target of 5%-7% per year.

Source and ratings information

Source of all performance data, unless otherwise stated: Morningstar, bid to bid, net income reinvested, net of fees.

Morningstar Rating: © Morningstar 2021. All Rights Reserved. The information contained herein: (1) is proprietary to Morningstar and/or its content providers; (2) may not be copied or distributed; and (3) is not warranted to be accurate, complete or timely. Neither Morningstar nor its content providers are responsible for any damages or losses arising from any use of this information. Past performance is no guarantee of future results.

A Distribution SGD | Data as at 30.06.2021

Important information

This advertisement or publication has not been reviewed by the Monetary Authority of Singapore. Schroder International Selection Fund (the "Company"), a Luxembourg-registered open-ended investment company, is the responsible person for the Company's sub-funds (each, a"Fund"and collectively, the"Funds") recognised under Section 287 of the Securities and Futures Act of Singapore, and has appointed Schroder Investment Management (Singapore) Ltd as its Singapore corporate representative in this regard. This document does not constitute an offer to anyone, or a solicitation by anyone, to subscribe for shares in any Fund. Nothing in this document should be construed as advice or a recommendation to buy or sell shares in any Fund. This document is published for information and general circulation only and does not have any regard to the specific investment objectives, financial situation and the particular needs of any specific person who may receive this document. Investors should seek independent advice from a financial advisor before investing in shares of any Fund. Subscriptions in shares of any Fund can only be made on the basis of its latest Product Highlights Sheet and prospectus, copies of which can be obtained from Schroder Investment Management (Singapore) Ltd. or its distributors. Investors need to read the Product Highlights Sheet and the prospectus of each Fund carefully before investing. Investors also should consider each Fund's investment objective, risks, charges and expenses carefully before investing. Investments in any Fund involves risks which are fully described in the Fund's prospectus. Past performance of each Fund or the managers, and any economic and market trends or forecast, are not necessarily indicative of the future or likely performance of the Fund or the manager. The value of shares of each Fund, and the income accruing to the shares, if any, of the Fund, may fall as well as rise and investors may not get back the full amount invested. Investors investing in a Fund denominated in a non-local currency should be aware of exchange rate risks. The views and opinions expressed in this document may change without notice. This document is issued by Schroder Investment Management (Europe) S.A., R.C.S. Luxembourg: B 37.799, 5, rue Höhenhof, L-1736 Senningerberg. Third party data is owned or licensed by the data provider and may not be reproduced or extracted and used for any other purpose without the data provider's consent. Third party data is provided without any warranties of any kind. The data provider and issuer of the document shall have no liability in connection with the third party data. The Prospectus and/or www.schroders.com contains additional disclaimers which apply to the third party data.