BLACKROCK GLOBAL FUNDS

BlackRock China Fund A2 AUD Hedged DECEMBER 2020 FACTSHEET



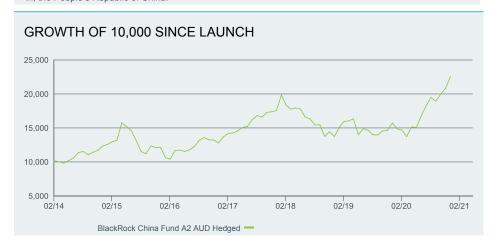
Performance, Top Holdings, Portfolio Breakdowns and Characteristics, and Net Assets as at 31-Dec-2020. All other data as at 17-Jan-2021.

IMPORTANT:

- The Fund's investments in equities could incur significant losses due to higher fluctuation of equity values. The Fund invests in certain emerging markets and may be subject to political, tax, economic, social and foreign exchange risks. Additional risk relates to repatriation of capital from investment in some restricted equity securities. The Fund's investments are concentrated in China. This may result in greater volatility than more broad-based investments.
- The Fund is subject to currency risk, smaller companies' volatility and liquidity risks, securities lending counterparty risk and currency conversion risk including Renminbi denominated Classes.
- The Fund may use derivatives for hedging and for investment purposes. However, usage for investment purposes will not be extensive. The Fund may suffer losses from its derivatives usage..
- The value of the Fund can be volatile and can go down substantially within a short period of time. It is possible that a certain amount of your investment could be lost.
- Investors should not make investment decisions based on this document alone. Investors should refer to the Prospectus and Key Facts Statement for details including risk factors.

INVESTMENT OBJECTIVE

The China Fund seeks to maximise total return. The Fund invests at least 70% of its total assets in the equity securities of companies domiciled in, or exercising the predominant part of their economic activity in, the People's Republic of China.



These figures show as a NAV change of the Fund based on a hypothetical \$10,000 investment in the share class.

CUMULATIVE PERFORMANCE (%)

	3 mths	6 mths	YTD	1 Year	2 Years	3 Years	5 Years	Since Launch
Share Class	19.12	34.71	43.36	43.36	64.12	28.42	85.90	125.50

CALENDAR YEAR PERFORMANCE (%)

	2020	2019	2018	2017	2016
Share Class	43.36	14.48	-21.75	37.08	5.61

Share class performance is calculated on a Net Asset Value (NAV) basis, with income reinvested, net of fees. Performance is calculated in the relevant share class currency, including ongoing charges and taxes and excluding subscription and redemption fees, if applicable. Benchmark performance displayed in denominated currency and for comparative purpose only. Source: BlackRock. Past performance is not a guide to future performance and should not be the sole factor of consideration when selecting a product. Investors may not get back the full amount invested.

KEY FACTS

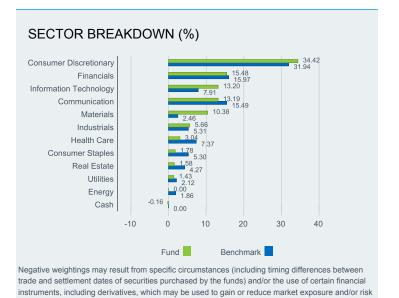
Asset Class Equity **Morningstar Category** Other Equity Inception Date 24-Jun-2008 **Share Class Launch Date** 26-Feb-2014 Fund Base Currency USD **Share Class Currency** AUD Fund Size (mil) 1,172.92 USD MSCI China 10/40 Index Benchmark Domicile Luxemboura **Fund Type UCITS** LU1023057109 **Bloomberg Index Ticker** BGCHA2A **Distribution Frequency** Non-Distributing

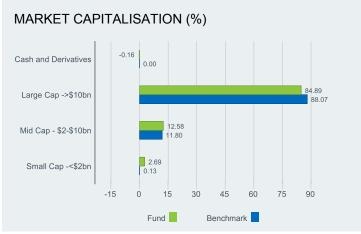
PORTFOLIO MANAGERS

Lucy Liu

TOP HOLDINGS (%)

CHINA LTD TENCENT HOLDINGS LTD	9.19
12.102.11 1.025.1100 2.15	7.57
MEITUAN	7.27
PINDUODUO INC	4.19
NEW ORIENTAL EDUCATION &	
TECHNOLOGY GROUP INC	3.67
CHINA CONSTRUCTION BANK CORP	3.35
CONTEMPORARY AMPEREX	
TECHNOLOGY CO LTD	3.10
ALIBABA GROUP HOLDING LTD	3.06
JD.COM INC	3.01
CHINA MERCHANTS BANK CO LTD	2.94
Total	47.35





貝萊德

PORTFOLIO CHARACTERISTICS

Weighted Average Market Capitalisation (millions) 169,517.37 USD Price to Earnings Ratio 24.31x Price to Book Ratio 3.71x

management. Allocations are subject to change. Due to rounding, the total may not be equal to 100

FEES AND CHARGES

 Max Initial Charge
 5.00%

 Management Fee (incl. Distribution Fee, if any)
 1.50%

 Performance Fee
 0.00%

 For Fee details, please refer to the Fund Prospectus.

+852 3903 2688 Sclientservice.asiapac@blackrock.com www.blackrock.com/hk

and objective in 2017. Prior to this performance of the Fund was achieved under circumstances that no longer apply. Prior to 4 April 2017 the Fund was managed by Andrea Swan and Helen Zhu. Prior to 30 June 2014 the Fund was managed by Andrew Swan and Emily Dong. Prior to 21 June 2013 the Fund was managed by Jing Ning.

Sources: BlackRock and Morningstar. Performance is shown as of the month end in share class currency on a NAV to NAV price basis with income reinvested, net of fees. The above Fund data is for information only and does not constitute an offer or invitation to anyone to invest in any BlackRock Global Funds (BGF) and has not been prepared in connection with any such offer. The Funds mentioned in this document are Funds of BlackRock Global Funds. BGF is an open-ended investment company established in Luxembourg which is available for sale in certain jurisdictions only. BGF is not available for sale in the U.S. or to U.S. persons. Product information concerning BGF should not be published in the U.S. Investment involves risk. Past performance is not necessarily a guide to future performance or returns. The value of investments and the income from them can fluctuate and is not guaranteed. Rates of exchange may cause the value of investments to go up or down. Investors may not get back the amount they invest. Individual stock price/figure does not represent the return of the Fund. The investment returns are denominated in share class dealing currency, which may be a foreign currency. If so, US/HK dollar-based investors are therefore exposed to fluctuations in the US/HK dollar/foreign currency exchange rate. For Hong Kong investors, please refer to the BGF Prospectus for details, including risk factors. Issued by BlackRock Asset Management North Asia Limited. This material and the BlackRock website (www.blackrock.com/hk) have not been reviewed by the Securities and Futures Commission of Hong Kong. BlackRock is a registered trademark of BlackRock, Inc. © 2021 BlackRock, Inc. All Rights Reserved. All othe

Prior to 01 August 2019 the Fund was managed by Lucy Liu and Helen Zhu. Prior to 01 May 2019 the Fund was managed by Helen Zhu. The Fund changed its investment policy

BLACKROCK GLOBAL FUNDS

BlackRock China Fund A2 AUD Hedged DECEMBER 2020 FACTSHEET



SUSTAINABILITY CHARACTERISTICS

Sustainability Characteristics can help investors integrate non-financial, sustainability considerations into their investment process. These metrics enable investors to evaluate funds based on their environmental, social, and governance (ESG) risks and opportunities. This analysis can provide insight into the effective management and long-term financial prospects of a fund.

The metrics below have been provided for transparency and informational purposes only. The existence of an ESG rating is not indicative of how or whether ESG factors will be integrated into a fund. The metrics are based on MSCI ESG Fund Ratings and, unless otherwise stated in fund documentation and included within a fund's investment objective, do not change a fund's investment objective or constrain the fund's investable universe, and there is no indication that an ESG or Impact focused investment strategy or exclusionary screens will be adopted by a fund. For more information regarding a fund's investment strategy, please see the fund's prospectus.

MSCI ESG Fund Rating (AAA-CCC)	ВВ	MSCI ESG Quality Score (0-10)	3.50
MSCI ESG Quality Score - Peer	75.41%	MSCI ESG % Coverage	89.83%
Percentile		MSCI Weighted Average Carbon	176.40
Fund Lipper Global Classification	Equity China	Intensity (Tons CO2E/\$M SALES)	
Funds in Peer Group	484		

All data is from MSCI ESG Fund Ratings as of **07-Jan-2021**, based on holdings as of **31-Jul-2020**. As such, the fund's sustainable characteristics may differ from MSCI ESG Fund Ratings from time to time.

To be included in MSCI ESG Fund Ratings, 65% of the fund's gross weight must come from securities covered by MSCI ESG Research (certain cash positions and other asset types deemed not relevant for ESG analysis by MSCI are removed prior to calculating a fund's gross weight; the absolute values of short positions are included but treated as uncovered), the fund's holdings date must be less than one year old, and the fund must have at least ten securities. For newly launched funds, sustainability characteristics are typically available 6 months after launch.

ESG GLOSSARY:

MSCI ESG Fund Rating (AAA-CCC): The MSCI ESG Rating is calculated as a direct mapping of ESG Quality Scores to letter rating categories (e.g. AAA = 8.6-10). The ESG Ratings range from leader (AAA, AA), average (A, BBB, BB) to laggard (B, CCC).

MSCI ESG Quality Score - Peer Percentile: The fund's ESG Percentile compared to its Lipper peer group.

Fund Lipper Global Classification: The fund peer group as defined by the Lipper Global Classification.

Funds in Peer Group: The number of funds from the relevant Lipper Global Classification peer group that are also in ESG coverage.

MSCI ESG Quality Score (0-10): The MSCI ESG Quality Score (0 - 10) for funds is calculated using the weighted average of the ESG scores of fund holdings. The Score also considers ESG Rating trend of holdings and the fund exposure to holdings in the laggard category. MSCI rates underlying holdings according to their exposure to industry specific ESG risks and their ability to manage those risks relative to peers.

MSCI ESG % Coverage: Percentage of a fund's holdings that have MSCI ESG ratings data.

MSCI Weighted Average Carbon Intensity (Tons CO2E/\$M SALES): Measures a fund's exposure to carbon intensive companies. This figure represents the estimated greenhouse gas emissions per \$1 million in sales across the fund's holdings. This allows for comparisons between funds of different sizes.

Certain information contained herein (the "Information") has been provided by MSCI ESG Research LLC, a RIA under the Investment Advisers Act of 1940, and may include data from its affiliates (including MSCI Inc. and its subsidiaries ("MSCI")), or third party suppliers (each an "Information Provider"), and it may not be reproduced or redisseminated in whole or in part without prior written permission. The Information has not been submitted to, nor received approval from, the US SEC or any other regulatory body. The Information may not be used to create any derivative works, or in connection with, nor does it constitute, an offer to buy or sell, or a promotion or recommendation of, any security, financial instrument or product or trading strategy, nor should it be taken as an indication or guarantee of any future performance, analysis, forecast or prediction. Some funds may be based on or linked to MSCI indexes, and MSCI may be compensated based on the fund's assets under management or other measures. MSCI has established an information barrier between equity index research and certain Information. None of the Information in and of itself can be used to determine which securities to buy or sell or when to buy or sell them. The Information is provided "as is" and the user of the Information assumes the entire risk of any use it may make or permit to be made of the Information. Neither MSCI ESG Research nor any Information Party makes any representations or express or implied warranties (which are expressly disclaimed), nor shall they incur liability for any errors or omissions in the Information, or for any damages related thereto. The foregoing shall not exclude or limit any liability that may not by applicable law be excluded or limited.

