WS **Xtrackers**

This factsheet is as at 28 March 2024 unless otherwise specified.

Xtrackers S&P Europe ex UK UCITS ETF 1D

- a sub fund of Xtrackers (IE) Plc
- At a Glance

Fund information

Fund Currency

Domicile

Custodian

All-in fee1

Fund launch date

Portfolio Methodology

Sub-Portfolio Manager

Investment Manager

Income treatment

Total Fund Assets

Total Shares Outstanding

NAV per Share

Reporting Fund

Share class currency

ISIN

- Direct investment in European equities ex UK
- Provides diversified exposure to the European stock market, ex UK

Reference Index key features

The S&P Europe Ex-U.K. LargeMidCap (EUR) Index aims to reflect the performance of the following market:

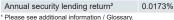
- Large and mid-cap constituents of the European markets, excluding the UK
- Covers approximately 85% of free-float market capitalisation
- Weighted by free-float adjusted market capitalisation

- Reviewed on a annual basis with a potential stock adding in March, June, September and December

Additional information on the index, selection and weighting methodology is available at www.us.spindices.com

Key Risks

- -The value of your investment may go down as well as up and past performance does not predict future returns. Investor capital may be at risk up to a total loss.
- The value of an investment in shares will depend on a number of factors including, but not limited to, market and economic conditions, sector, geographical region and political events.
- The Fund is exposed to market movements in a single country or region which may be adversely affected by political or economic developments, government action or natural events that do not affect a fund investing in broader markets.



Please see additional information / Glossary. ² Based on annual revenue from securities lending divided by average fund AuM over the past year or since the fund started securities lending (if less than one year ago)

EUR 478.75 Million

IE00BGV5VM45

14 January 2019

Direct Replication

DWS Investments UK Ltd

DWS Investment GmbH

State Street Custodial Services (Ireland) Limited

EUR

EUR

Ireland

0.09% p.a.

Distribution

EUR 72.02

6.65 Million

Yes

Listing and trading information					
Exchange	Bloomberg Ticker	Reuters RIC	Trading Currency		
London Stock Exchange	XUEK LN	XUEK.L	GBp		
Xetra	XUEK GY	XUEK.DE	EUR		
BX Berne eXchange	XUEK BW	XUEK.BN	EUR		

Cumulative performance figures						
	1 Month	3 Months	6 Months	1 Year	3 Years	Annualised Volatility
Share Class	3.72%	8.77%	17.50%	17.04%	30.27%	17.41%
Index	3.67%	8.68%	17.37%	16.52%	28.79%	17.13%
Tracking Difference	0.05%	0.09%	0.13%	0.52%	1.48%	-
Tracking Error	0.07%	0.06%	0.05%	0.08%	0.07%	-

Calendar	vear	performance	figures

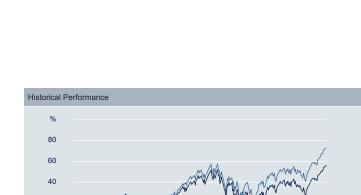
	2020	2021	2022	2023	YTD
Share Class	2.36%	25.28%	-12.94%	18.42%	8.77%
Index	2.02%	24.91%	-13.28%	17.92%	8.68%
Tracking Difference	0.33%	0.37%	0.34%	0.50%	0.09%
Tracking Error	0.09%	0.06%	0.08%	0.08%	0.06%

% 80 60 MANNY 40 20 0 -20 Fund -Benchmark Date Mar19 Mar20 Mar22 Mar23 Mar24 Mar21

Source: DWS. Index Provider

Rolling performance tigures						
	3/19 - 3/20	3/20 - 3/21	3/21 - 3/22	3/22 - 3/23	3/23 - 3/24	Since launch
Share Class	-10.48%	39.52%	6.75%	4.27%	17.04%	11.74%
Index	-10.83%	39.05%	6.43%	3.86%	16.52%	11.33%
Tracking Difference	0.35%	0.47%	0.32%	0.41%	0.52%	0.66%
Tracking Error	0.07%	0.09%	0.06%	0.08%	0.08%	0.08%

Past performance does not predict future returns.



THINK ETF. THINK X.

NWS Xtrackers

This factsheet is as at 28 March 2024 unless otherwise specified.

Top 10 ETF constituents					
Issuer		ISIN	Weight		
NOVO-NORDISK ORD		DK0062498333	4.83%		
ASML HOLDING ORD		NL0010273215	4.52%		
NESTLE SA ORD	NESTLE SA ORD				
LVMH MOET HENNESSY LOUIS VUITT		FR0000121014	2.75%		
NOVARTIS ORD		CH0012005267	2.36%		
SAP SE ORD		DE0007164600	2.33%		
ROCHE ORD		CH0012032048	2.10%		
TOTALENERGIES SE ORD		FR0000120271	1.80%		
SIEMENS ORD		DE0007236101	1.69%		
SCHNEIDER ELECTRIC SE		FR0000121972	1.43%		
ETF Fundamentals					
ETF PE Ratio (Forward)	13.28				
ETF PE Ratio (Trailing)	14.83				
Number of Securities in the Fund	349				

Index

FUR

Quarterly

SPEXUKEN

Total Return Net

Source: DWS

Index information

Index Name

Index Type Index Base Currency

Index Provider

Bloomberg Symbol

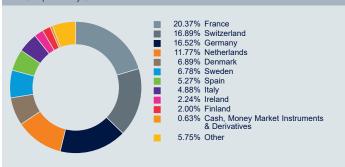
Source: Index Provider

Index Rebalance Frequency

S&P Europe ex UK UCITS ETF

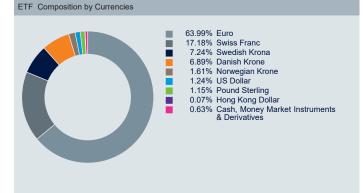
Source: DWS Figures may not always add up to 100.00% due to rounding

ETF Composition by Countries



ETF Composition by Sectors





Further information on Xtrackers

DWS Investments UK Limited 21 Moorfields London EC2Y 9DB United Kingdom

Hotline: +44 (0)20 7547 1747 Website: www.Xtrackers.com E-Mail: Xtrackers@dws.com

S&P Europe Ex-U.K. LargeMidCap (EUR)

S&P Dow Jones Indices LLC

Additional Information

A Glossary of Terms is available at Xtrackers.com.

ETF performance is shown on NAV basis, net of fees and index replication costs. ETF performance includes reinvested dividends. Index performance is calculated on a total return basis. Volatility is calculated since launch of the share class.

Disclaime

This document is intended for information purposes only and does not create any legally binding obligations on the part of DWS Group GmbH & Co. KGaA and/or its affiliates (DWS)

This document has been prepared without consideration of the investment needs, objectives or financial circumstances of an investment decision, investors need to consider a normal of the presence of an investment decision, investors need to consider a normal of the investment decision, investors need to consider a normal of the investment decision, investors need to consider a normal of the investment decision, investors need to consider a normal of the investment decision, investors need to consider a normal of the investment decision, investors need to consider a normal of the investment decision, investors need to consider a normal of the investment decision, investors need to consider a normal of the investment decision of the investment decision of the investment decision of the investment decision. Before making an investment decision, investors need to consider without the assistance of an investment adviser, whether the investments and strategies described or provided by DWS are appropriate in light of their particular investment needs, objectives and financial circumstances. Information in this document has been obtained or derived from sources believed to be reliable and current. However, accuracy or completeness of the sources cannot be guaranteed.

Information in this document has been obtained or derived from sources believed to be reliable and current. However, accuracy or completeness of the sources cannot be guaranteed. This document has been obtained or derived from sources believed to be reliable and current. However, accuracy or completeness of the sources cannot be guaranteed. This document is not directed to, or intended for distribution to or use by, any person or entity who is a citizen or resident of or located in any locality, state, country or other jurisdiction, including the United States, where such distribution, publication, availability or use by, any person or entity who is a citizen or resident of or located in any locality, state, country or other jurisdiction. Fersons into whose possession this document may come are required to inform themselves of, and to observe, such restrictions. Xtrackers (IE) plc is an undertaking for collective investment in transferable securities (UCITS) in accordance with the applicable laws and regulations and set up as open-ended investment company with variable capital and segregated liability amongst its respective compartments. Investors must buy and must usually sell shares in Xtrackers UCITS ETFs on a secondary market with the assistance of an intermediary (e.g. a stockbroker) and may incur fees for doing so. In addition, investors may pay more than the current net asset value when buying shares and may receive less than the current net asset value when selling them. Before making any investment decision, investors should refer to the Risk Factors in the Prospectus and Key Investor Information Document. Tax treatment of the Xtrackers (UCITS ETFs depends on the individual circumstances of each investor. Xtrackers (IE) plc is incorporated in Ireland with registered number 393802 and has its registered office at 78 Sir John Rogerson's Quay, Dublin 2, Ireland. DWS Investment S.A. acts as the management company of Xtrackers (IE) plc. The Investment Company may decide to terminate the arrangements made fo

© DWS Investments UK Limited, 2024. Authorised and regulated by the Financial Conduct Authority

Index Disclaimer

The Index is a product of S&P Dow Jones Indices LLC or its affiliates ("S&P DJI"). Standard & Poor's®, S&P® and Dow Jones® are registered trademarks of S&P DJI and have been licensed for use by the Fund. The Fund is not sponsored, endorsed, sold or promoted by S&P DJI. S&P DJI does not make any representation regarding the advisability of investing in the Fund nor do they have any liability for errors, omissions or interruptions in the Index.

THINK ETF. THINK X.