

This factsheet is as at 28 March 2024 unless otherwise specified.

Xtrackers Harvest CSI300 UCITS ETF 1D

a sub fund of Xtrackers

At a Glance

- Direct investment in Chinese equities
- Provides diversified exposure to 300 largest and most liquid A-Share stocks

Fund information	
ISIN	LU0875160326
Share class currency	USD
Fund Currency	USD
Fund launch date	08 January 2014
Domicile	Luxembourg
Portfolio Methodology	Direct Replication
Sub-Portfolio Manager	Harvest Global Investments Ltd
Investment Manager	Harvest Global Investments Ltd
Custodian	State Street Bank International GmbH, Luxembourg Branch
All-in fee ¹	0.65% p.a.
Income treatment	Distribution
NAV per Share	USD 9.37
Total Fund Assets	USD 324.23 Million
Total Shares Outstanding	34.59 Million

¹ Please see additional information / glossary.

Reference Index key features

The CSI 300 Total Return Net Index aims to reflect the performance of the following market:

- Chinese blue chip companies listed in CNY on the Shenzhen and Shanghai Stock Exchanges
- 300 largest and most liquid companies A Share stocks
- Weighted by free-float adjusted market capitalisation
- Semi annual index review

Additional information on the index, selection and weighting methodology is available at www.csindex.cn/en

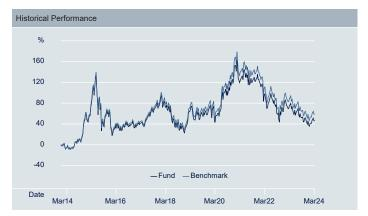
Key Risks

- —The value of your investment may go down as well as up and past performance does not predict future returns. Investor capital may be at risk up to a total loss.
- —The Fund is exposed to less economically developed economies (known as emerging markets) which involve greater risks than well developed economies. Political unrest and economic downturn may be more likely and will affect the value of your investment.
- —The value of an investment in shares will depend on a number of factors including, but not limited to, market and economic conditions, sector, geographical region and political events.
- —The Fund is exposed to market movements in a single country or region which may be adversely affected by political or economic developments, government action or natural events that do not affect a fund investing in broader markets.

Listing and trading information								
Exchange	Bloomberg Ticker	Reuters RIC	Trading Currency					
Xetra	RQFI GY	RQFI.DE	EUR					
SIX Swiss Exchange	RQFI SW	RQFI.S	CHF					
London Stock Exchange	RQFI LN	RQFI.L	GBp					
London Stock Exchange	ASHR LN	ASHR.L	USD					
Italian Stock Exchange	RQFI IM	RQFI.MI	EUR					

Cumulative performance figures										
	1 Month	3 Months	6 Months	1 Year	3 Years	Annualised Volatility				
Share Class	-0.30%	0.54%	-3.85%	-16.33%	-34.42%	24.69%				
Index	-0.33%	0.68%	-3.38%	-15.60%	-32.88%	23.22%				
Tracking Difference	0.03%	-0.15%	-0.47%	-0.73%	-1.54%	-				
Tracking Error	0.48%	1.00%	0.98%	1.34%	2.08%	-				

Calendar year performance figures									
	2019	2020	2021	2022	2023	YTD			
Share Class	35.11%	37.06%	-1.75%	-27.13%	-12.20%	0.54%			
Index	36.51%	38.26%	-1.23%	-26.69%	-11.12%	0.68%			
Tracking Difference	-1.40%	-1.20%	-0.51%	-0.44%	-1.08%	-0.15%			
Tracking Error	0.86%	0.92%	0.87%	3.05%	1.69%	1.00%			



Source: DWS, Index Provider

Rolling performance figures											
	3/14 - 3/15	3/15 - 3/16	3/16 - 3/17	3/17 - 3/18	3/18 - 3/19	3/19 - 3/20	3/20 - 3/21	3/21 - 3/22	3/22 - 3/23	3/23 - 3/24	Since launch
Share Class	90.86%	-22.94%	2.79%	24.22%	-5.65%	-8.73%	49.52%	-12.56%	-10.36%	-16.33%	3.83%
Index	94.00%	-22.77%	2.83%	25.72%	-5.14%	-7.93%	50.88%	-12.12%	-9.51%	-15.60%	4.68%
Tracking Difference	-3.14%	-0.17%	-0.05%	-1.50%	-0.51%	-0.80%	-1.36%	-0.44%	-0.86%	-0.73%	-1.25%
Tracking Error	1.71%	4.37%	1.00%	1.30%	1.45%	0.73%	0.95%	1.13%	3.16%	1.34%	2.01%

Past performance does not predict future returns.

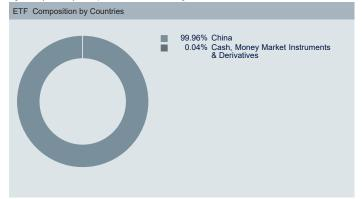


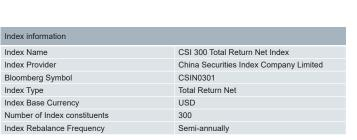
This factsheet is as at 28 March 2024 unless otherwise specified.

Top 10 ETF constituents							
Issuer	ISIN	Weight					
MOUTAI ORD A	CNE0000018R8	6.01%					
CONTEMPORARY AMPEREX TECHNOLOGY LT	CNE100003662	2.78%					
PING AN INSURANCE (GROUP) OF CHINA	CNE000001R84	2.46%					
CHINA MERCHANTS BANK LTD A	CNE000001B33	2.25%					
MIDEA GROUP CO LTD	CNE100001QQ5	1.81%					
WULIANGYE YIBIN LTD A	CNE000000VQ8	1.67%					
ZIJIN MINING ORD A	CNE100000B24	1.53%					
CHINA YANGTZE POWER LTD A	CNE000001G87	1.42%					
INDUSTRIAL BANK LTD A	CNE000001QZ7	1.34%					
JIANGSU HENGRUI MEDICINE LTD A	CNE0000014W7	1.19%					

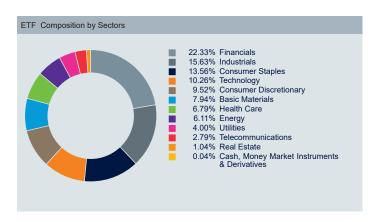
Harvest CSI300 UCITS ETF

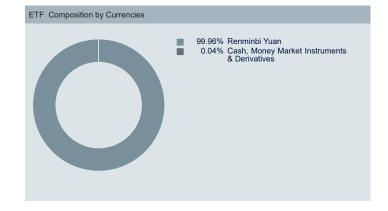
Source: DWS Figures may not always add up to 100.00% due to rounding











Further information on Xtrackers

DWS CH AG **Xtrackers** Prime Tower - Hardstrasse 201 CH-8021 Zürich

Hotline: +41 (44) 227 3747 Webseite: www.etf.dws.com/en-ch/ E-Mail: Xtrackers.Switzerland@dws.com

Additional Information

A Glossary of Terms is available at Xtrackers.com.

ETF performance is shown on NAV basis, net of fees and index replication costs. ETF performance includes reinvested dividends. Index performance is calculated on a total return basis. Volatility is calculated since launch of the share class.

Disclaimer

The information included in this document is intended to be advertising of the aforementioned financial services / financial products, according to Art. 68 of the Financial Services Act (FinSA). This document has been prepared without consideration of the investment needs, objectives or financial circumstances of any investor. Before making an investment decision, investors need to consider, with or without the assistance of an investment adviser, whether the investments and strategies described or provided by DWS. Investor should seek advice from their own tax experts and lawyers, when considering investments and strategies suggested by DWS. Investments with DWS are not guaranteed, unless specified. Unless notified to the contrary in a particular case, investment instruments are not insured by the Federal Deposit Insurance Corporation ("FDIC") or any other governmental entity, and are not guaranteed, unless specified. Unless notified to the contrary in a particular case, investment instruments are not insured by the Federal Deposit Insurance Corporation ("FDIC") or any other governmental entity, and are not guaranteed, unless specified. Unless notified to the contrary in a particular case, investments are subject to various risks, including market fluctuations, regulatory change, counterparty risk, possible delays in repayment and loss of income and principal invested. The value of investments can fall as well as rise and you may not recover the amount originally invested at any point in time. Furthermore, substantial fluctuations of the value of the investment are possible even over short periods of time. This document is not directed to, or intended for or regulation or which would subject DWS to any registration or licensing requirement within such jurisdiction, including the United States, where such distribution, publication, availability or use would be contrary to law or regulation or which would subject DWS to any registration or licensing requirement within such jurisdiction nor united to

CH-12/0 Geneva. Any investment decision in relation to a fund should be based solely on the latest version of the prospectus, the audited annual and, if more recent, un-audited semi-annual reports and the Key Information Document (KID or Basisinformationsblatt ("BIB")), all of which are available in English upon request to DWS Investment S.A., 2, Boulevard Konrad Adenauer, L-1115 Luxembourg or on www.Xtrackers.com. Investors can also request these documents from the registered office of the Swiss Representative at DWS CH AG, Hardstrasses 201, CH-8005 24/etf.dws.com/en-ch/ in English and https://eft.dws.com/en-ch/ in English and https://eft.dws.com/en-c

All rights in the CSI 300 Total Return Net Index ("Index") vest in China Securities Index Company ("CSI"). CSI does not make any warranties, express or implied, regarding the accuracy or completeness of any data related to the Index. CSI is not liable to any person for any error of the Index (whether due to negligence or otherwise), nor shall it be under any obligation to advise any person of any error therein. The Fund based on the Index is in no way sponsored, endorsed, sold or promoted by CSI and CSI shall not have any liability with respect thereto.