

SPP Generation 50-tal is an actively managed multi asset fund which invests in Swedish as well as global equity and interest-bearing securities. The fund is a generation fund and is aimed at those of you who plan to retire during the period 2015-2024. The fund gradually reduces the risk over time and will until 2030 re-allocate from exposure against the stock market to the fixed income market. From the year 2030 onwards the fixed income allocation in the fund will normally be 80 per cent. The equity part of the fund is managed close to the benchmark and the fixed income part is actively managed. Through analysis and selection, the manager takes active investment decisions and allocates the fund's exposure between different asset classes and regions. The fund follows our standard for sustainable investments, which means, among other things, that we refrain from investing in companies that are in breach of international standards and conventions. These include human rights, labour law and international law, corruption and financial crime, serious climate and environmental damage, and controversial weapons (land mines, cluster bombs and nuclear weapons). We also exclude companies where more than 5 per cent of net sales come from the production and/or distribution of fossil fuels, tobacco, weapons, alcohol, gambling, pornography, cannabis, or companies with large fossil reserves.

SPP Generation 50-tal - Monthly Returns

	Year	Year, benchmark	Jan	Feb	Mar	Apr	May	Jun	Jul	Aug	Sep	Oct	Nov	Dec
2024	6.97	6.12	0.41	0.72	2.32	-0.18	0.71	1.21	1.49	0.11	-	-	-	-
2023	9.34	8.45	3.41	-1.63	1.24	0.62	0.81	0.79	0.40	-0.03	-1.06	-0.01	2.20	2.34
2022	-7.06	-6.81	-1.30	-1.40	-1.14	-1.84	-0.32	-2.64	2.91	-1.55	-2.40	2.59	2.36	-2.35
2021	8.68	7.83	0.63	0.80	2.53	0.40	-0.01	1.16	0.89	0.53	-1.34	0.55	1.01	1.25
2020	2.54	1.89	0.70	-2.26	-4.31	3.10	0.55	1.10	0.08	1.63	0.62	-1.25	3.00	-0.20

Investment Performance

Time Period: 2019-08-30 to 2024-08-31



Fund Country Breakdown



Facts

Olav Chen	STD 3 yr, fund	5.57
16,927 MSEK	STD 3 yr, benchmark	5.25
3	Tracking Error 3 yr	0.82
476.69 SEK	Information Ratio 3 yr	0.57
3	Sharpe Ratio 3 yr	0.6
0.40	Beta 3 yr	1.1
0.41	R^2 3 yr	98.1
15 months	ISIN	SE0001095852
1077		
	16,927 MSEK 3 476.69 SEK 3 0.40 0.41 15 months	0.40 Beta 3 yr 0.41 R^2 3 yr 15 months ISIN

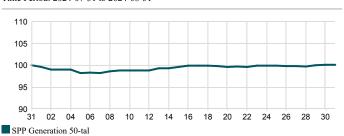
Excess Performance

Time Period: 2019-08-30 to 2024-08-31



Last Month

Time Period: 2024-07-31 to 2024-08-31



Trailing Returns

As Of Date: 2024-08-31

Accumulated since	Fund	Benchmark	Relative	
1 m	0.11	0.09	0.03	
YTD	6.97	6.12	0.85	
1 yr	10.69	9.69	1.00	
3 yr	10.28	8.81	1.48	
5 yr	23.05	19.82	3.23	
Annualized				
3 yr	3.31	2.85	0.46	
5 yr	4.23	3.68	0.55	

Top Ten Positions

	Weight %
SGB 1 11/12/2026 #1059	14.7
SGB 0.750 05/12/2028 #1060	6.5
KOMINS 1 05/12/25 #2505	1.8
SEB 0.5 12/16/2026 #581	1.7
Atlas Copco AB	1.4
SGB 0.75 11/12/2029 #1061	1.3
Kommuninvest 1.5% 2025/05/12	1.2
Stadshypotek AB 4% 2029/05/02 - 1595	1.2
Stadshypotek AB 2% 2028/09/01 - 1594	1.2
Oresundsbro Konsortiet .2500% 2025/10/15	1.2
Sum	32.2



Total Assets

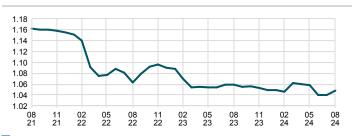
Time Period: 2019-09-30 to 2024-08-31



Rolling Beta

Time Period: 2021-08-31 to 2024-08-31

Rolling Window: 2 Years 1 Month shift



SPP Generation 50-tal

Drawdown

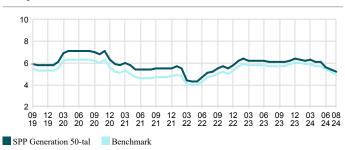
Time Period: 2019-09-30 to 2024-08-31



Standard Deviation

Time Period: 2019-09-30 to 2024-08-31

Rolling Window: 2 Years 1 Month shift



Tracking Error

Time Period: 2019-09-30 to 2024-08-31

Rolling Window: 2 Years 1 Month shift



SPP Generation 50-tal

Monthly Return Distribution

Time Period: 2019-09-30 to 2024-08-31

