ASI European High Yield Bond Fund

(From 7 August 2019 the fund name was amended from Aberdeen European High Yield Bond Fund to ASI European High Yield Bond Fund)

Class I Accumulation GBP

29 February 2020

Objective

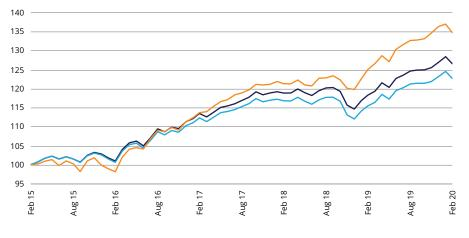
To generate income and some growth over the long term (5 years or more) by investing in Sterling and Euro denominated sub-investment grade (high yield) corporate bonds.

Performance Target: To achieve the return of the ICE BofAML European Currency High Yield Constrained Index (Hedged to GBP) plus 1.25% per annum (before charges). The Performance Target is the level of performance that the management team hopes to achieve for the fund. There is however no certainty or promise that they will achieve the Performance Target. The ACD believes this is an appropriate target for the fund based on the investment policy of the fund and the constituents of the index.

Portfolio securities

- The fund will invest at least 70% in Sterling and Euro denominated sub-investment grade corporate bonds.
- The fund may also invest in bonds issued anywhere in the world by governments and corporations, such as sub-sovereigns, investment grade, inflation-linked, convertible, asset backed and mortgage-backed bonds.
- The fund may also invest in other funds (including those managed by Aberdeen Standard Investments), money-market instruments, and cash.

Performance



 Fund (Gross) Fund (Net) Performance Target

Cumulative and annualised performance

	1 month	6 months	Year to date	1 year	3 years (p.a.)	5 years (p.a.)
Fund (Gross) (%)	-1.45	1.54	-0.28	7.00	3.71	n/a
Fund (Net) (%)	-1.50	1.18	-0.40	6.25	2.99	4.17
Performance target (%)	-1.65	1.55	-1.18	7.77	5.83	6.15

Discrete annual returns - year to 29/2

	2020	2019	2018	2017	2016
Fund (Gross) (%)	7.00	-0.45	4.74	12.41	n/a
Fund (Net) (%)	6.25	-1.15	4.01	11.64	0.61
Performance target (%)	7.77	3.09	6.70	15.87	-1.88

Performance Data: Share Class I Acc. Source: Lipper & Bank of America Merrill Lynch. Basis: Total Return, NAV to NAV, UK Net/ Gross Income Reinvested. "Fund (Net)" refers to the actual unit price performance of the shareclass shown; "Fund(Gross)" adds back charges such as the annual management charge to present performance on the same basis as the performance target / performance comparator / portfolio constraining benchmark. These figures do not include the initial charge; if this is paid it will reduce performance from that shown.

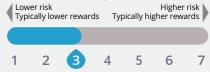
Past performance is not a guide to future returns and future returns are not guaranteed.



Key facts

Fund manager(s)	Euro HY and Global Leverage Loans Team
Fund launch date	9 March 2011
Shareclass launch date	1 October 2012
Fund size	£59.8m
Number of holdings	138
Performance target	ICE BofAML European Currency High Yield Constrained Index (Hedged to GBP)+ 1.25%
Performance comparator/ Portfolio constraining benchmark	ICE BofAML European Currency High Yield Constrained Index (Hedged to GBP)
Yield to maturity ²	4.62%
Entry charge (up to) ³	0.00%
Annual management charge	0.70%
Ongoing charge figure ¹	0.81%
Minimum initial investment	£1,000,000
Fund type	OEIC
Valuation point	12:00 (UK time)
Base currency	GBP
Sedol	B5VSSV4
ISIN	GB00B5VSSV49
Bloomberg	ABEHYII LN
Domicile	United Kingdom

Risk and reward profile



This indicator reflects the volatility of the fund's share price over the last five years. See Key Investor Information Document (KIID) for details.

Key risks

- (a) The value of investments and the income from them can fall and investors may get back less than the amount invested.
- (b) The fund invests in mortgage- and assetbacked securities which are subject to prepayment, extension, liquidity and default risk.
- (c) Convertible securities are investments that can be changed into another form upon certain triggers. As such, they can exhibit credit, equity and fixed interest risk.
- (d) The fund invests in securities which are subject to the risk that the issuer may default on interest or capital payments.

Management process

- The management team use their discretion (active management) to identify bonds and derivatives after analysing company's prospects and creditworthiness alongside global economic and market conditions.
- In seeking to achieve the performance target, the ICE BofAML European Currency High Yield Constrained Index (Hedged to GBP) is used as a reference point for portfolio construction and as a basis for setting risk constraints. The expected variation (tracking error) between the returns of the fund and the index is not ordinarily expected to exceed 4.50%. Due to the active nature of the management process, the fund's performance profile may deviate significantly from that of the ICE BofAML European Currency High Yield Constrained Index (Hedged to GBP).
- Please Note: The fund's ability to buy and sell bonds and the associated costs can be affected during periods of market stress which could include periods where interest rates move sharply.

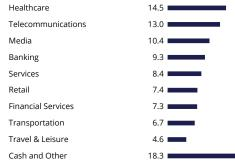
Top ten issues (%)

Sector (%)

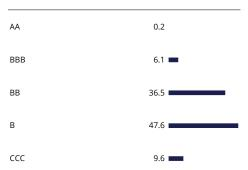
Ziggo Bond Co 3.375% 28/02/30	2.2
PGH Cap 6.625% 18/12/25 GBP	2.1
Nassa Topco 2.875% 06/04/24 Regs EUR	2.1
Cybg 8% Var Perp GBP	2.0
Nidda Healthcare 3.5% 30/09/24	2.0
Arqiva Broadc Finance Pl 6.75% 30/09/23	1.8
Avantor 4.75% 01/10/24	1.8
Telecom Italia Fin 7.75% 24/01/33 EMTN EUR	1.7
Matterhorn Telecom 3.125% 15/09/26	1.7
RAC 5% 06/11/22 REGS GBP	1.7
Assets in top ten issues	18.9

Country (%)

United Kingdom	28.1
United States	14.4
Netherlands	12.2
Germany	8.7
Luxembourg	8.5
France	6.3
Italy	5.0
Spain	3.5
Sweden	3.5
Cash and Other	9.8



Credit rating (%)



(e) The use of derivatives carries the risk of reduced liquidity, substantial loss and increased volatility in adverse market conditions, such as a failure amongst market participants. The use of derivatives may result in the fund being leveraged (where market exposure and thus the potential for loss by the fund exceeds the amount it has invested) and in these market conditions the effect of leverage will be to magnify losses.

- (f) The fund invests in high yielding bonds which carry a greater risk of default than those with lower yields.
- (g) The fund price can go up or down daily for a variety of reasons including changes in interest rates, inflation expectations or the perceived credit quality of individual countries or securities.

Risk stats

Modified Duration	4.49
Tracking Error [^]	1.29
Course (Abordoop Ctopdord Investments	A Three weer

Source : Aberdeen Standard Investments. ^ Three year annualised.

Derivative usage

- The fund will routinely use derivatives to reduce risk or reduce cost and/ or generate extra income or growth consistent with the risk profile of the fund (often referred to as Efficient Portfolio Management).
- Derivatives include instruments used to manage expected changes in interest rates, inflation, currencies or creditworthiness of corporations or governments.

Source : Aberdeen Standard Investments 29/02/2020

Figures may not always sum to 100 due to rounding.

To help you understand this fund and for a full explanation of risks and the overall risk profile of this fund and the shareclasses within it, please refer to the Key Investor Information Documents and Prospectus which are available on our website www.aberdeenstandard.com The Prospectus also contains a glossary of key terms used in this document.

¹The Ongoing Charge Figure (OCF), is the overall cost shown as a percentage of the value of the assets of the fund. It is made up of the Annual Management Charge (AMC) of 0.70% and other charges. It does not include any initial charges or the cost of buying and selling stocks for the fund. The Ongoing Charges figure can help you compare the annual operating expenses of different funds.

²Yield to Maturity as at 29/02/2020 is the yield that would be realised on a bond or other debt instrument if the security was held until the maturity date. ³These are the maximum charges that we might take out of your money before it is invested. In some cases, the charges may be less and you should speak to your financial advisor about this.

The funds Authorised Corporate Director is Aberdeen Standard Fund Managers Limited.

The fund is a sub-fund of Aberdeen Standard OEIC I, an authorised open-ended investment company (OEIC).

The information contained in this document should not be considered as an offer, solicitation or investment recommendation to deal in the shares of any securities or financial instruments. It is not intended for distribution or use by any person or entity who is a citizen or resident of or located in any jurisdiction where such distribution, publication or use would be prohibited.

Nothing herein constitutes investment, legal, tax or other advice and is not to be relied upon in making an investment or other decision. No recommendation is made, positive or otherwise, regarding individual securities mentioned. This is not an invitation to subscribe for shares in the fund and is by way of information only. Subscriptions will only be received and shares issued on the basis of the current Prospectus, relevant Key Investor Information Document (KIID) and Supplementary Information Document (SID) for the fund. These can be obtained free of charge from Aberdeen Standard Fund Managers Limited, PO Box 9029, Chelmsford, CM99 2WJ or available on www.aberdeenstandard.com.

Any data contained herein which is attributed to a third party ("Third Party Data") is the property of (a) third party supplier(s) (the "Owner") and is licensed for use by Standard Life Aberdeen*. Third Party Data may not be copied or distributed. Third Party Data is provided "as is" and is not warranted to be accurate, complete or timely. To the extent permitted by applicable law, none of the Owner, Standard Life Aberdeen* or any other third party (including any third party involved in providing and/or compiling Third Party Data) shall have any liability for Third Party Data or for any use made of Third Party Data. Neither the Owner nor any other third party sponsors, endorses or promotes the fund or product to which Third Party Data relates.

* Standard Life Aberdeen means the relevant member of Standard Life Aberdeen group, being Standard Life Aberdeen plc together with its subsidiaries, subsidiary undertakings and associated companies (whether direct or indirect) from time to time.

United Kingdom (UK): Issued by Aberdeen Standard Fund Managers Limited, registered in England and Wales (740118) at Bow Bells House, 1 Bread Street, London, EC4M 9HH. Authorised and regulated by the Financial Conduct Authority in the UK.