

Xtrackers MSCI Europe Small Cap UCITS ETF 1C

a sub fund of Xtrackers

- Direct investment in European Equities
- Provides diversified exposure to the European small-cap equity market

| Fund information | |
|-------------------------|---|
| Fund name | Xtrackers MSCI Europe Small Cap UCITS ETF |
| ISIN | LU0322253906 |
| UCITS compliant | Yes |
| Share class currency | USD |
| Investment Methodology | Direct Replication |
| Portfolio Structure | Optimised Sampling* |
| Fund launch date | 17 January 2008 |
| Share class launch date | 17 January 2008 |
| All-in fee* | 0.30% p.a. |
| Financial year end | 31 December |
| Income treatment | Reinvestment |
| NAV per Share | USD 49.77 (31 October 2019) |
| Total Fund Assets | USD 791,976,189.89 (31 October 2019) |
| Reporting Fund | Yes |
| | |

* ETF invests in all or in a representative sample of securities of the underlying index. Please see the glossary for more details of All-in fee

-3.99%

11.55% -3.98%

33.50%

33.37%

-8.98%

-8 76%

7.28%

7.24%

Historical Performance Figures as of 31 October 2019

Source: DWS, Index Provider; as of 31 October 2019 Past performance is not a reliable indicator of future results. Index performance calculated on a total return basis.

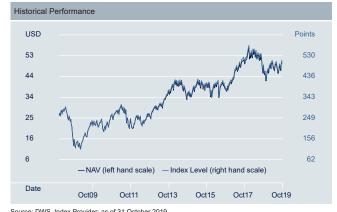
11.84%

Index

Share Class

Key Risks

- -The Fund is not guaranteed and your investment is at risk. The value of your investment may go down as well as up.
- The value of an investment in shares will depend on a number of factors including, but not limited to, market and economic conditions, sector, geographical region and political events.
- The Fund is exposed to market movements in a single country or region which may be adversely affected by political or economic developments, government action or natural events that do not affect a fund investing in broader markets.
- The Fund invests in small and mid-capitalisation companies, which potentially involves greater risks compared to investing in large capitalisation companies. The shares may have less liquidity and could experience more price swings (or volatility) which could adversely affect the value of your investment.



Source: DWS, Index Provider; as of 31 October 2019 Past performance is not a reliable indicator of future results. Whenever NAV and index levels exactly match the NAV line only will show. ETF performance calculation includes reinvested dividends.

MSCI Total Return Net Europe Small Cap Index

The MSCI Europe small-cap index aims to reflect the performance of the following market:

- small-cap companies from developed European markets
- Covers approximately 14% of total free-float market capitalisation
- Weighted by free-float adjusted market capitalisation
- Reviewed on a quarterly basis

Additional information on the index, selection and weighting methodology is available at www.msci.com

| isting and trading information | | | | | | | |
|--------------------------------|---------|-----------------------|------------------|----------------------------|------------|------------------|-------------|
| Exchange | NSIN | Exchange Code (local) | Trading Currency | Trading Hours (Local Time) | Settlement | Bloomberg Ticker | Reuters RIC |
| Xetra | DBX1AU | DX2J | EUR | 09:00 - 17:30 | t+2 | XXSC GY | XXSC.DE |
| London Stock Exchange | B39VCS6 | XXSC | GBp | 09:00 - 17:30 | t+2 | XXSC LN | XXSC.L |
| Stuttgart Stock Exchange | DBX1AU | DX2J | EUR | 09:00 - 20:00 | t+2 | XXSC GS | XXSC.SG |
| Italian Stock Exchange | - | XXSC | EUR | 09:00 - 17:30 | t+2 | XXSC IM | XXSC.MI |
| BX Berne eXchange | 3614480 | XXSC | CHF | 09:00 - 17:30 | t+2 | XXSC BW | XXSC.BN |
| Stockholm Stock Exchange | - | XXSC | SEK | 09:00 - 17:30 | t+2 | XXSC SS | XXSC.ST |

aunch

93.63%

89 87%

THINK X.

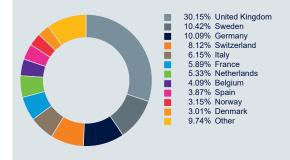
MARKETING MATERIAL



| Index information | | | |
|---|------------------|--|--|
| Index Provider | MSCI Inc. | | |
| Index Type | Total Return Net | | |
| Number of Index constituents | 990 | | |
| Countries in Index | 30 | | |
| Dividend Yield | 2.73% | | |
| PE Ratio | 10.85 | | |
| Index Reuters RIC | .dMIEU000S0NUS | | |
| Index Bloomberg ticker | NCUDE15 | | |
| Index Base Currency | USD | | |
| Source: Index Provider; as of 31 October 2019 | | | |



ETF country allocation



Source: DWS; as of 31 October 2019

| | Top 10 ETF constituents | | | | |
|--|-------------------------|-------|--|--|--|
| | GALAPAGOS ORD | 0.60% | | | |
| | LEG IMMOBILIEN AGD | 0.55% | | | |
| | RIGHTMOVE ORD ORD | 0.53% | | | |
| | LOGITECH ORD | 0.53% | | | |
| | SCOUT24 N ORD SHS | 0.50% | | | |
| | SMITH DS ORD | 0.50% | | | |
| | INTERXION HOLDING ORD | 0.49% | | | |
| | SVENSKA CELLULOSA ORD | 0.47% | | | |
| | JUST EAT ORD SHS | 0.46% | | | |
| | PSP SWISS PROPERTY ORD | 0.44% | | | |
| | | | | | |

Source: DWS; as of 31 October 2019

Glossary

A Glossary of Terms is available at Xtrackers.com

Key Risk Factors

Investments in funds involve numerous risks including, among others, general market risks, credit risks, foreign exchange risks, interest rate risks and liquidity risks. As such, the value of an investment in an Xtrackers ETF may go down as well as up and can result in losses, up and including a total loss of the amount initially invested.

Movements in exchange rates can impact the value of your investment. If the currency of your country of residence is different from the currency in which the underlying investments of the fund are made, the value of your investment may increase or decrease subject to movements in exchange rates.

This document is intended for information purposes only and does not create any legally binding obligations on the part of DWS Group GmbH & Co. KGaA and/ or its affiliates (DWS). This document has been prepared without consideration of the investment needs, objectives or financial circumstances of any investor. Without limitation, this document does not constitute an offer, an invitation to offer or a recommendation to enter into any transaction. Before making an investment decision, investors need to consider, with or without the assistance of an investment adviser, whether the investments and strategies described or provided by DWS are appropriate in light of their particular investment needs, objectives and financial circumstances. Information in this document has been obtained or derived from sources believed to be reliable and current. However, accuracy or completeness of the sources cannot be guaranteed. Xtrackers is an undertaking for collective investment in transferable securities (UCITS) in accordance with the applicable laws and regulations and set up as open-ended investment company with variable capital and segregated liability amongst its respective compartments. Xtrackers is incorporated in the Grand Duchy of Luxembourg, is registered with the Luxembourg Trade and Companies' Register under number B-119.899 and has its registered office at 49, avenue J.F. Kennedy, L-1855 Luxembourg. DWS Investment S.A. acts as the management company of Xtrackers.

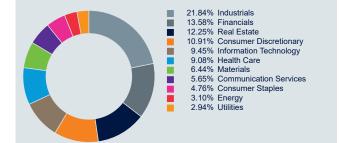
Any investment decision in relation to a fund should be based solely on the latest version of the prospectus, the audited annual and, if more recent, un-audited semiannual reports and the Key Investor Information Document (KIID), all of which are available in English upon request to DWS Investment S.A., 2, Boulevard Konrad Adenauer, L-1115 Luxembourg or on www.Xtrackers.com. PAST PERFORMANCE IS NO GUARANTEE OF FUTURE RESULTS. © DWS Investments UK Limited, 2019. All information as of 31 October 2019 unless otherwise stated.

Index Disclaimer

The funds or securities referred to herein are not sponsored, endorsed, or promoted by MSCI, and MSCI bears no liability with respect to any such funds or securities or any index on which such funds or securities are based. The Prospectus of Xtrackers MSCI Europe Small Cap UCITS ETF contains a more detailed description of the limited relationship MSCI has with Xtrackers and any related funds.



ETF sector weightings



Source: DWS; as of 31 October 2019

Registrations for public distribution

| Austria | Ireland |
|---------|-------------|
| Chile | Italy |
| Denmark | Luxembourg |
| Finland | Netherlands |
| France | Norway |
| Germany | |
| | |

Further information on Xtrackers

DWS Investments UK Limited Winchester House 1 Great Winchester Street London EC2N 2DB United Kingdom Hotline: +44 (0)20 7547 1747 Website: www.Xtrackers.com E-Mail: Xtrackers@dws.com

Portugal

Switzerland

United Kingdom

Spain Sweden