AMUNDI ETF EURO STOXX SMALL CAP UCITS ETF



MONTHLY REPORT

30/06/2015

EQUITY

Key information


Net Asset Value (NAV): 38.16 (EUR)

NAV as at: 30/06/2015 Assets Under Management (AUM): 25.81 (million EUR) ISIN code: FR0010900076 Benchmark: EURO STOXX Small

Investment Objective

AMUNDI ETF EURO STOXX SMALL CAP UCITS ETF aims to closely replicate the performance of the EURO STOXX® Small Index, total net return, in EUR, whether the trend is rising or falling.

Risk & Reward Profile (SRRI)



Lower risk, potentially lower rewards

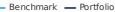
Higher risk, potentially higher rewards

The SRRI represents the risk and return profile as presented in the Key Investor Information Document (KIID). The lowest category does not imply that there is no risk. The SRRI is not guaranteed and may change over time.

Returns

Performance (VL) *





Cumulative returns*

	YTD	1 month	3 months	1 year	3 years	5 years	Since
Since	31/12/2014	29/05/2015	31/03/2015	30/06/2014	29/06/2012	30/06/2010	22/06/2010
Portfolio	14.53%	-4.03%	-3.12%	8.96%	61.68%	59.92%	49.87%
Benchmark	14.71%	-4.00%	-3.04%	9.29%	63.10%	61.60%	51.47%
Spread	-0.18%	-0.03%	-0.08%	-0.33%	-1.42%	-1.68%	-1.60%

Calendar year performance*

	2014	2013	2012	2011	2010
Portfolio	0.23%	24.49%	16.39%	-19.76%	-
Benchmark	0.54%	24.89%	16.41%	-19.65%	-
Spread	-0.31%	-0.39%	-0.02%	-0.11%	-

* The above cover complete periods of 12 months for each calendar year. Past performance is no predictor of current and future results and does not guarantee future yield. Any losses or gains do not take into consideration any costs, commissions and fees incurred by the investor in the issue and buyout of the shares (e.g. taxes, brokerage fees or other commissions deducted by the financial intermediary). If performance is calculated in a currency other than the euro, any losses or gains generated can thereby be affected by exchange rate fluctuations (both upward and downward). The discrepancy accounts for the performance difference between the portfolio and the index.

Risk indicators 3 Inception to 1 year years date Portfolio volatility 17.36% 15.18% 17.95% Benchmark 17.37% 15.18% 17.95% volatility **Ex-post Tracking** 0.04% 0.09% 0.10% Error Sharpe ratio 0.75 1.24 0.54







Index Data

Description

The EURO STOXX Small Index, in EUR, total net return, comprises Euro Zone small cap stocks chosen from among the STOXX Europe Small 200 Index - comprising the 200 smallest capitalisations form among the STOXX Europe 600 Index.

Information

Asset class : Equity Exposure : Eurozone

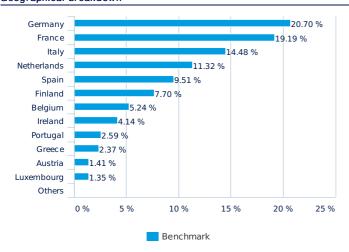
Benchmark index currency : EUR

Holdings: 92

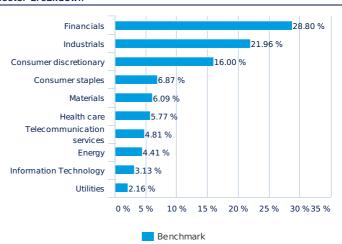
Top 10 holdings

	% of assets (benchmark)
BANCA MONTE DEI PASCHI SIENA	1.92%
BCA POP DI MILANO	1.79%
NN GROUP NV	1.79%
EXOR SPA	1.77%
SOCIETE BIC SA	1.69%
FREENET AG	1.67%
BCA POP EMILIA	1.66%
DIALOG SEMICOND	1.63%
OSRAM LICHT AG	1.61%
TELEPERFORMANCE	1.57%
Total	17.11%

Geographical breakdown



Sector breakdown



Principal characteristics

Fund structure	Mutual Fund (FCP) under French law	
UCITS compliant	UCITS	
Fund Manager	Amundi	
Administrator	CACEIS Fund Administration France	
Custodian	CACEIS BANK FRANCE	
Independent auditor	PWC SELLAM	
Share-class inception date	22/06/2010	
Share-class reference currency	EUR	
Classification	Euro zone equities	
Type of shares	Accumulation and/or Distribution	
ISIN code	FR0010900076	
Minimum investment to the secondary market	1 Share (s)	
Frequency of NAV calculation	Daily	
Ongoing charge	0.30% (realized) - 30/06/2014	
Minimum recommended investment period	5 years	
French tax wrapper	PEA eligible	
Fiscal year end	June	
ISA and SIPP Eligible	Yes	
UK Distrib/Report Status	Yes	
Primary Market Maker	BNP Paribas	



AMUNDI ETF EURO STOXX SMALL CAP UCITS ETF



Listing data

Place	Hours	CCY	Mnemo	Bloomberg Ticker	Bloomberg iNAV	Reuters RIC	Reuters iNAV
Nyse Euronext Paris	9:05 - 17:35	EUR	ESM	ESM FP	INESMINAV.PA	ESM.PA	.INESM
London Stock Exchange	8:00 - 16:30	GBX	ESM	ESM LN	INESMINAV.L	ESM.L	-
Deutsche Börse	9:00 - 17:30	EUR	ZESM	ZESM GR	INESMINAV.DE	ZESM.DE	.INESM
Borsa Italiana	9:00 - 17:25	EUR	ESM	ESM IM	INESMINAV.MI	ESM.MI	.INESM

Contact

ETF Sales contact			ETF Capital Markets contact		
France France Germany Germany	France Fannie Wurtz +33 (0)1 76 32 00 94 Germany Bettina May +49 (0) 69 74 221 323 Germany Ivan Durdevic +49 (0) 69 74 221 358 Spain Laure Peyranne Rovet +34 (0) 914 367 244 taly Vincenzo Sagone +39 02 0065 2965 taly Alessandro Bonardi +39 02 0065 2198 Switzerland Benoit Garcia +41 22 316 01 51 United Kingdom Philip Philippides +44 (0) 20 7074 9372 United Kingdom Toby Dudley-Smith +44 (0) 20 7074 9373	+33 (0)1 76 32 00 94 +49 (0) 69 74 221 323 +49 (0) 69 74 221 358	Sabrina Leprovost +33 (0)1 76 32 19 93 Mehdi Balafrej +33 (0)1 76 32 05 71 ETF Market Makers contact BNP Paribas +33 (0)1 40 14 60 01		
Spain Italy Italy		Kepler Cheuvreux +33 (0)1 53 65 35 25 Amundi contact			
Switzerland United Kingdom United Kingdom Sweden		+44 (0) 20 7074 9372 +44 (0) 20 7074 9373	Amundi ETF 90 bd Pasteur CS 21564 75 730 Paris Cedex 15 - France Hotline: +33 (0)1 76 32 47 74 info@amundietf.com Facilities Agent Amundi - London Branch 41 Lothbury - London EC2R 7HF - United Kingdom		

Index Providers

Type of index replicated: Equities.

The STOXX 50® Index and its related trademarks are proprietary to STOXX Limited. The EURO STOXX 50 Index and the related trademarks have been licensed for certain purposes by Amundi. The fund is not sponsored, sold, endorsed or promoted by STOXX Limited.

A complete description of the STOXX Limited indexes are available on request from Stoxx Ltd. « EURO STOXX 50 », « STOXX 50 », « STOXX 600 », « EURO STOXX 50 Short » and « EURO STOXX 50® Leveraged » are registered trademarks of STOXX Ltd. which are used to identify indexes it calculates and publishes. STOXX Ltd. guarantees neither the value of the index at any given time nor the results or performance of products indexed against this index.

Important information

This document is designed exclusively for institutional, professional, qualified or sophisticated investors and distributors. It is not meant for the general public or private clients of any jurisdiction or those qualified as "US Persons'. Approved investors in regard to the European Union are those which are defined as "Professional" investors in Directive 2004/39/EC of 21 April 2004 "MiFID" or, as the case may be, as defined under each local legislation and, insofar as the offer in Switzerland is concerned, "qualified investors" as set forth in the federal Law on Collective Investments (LPCC), the Ordinance on collective investments of 22 November 2006 (OPCC) and the FINMA 08/8 Circular regarding the legislation on collective investments of 20 November 2008. This document shall not, under any circumstance, be sent within the European Union to non "Professional" investors as defined by the MFI or under each local legislation, or in Switzerland to those investors which are not defined as "qualified investors" in the applicable law and regulations.

Legal information

The Fund presents an unmeasurable risk of capital loss. Past performance in no way serves as either an indication of future results or a guarantee of future returns. For further information about the risks and before making any investment, refer to the Key Investor Information Document (KIID) and the prospectus for each fund, available in French on request or on the website: amundietf.fr The information contained in this document has been obtained from sources believed to be reliable. Amundi cannot, however, ensure that the information is accurate and reserves the right to amend the analyses presented above at any time. This document is of a non-contractual nature and in no way constitutes a recommendation, solicitation of an offer or an offer orgarding a purchase, sale or exchange relating to the Fund described herein, and must under no circumstances be interpreted as such. The transparency policy and information on the composition of the funds' assets are available at amundietf.com. The indicative net asset value is published by the stock markets. Fund units purchased on the secondary market cannot generally be resold directly to the Fund. Investors must buy and sell units on a secondary market with the assistance of an intermediary (e.g. a broker) and may, in this case, have to pay charges. In addition, it is possible that investors may pay more than the current net asset value when they buy units and receive less than the current net asset value when they sell. Complete list of brokers and marketmakers available at : amundietf.com Financial intermediary fees apply.