Schroders Schroder International Selection Fund Global Inflation Linked Bond

C Accumulation EUR | Data as at 30.06.2020

Fund objectives and investment policy

The fund aims to provide capital growth and income in excess of the ICE BofA Merrill Lynch Global Governments Inflation-Linked EUR Hedged Index after fees have been deducted over a three to five year period by investing in inflation-linked bonds. The fund is actively managed and invests at least two-thirds of its assets in inflation-linked bonds with an investment grade or sub-investment grade credit rating (as measured by Standard & Poor's or any equivalent grade of other credit rating agencies for rated bonds and implied Schroders ratings for non-rated bonds) issued by governments, government agencies, supra-nationals and companies worldwide. Inflation-linked bonds provide protection against the effects of rising prices as generally both the value of the original amount borrowed and the interest payments move in line with consumer prices. The fund may also invest directly or indirectly in other securities (including other asset classes), countries, regions, industries or currencies, investment funds, warrants and money market investments, and hold cash. The fund may use derivatives with the aim of achieving investment gains, reducing risk or managing the fund more efficiently.

Relevant risk as associated with this Fund are shown overleaf and should be carefully considered before making any investment.

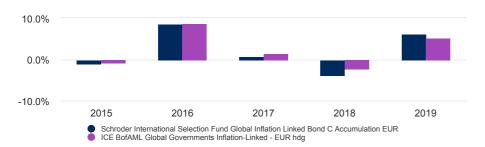
Share class performance (%)

Cumulative performance	1 month	3 months	YTD	1 year	3 years	5 years	10 years
Share class (Net)	1.3	5.5	5.1	5.3	8.7	15.8	42.9
Target	1.0	5.7	5.6	5.7	10.5	17.9	50.2
Discrete yearly	Jun 15 - Ju	n Jun 16 - 17	Jun	Jun 17 - J	un Jun 1	8 - Jun	Jun 19 - Jun

Discrete yearly performance	Jun 15 - Jun 16	Jun 16 - Jun 17	Jun 17 - Jun 18	Jun 18 - Jun 19	Jun 19 - Jun 20
Share class (Net)	6.1	0.4	0.3	3.0	5.3
Target	6.6	0.1	1.0	3.5	5.7

Calendar year performance	2015	2016	2017	2018	2019
Share class (Net)	-1.0	8.6	0.7	-3.7	6.1
Target	-0.9	8.6	1.3	-2.4	5.1

Performance over 5 years (%)



Past Performance is not a guide to future performance and may not be repeated. The value of investments and the income from them may go down as well as up and investors may not get back the amounts originally invested. Exchange rate changes may cause the value of any overseas investments to rise or fall.

Source: Morningstar, bid to bid, net income reinvested, net of fees. The fund's performance should be assessed against its target benchmark being to exceed the ICE BofA Merrill Lynch Global Governments Inflation-Linked EUR Hedged index. The majority of the fund's investments may be components of the benchmark.{break}The investment manager invests on a discretionary basis and is not limited to investing in accordance with the composition of the benchmark. The investment manager will invest in companies or sectors not included in the benchmark in order to take advantage of specific investment opportunities. Some performance differences between the fund and the benchmark may arise because the fund performance is calculated at a different valuation point from the benchmark.

Fund facts

Fund manager	P Grainger,B Jolly, J Ringer & Global Multi Sector Team
Managed fund since	30.06.2020
Fund management company	Schroder Investment Management (Europe S.A.
Domicile	Luxembourg
Fund launch date	28.11.2003
Share class launch date	28.11.2003
Fund base currency	EUR
Fund base currency Share class currency	EUR EUR
Share class currency	EUR
Share class currency Fund size (Million)	EUR EUR 942.35
Share class currency Fund size (Million) Number of holdings	EUR EUR 942.35 86 ICE BofAML Global Governments Inflation-Linked - EUF

Fees & expenses

Distribution

frequency

Ongoing charge	0.51%
Redemption fee	0.00%

Purchase details

inimum initial ubscription	EUR 1,000 ; USD 1,000 or their near equivalent in any other freely
	other freely
	convertible currency.

No Distribution

Codes

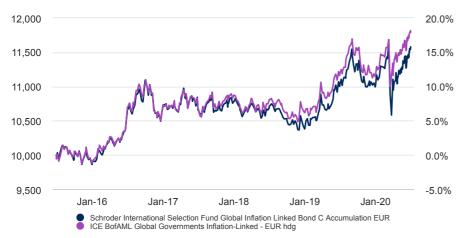
SU

ISIN	LU0180781394
Bloomberg	SCHGRRC LX
SEDOL	7720787
Reuters code	LU0180781394.LUF

Schroders Schroder International Selection Fund Global Inflation Linked Bond

C Accumulation EUR | Data as at 30.06.2020

5 year return of EUR 10,000



Past Performance is not a guide to future performance and may not be repeated. The value of investments and the income from them may go down as well as up and investors may not get back the amounts originally invested. Exchange rate changes may cause the value of any overseas investments to rise or fall.

The chart is for illustrative purposes only and does not reflect an actual return on any investment.

Returns are calculated bid to bid (which means performance does not include the effect of any initial charges), net income reinvested, net of fees.

Risk considerations

Credit risk: A decline in the financial health of an issuer could cause the value of its bonds to fall or become worthless.

Liquidity risk: In difficult market conditions, the fund may not be able to sell a security for full value or at all. This could affect performance and could cause the fund to defer or suspend redemptions of its shares.

Operational risk: Operational processes, including those related to the safekeeping of assets, may fail. This may result in losses to the fund.

Capital risk / Negative yields: The fund may lose value when interest rates are very low or negative.

Currency risk: The fund may lose value as a result of movements in foreign exchange rates. **Derivatives risk - Efficient Portfolio Management and Investment Purposes:** Derivatives may be used to manage the portfolio efficiently. A derivative may not perform as expected, may create losses greater than the cost of the derivative and may result in losses to the fund. The fund may also materially invest in derivatives including using short selling and leverage techniques with the aim of making a return. When the value of an asset changes, the value of a derivative based on that asset may change to a much greater extent. This may result in greater losses than investing in the underlying asset.

Interest rate risk: The fund may lose value as a direct result of interest rate changes. **Counterparty risk:** The fund may have contractual agreements with counterparties. If a counterparty is unable to fulfil their obligations, the sum that they owe to the fund may be lost in part or in whole.

Issuer risk:The fund is permitted to invest more than 35% of its scheme property in transferable securities and money market instruments issued or guaranteed by an EEA State / governments of the following countries: United States, United Kingdom

Performance risk: Investment objectives express an intended result but there is no guarantee that such a result will be achieved. Depending on market conditions and the macro economic environment, investment objectives may become more difficult to achieve.

IBOR: The transition of the financial markets away from the use of interbank offered rates (IBORs) to alternative reference rates may impact the valuation of certain holdings and disrupt liquidity in certain instruments. This may impact the investment performance of the fund.

Ratings and accreditation



Please refer to the Important information section for the disclosure.

Synthetic risk & reward indicator (SRRI)



The risk category was calculated using historical performance data and may not be a reliable indicator of the fund's future risk profile. The fund's risk category is not guaranteed to remain fixed and may change over time. A fund in the lowest category does not mean a risk-free investment. A fund is in categories 1 to 3 where it can take lower risks in search of potentially lower rewards and its price may rise and fall accordingly. A fund is in categories 4 to 7 where it can take higher risks in search of potentially higher rewards and its price may rise and fall accordingly.

Risk statistics & financial ratios

	Fund	Target
Annual volatility (%) (3y)	5.2	5.1
Effective duration (years)	12.9	-
Current yield (%)	0.4	-
Yield to maturity	-1.3	-

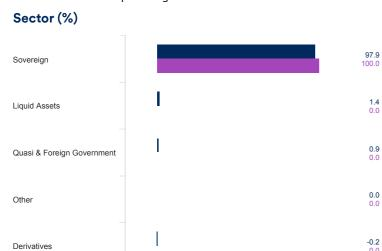
Source: Morningstar. The above ratios are based on bid to bid price based performance data.

Schroder International Selection Fund Global Inflation Linked Bond

C Accumulation EUR | Data as at 30.06.2020

Asset allocation

Source: Schroders. Top holdings and asset allocation are at fund level.



0%

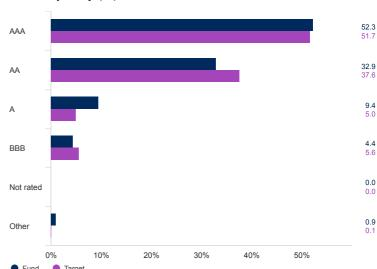
20%

40%

60%

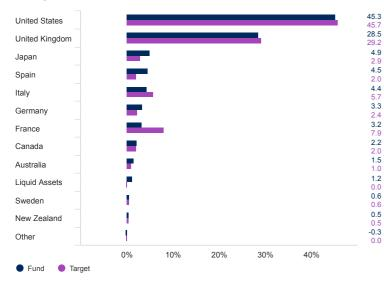
100%



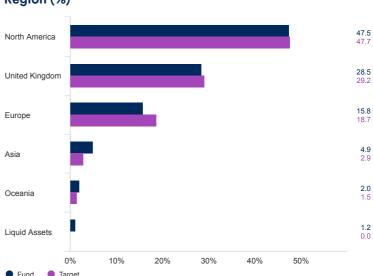


Geographical Breakdown (%)

Fund



Region (%)



Top 10 holdings (%)

	Holding name	%
1	US TREASURY INFL IX(TII) 0.1250 15/01/2023	7.5
2	US TREASURY INFL (TII) 0.3750 15/07/2025	4.3
3	JAPAN 0.1% I/L 10/09/2023 10-YR SR17	4.1
4	US TREASURY INFL IX(TII) 0.1250 15/04/2022	4.1
5	US TREASURY INFL (TII) 3.875% 15/04/2029	3.9
6	US TREASURY INFL (TII) 0.3750 15/1/2027	3.8
7	US TREASURY NOTES I/L 0.875% 15/01/2029	3.8
8	UK GILT INFL IX (UKTI) 0.1250 10/08/2028	3.4
9	US TREASURY INFL (TII) 0.1250 15/07/2026	3.2
10	TREASURY IL 0.125% 10/08/2041	2.9

Schroders Schroder International Selection Fund Global Inflation Linked Bond

C Accumulation EUR | Data as at 30.06.2020

Share class available

	C Accumulation EUR	C Income EUR
Distribution frequency	No Distribution	Annually
ISIN	LU0180781394	LU0294150569
Bloomberg	SCHGRRC LX	SCHGICD LX
SEDOL	7720787	B1VVG77

Contact information

Schroder Investment Management (Europe) S.A. 5, rue Höhenhof Sennigerberg Luxembourg L-1736

Tel: +352 341 342 202 Fax: +352 341 342 342

For your security, communications may be taped or monitored.

Important information

This document does not constitute an offer to anyone, or a solicitation by anyone, to subscribe for shares of Schroder International Selection Fund (the "Company"). Nothing in this document should be construed as advice and is therefore not a recommendation to buy or sell shares. Subscriptions for shares of the Company can only be made on the basis of its latest Key Investor Information Document and prospectus, together with the latest audited annual report (and subsequent unaudited semi-annual report, if published), copies of which can be obtained, free of charge, from Schroder Investment Management (Europe) S.A. The Company is a Luxembourg-registered UCITS recognised in the UK under Section 264 of the Financial Services and Markets Act 2000. There will be no right to cancel any agreement to purchase shares. If shares are purchased directly or through an overseas agent not authorised to carry our regulated activities in the UK, all or most of the protection provided by the UK regulatory system will not apply to investments in the Company and compensation will not be available under the UK Financial Services Compensation Scheme and the Financial Ombudsman Service. An investment in the Company entails risks, which are fully described in the prospectus. This document is issued by Schroder Investment Management (Europe) S.A., 5, rue Höhenhof, L-1736 Senningerberg, Luxembourg. Registered No. B 37.799.

Approved for issue in the UK by Schroder Investment Management Limited, 1, London Wall Place, London EC2Y 5AU. Authorised and regulated by the Financial Conduct Authority. Schroders has expressed its own views and opinions in this document and these may change.

Benchmark: The target benchmark has been selected because it is representative of the type of investments in which the fund is likely to invest and

it is, therefore, an appropriate target in relation to the return that the fund aims to provide.

* Morningstar Rating: © Morningstar 2020. All Rights Reserved. The information contained herein: (1) is proprietary to Morningstar and/or its

** Sustainability Accreditation

Our Schroders Sustainability Accreditation aims to help investors distinguish how we consider Environmental, Social and Governance ("ESG") factors across our products.

This fund has been awarded an Integrated accreditation. ESG factors are embedded into the investment process and can be clearly evidenced. There is a strong commitment to stewardship and company engagement.

^{*} Morningstar Rating: © Morningstar 2020. All Rights Reserved. The information contained herein: (1) is proprietary to Morningstar and/or its content providers; (2) may not be copied or distributed; and (3) is not warranted to be accurate, complete or timely. Neither Morningstar nor its content providers are responsible for any damages or losses arising from any use of this information. Past performance is no guarantee of future results.