iShares UK Equity Index Fund (UK) Class D ACCU GRP

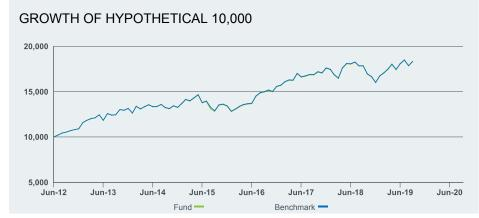
SEPTEMBER 2019 FACTSHEET

Unless otherwise stated, Performance, Portfolio Breakdowns and Net Asset information as at: 30-Sep-2019. All other data as at 09-Oct-2019.

For Investors in the UK. Investors should read the Key Investor Information Document and Prospectus prior to investing.

FUND OVERVIEW

The Fund aims to provide a return on your investment (generated through an increase in the value of the assets held by the Fund) by tracking closely the performance of the FTSE All Share Index, the Fund's benchmark index. The Fund invests in equity securities (e.g. shares) of companies that make up the benchmark index. The benchmark index is designed to measure the performance of equity securities of small, mid and large capitalisation companies listed in the United Kingdom. The benchmark index is a free float-adjusted market capitalisation weighted index. Free float-adjusted means that only shares readily available in the market rather than all of a company's issued shares are used in calculating the benchmark index. Free float-adjusted market capitalisation is the share price of a company multiplied by the number of shares readily available in the market.



Share Class and Benchmark performance displayed in GBP. Source: BlackRock. Performance is based on bid prices for UK funds and NAV prices for Luxembourg funds with net income reinvested for both. **Past performance is not a guide to future performance**.

As of 31 December 2014, the Benchmark Index converted from a close of business valuation to a midday valuation. Historic performance of the Benchmark has been simulated by the Benchmark provider and such data is used for the purposes of demonstrating historic performance in the "Past Performance" table from 31 July 2009 or from the launch of the share class if later.

12 MONTH PERFORMANCE PERIODS - TO LAST QUARTER END

	30/9/2014- 30/9/2015	30/9/2015- 30/9/2016	30/9/2016- 30/9/2017	30/9/2017- 30/9/2018	30/9/2018- 30/9/2019	2018 Calendar Year
Share Class	-2.91%	16.48%	12.62%	5.89%	2.65%	-9.04%
Benchmark	-2.81%	16.41%	12.59%	5.78%	2.68%	-9.10%

The figures shown relate to past performance. Past performance is not a reliable indicator of current or future results and should not be the sole factor of consideration when selecting a product or strategy. Unit Class performance is calculated using bid prices, with income reinvested, in British Pound, net of fees. Source: BlackRock.

CUMULATIVE & ANNUALISED PERFORMANCE

	Cumulative (%)					Annualised (% p.a.)		
	1m	3m	6m	YTD	1 Year	3 Years	5 Years	Since Inception
Share Class	2.56%	1.35%	4.91%	14.46%	2.65%	6.97%	6.72%	8.68%
Benchmark	2.59%	1.36%	4.89%	14.47%	2.68%	6.94%	6.71%	8.72%

The figures shown relate to past performance. Past performance is not a reliable indicator of current or future performance and should not be the sole factor of consideration when selecting a product or strategy. Share Class and Benchmark performance displayed in GBP, hedged fund benchmark performance is displayed in GBP. Performance is shown on a Net Asset Value (NAV) basis, with gross income reinvested where applicable. The return of your investment may increase or decrease as a result of currency fluctuations if your investment is made in a currency other than that used in the past performance calculation. Source: BlackRock



Capital at risk. All financial investments involve an element of risk. Therefore, the value of your investment and the income from it will vary and your initial investment amount cannot be guaranteed.

SYNTHETIC RISK & REWARD INDICATOR (SRRI)

Lower Risk Potentially Lower Rewards			ls	Higher Risk Potentially Higher Rewards			
1	2	3	4	5	6	7	_

KEY FACTS

Asset Class Index Trackers **Morningstar Category UK Large-Cap Equity Fund Launch Date** 18-Aug-2005 **Unit Class Launch Date** 29-Jun-2012 **Fund Base Currency GBP** GBP **Share Class Currency** Total Fund Size (M) 10,426.22 GBP Benchmark FTSF All Share Index Domicile United Kingdom Fund Type **UCITS** ISIN GB00B7C44X99 BUKEDRA **Bloomberg Ticker Distribution Type** None Minimum Initial Investment 100.000 GBP

PORTFOLIO MANAGER(S)

Kieran Doyle

TOP HOLDINGS (%) HSBC HOLDINGS PLC 5.39 BP PLC 4.38 ROYAL DUTCH SHELL PLC 4 37 ASTRAZENECA PLC 4.06 ROYAL DUTCH SHELL PLC CLASS B 3.83 GLAXOSMITHKLINE PLC 3.64 DIAGEO PLC 3.32 BRITISH AMERICAN TOBACCO PLC 2 92 LINII EVER PLC 2 26 RIO TINTO PLC 1.97 Total of Portfolio 36.14

Holdings subject to change

RATINGS






Key Risks: The value of your investment and the income from it will vary and your initial investment amount is not guaranteed. The fund invests in a limited number of market sectors. Compared to investments which spread investment risk through investing in a variety of sectors, share price movements may have a greater effect on the overall value of this fund. Investment risk is concentrated in specific sectors, countries, currencies or companies. This means the Fund is more sensitive to any localised economic, market, political or regulatory events.

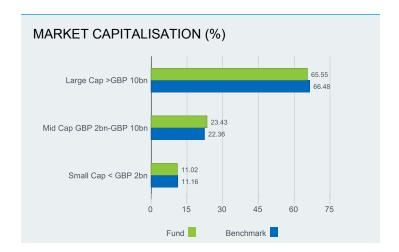
SECTOR BREAKDOWN (%)					
	Fund	Benchmark	Active		
Financials	26.72	25.64	1.08		
Consumer Goods	14.06	14.25	-0.19		
Oil & Gas	13.03	13.21	-0.19		
Consumer Services	11.78	11.95	-0.17		
Industrials	11.50	11.71	-0.21		
Health Care	9.22	9.36	-0.14		
Basic Materials	7.28	7.39	-0.11		
Utilities	2.73	2.74	-0.01		
Telecommunications	2.71	2.75	-0.04		
Technology	0.97	0.99	-0.02		
Negative weightings may result from specific circumstances (including timing					

Negative weightings may result from specific circumstances (including timing differences between trade and settlement dates of securities purchased by the funds) and/or the use of certain financial instruments, including derivatives, which may be used to gain or reduce market exposure and/or risk management. Allocations are subject to change.

PORTFOLIO CHARACTERISTICS

Weighted Average Market Capitalisation (millions)	53,622 GBP
Price to Book Ratio	1.69x
Price to Earnings (TTM) Ratio	15.14x
3 Year Tracking Error	0.10





DEALING INFORMATION

Settlement Dealing Frequency Trade Date + 3 days
Daily, forward pricing basis





IMPORTANT INFORMATION:

BlackRock have not considered the suitability of this investment against your individual needs and risk tolerance. To ensure you understand whether our product is suitable, please read the Key Investor Information Document. Any decision to invest must be based solely on the information contained in the Company's Prospectus, Key Investor Information Document and the latest half-yearly report and unaudited accounts and/or annual report and audited accounts. Investors should read the fund specific risks in the Key Investor Information Document and the Company's Prospectus. We strongly recommend you seek independent professional advice prior to investing. If, after reading this factsheet, you have any questions or would like any additional information please contact your financial adviser or speak to our Investor Services Team on 0800 445522.

Issued by BlackRock Investment Management (UK) Limited (authorised and regulated by the Financial Conduct Authority). Registered office: 12 Throgmorton Avenue, London, EC2N 2DL. Registered in England No. 2020394. Tel: 020 7743 3000. For your protection, telephone calls are usually recorded. BlackRock is a trading name of BlackRock Investment Management (UK) Limited.

© 2019 BlackRock, Inc. All Rights reserved. BLACKROCK, BLACKROCK SOLUTIONS, iSHARES, SO WHAT DO I DO WITH MY MONEY, INVESTING FOR A NEW WORLD, and BUILT FOR THESE TIMES are registered and unregistered trademarks of BlackRock, Inc. or its subsidiaries in the United States and elsewhere. All other trademarks are those of their respective owners.

© 2019 Morningstar. All Rights Reserved. The information, data, analyses, and opinions contained herein (1) include the proprietary information of Morningstar, (2) may not be copied or redistributed, (3) do not constitute investment advice offered by Morningstar, (4) are provided solely for informational purposes and therefore are not an offer to buy or sell a security, and (5) are not warranted to be correct, complete, or accurate. Morningstar shall not be responsible for any trading decisions, damages, or other losses resulting from, or related to, this information, data, analyses, or opinions or their use. The Morningstar Analyst Rating™ is subjective in nature and reflects Morningstar's current expectations of future events/behaviour as they relate to a particular fund. Because such events/behaviour may turn out to be different than expected, Morningstar does not guarantee that a fund will perform in line with its Morningstar Analyst Rating. Likewise, the Morningstar Analyst Rating should not be seen as any sort of guarantee or assessment of the creditworthiness of a fund or of its underlying securities and should not be used as the sole basis for making any investment decision.

■ BLACKROCK®

GLOSSARY

Market Capitalisation: is the total value of the shares issued by a company which trades on the stock exchange.

Ongoing Charge: is a figure representing all annual charges and other payments taken from the fund.

Price to Book Ratio: represents the ratio of the current closing price of the share to the latest quarter's book value per share.

Price to Earnings (TTM) Ratio: represents the ratio of the market price per share of a company to the company's earnings per share for a twelve-month period (usually the last 12 months or trailing twelve months (TTM)).

Quartile Rank: categorises a fund into four equal bands based on their performance over a specified period within the relevant Morningstar's sector. The top or first quartile contains the top 25% of funds, through to the bottom or 4th quartile which contains the bottom 25% of funds.

SRRI: is a value based on the volatility of the fund, which gives an indication of the overall risk and reward profile of the Fund.

3 Year Tracking Error: A divergence between the price behavior of a position or a portfolio and the price behavior of a benchmark.

Performance Fee: is charged on any returns that, subject to a High Water Mark, the Fund achieves above it's performance fee benchmark. Please refer to the Prospectus for further information.