



# Montanaro Select Fund (£)

# 28 February 2020 Open Ended

#### **Fund Objective**

To outperform its Benchmark, the MSCI Europe SmallCap (Capital Return) Index. The Fund will invest primarily in SmallCap companies quoted in the EU (including UK), Iceland, Norway and Switzerland with a market capitalisation smaller than the largest constituent of the Stoxx Europe Mid 200 Index at the time of initial investment. No unquoted investments are permitted. Target portfolio of 20-30 quoted companies.

#### **About Montanaro**

Montanaro, an independent specialist asset manager, was established in 1991 to research and invest in quoted Small & MidCap companies. Funds under management are currently £2.6 billion.

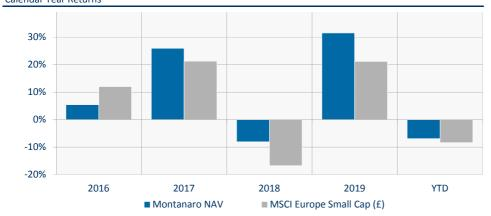
#### **Performance**

	YTD	1M	3M	6M	12M	3Y	5Y	Launch
Fund	-6.9%	-6.1%	-2.8%	2.0%	12.4%	36.4%		49.5%
Benchmark	-8.3%	-6.0%	-5.1%	-1.1%	3.5%	7.7%		25.6%
Fund (TR)‡	-6.9%	-6.1%	-2.8%	2.0%	14.1%	40.7%		54.2%
MSCI Europe Small Cap (TR)†	-8.3%	-5.9%	-5.0%	-0.6%	5.9%	15.0%		35.1%

#### **Cumulative Performance Since Inception**



# Calendar Year Returns



Source: Montanaro, MSCI, Bloomberg. NAV to NAV, unrounded.

 $^{\dagger}\,\text{The MSCI Europe SmallCap index (net TR) and the MSCI LargeCap index are used for comparison purposes only.}$ 

‡ Dividends reinvested at ex-date.

## **Fund Facts**

Fund Manager	Montanaro Team
Contact	Alex Magni
Fund Launch	July 2016
Year End	December
Currency	GBP
Class	Distribution

Benchmark MSCI Europe Small Cap (£)

 Ticker
 MOEMCSD ID

 ISIN
 IE00BD37Z928

 Sedol
 BD37Z92

 Fund Size
 £5 million

 NAV
 149.5p

 No.of Holdings
 30

Median Mkt Cap £2202 million

Cash 5.7% Legal Status Irish OEIC

Listing Irish Stock Exchange
Valuation Time Daily 4pm Dublin time

Minimum Investment £1,000

Dealing Time12pm Dublin timeDividend DateExpected Q1Reporting Fund StatusApprovedManagement FeeAnnual 0.75%

Performance Fee 20% outperformance of Benchmark + 3%, with a

hurdle of 160.5p

Authorised for Finland, Ireland, Sweden, UK

marketing in

Fund ESG Score 6.5

The Fund ESG Score is the weighted average of Montanaro's proprietary company ESG Checklist scores (0-10; 10 is best).

#### **Ratings and Awards**

★ ★ ★ ★ − Morningstar Rating<sup>TM</sup>
(as at 29/02/20)

© 2020 Morningstar, Inc. All Rights Reserved. Morningstar Rating<sup>™</sup> Source: Morningstar Essentials. The information contained herein: (1) is proprietary to Morningstar and/or its content providers; (2) may not be copied or distributed; and (3) is not warranted to be occurate, complete or timely. Neither Morningstar nor its content providers are responsible for any damages or losses arising from any use of this information.

#### **Important Information**

All investments are subject to risk and the value of shares and the income from them can fall as well as rise due to stock market and currency movements. You may not get back as much as you originally invested

Custodian, Fund Administrator and Subscriptions – Contact BNY MELLON Tel: +353 1 900 6140 Fax: +353 1 900 6141 Email: MontanaroTA@bnymellon.com

# Montanaro Select Fund (£)

## 28 February 2020

Top 10 Holdings	
VZ Holding	4.7%
Integrafin	4.6%
Ashtead Group	4.6%
Reply	4.6%
First Derivatives	4.3%
Sartorius Stedim Biotech	4.0%
Hilton Food Group	4.0%
St. James Place	3.9%
Orpea	3.9%
Cranswick	3.9%
	42.5%

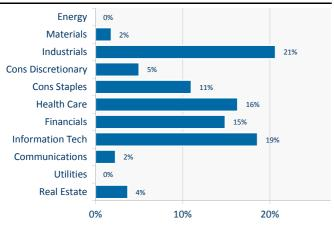
Risk Analysis		
	Fund	Index
Jensen's Alpha (annual)	8.4%	
Beta	1.01	1.00
Standard Deviation	12.2%	11.2%
Sharpe Ratio	0.92	0.25
Tracking Error	4.7%	
Information Ratio	1.87	
Active Share	96.5%	

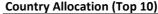
Note: risk statistics over three years

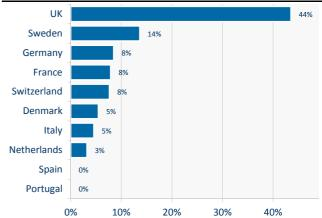
Portfolio Analysis	
Price / Earnings 20F	23.1
EPS Growth 20F	11.4%
Dividend Yield 20F	1.9%
Dividend Growth 20F	9.4%
Return on Equity 20F	16.7%
EV/EBITDA 20F	18.9
EBIT Margin 20F	23.9%
Net Debt/Equity 20F	22.0%

Source: Factset consensus estimates

#### **Sector Allocation**







#### **Monthly Commentary**

It was Klemens von Metternich, a distinguished diplomat during the Napoleonic era, who came up with one of the most famous phrases about the economy. In an era when Europe dominated the world, he stated: "When France sneezes, Europe catches a cold." Once the United States had acquired economic dominance, this was adapted: "When America sneezes, the world catches a cold."

The same is now true of China, in both economic and health terms. The country has grown to 17% of global GDP. As the Coronavirus spread across the world, China – the workshop of the global economy – closed for business. The result was an indiscriminate sell-off in risk assets as fear overtook greed to become the dominant force in financial markets.

During February, the NAV of the share class declined by 6.1% in Sterling terms, in line with the MSCI Europe Small Cap benchmark index.

The strongest contribution during the month came from Sartorius Stedim, the developer of equipment used in the manufacture of biologic drugs, which continued to rise after delivering strong results and a confident outlook. VZ Holding, the Swiss wealth manager, held up during the market sell-off on little news. Orpea, the French operator of dependency care homes, performed well after announcing another year of high single revenue growth during 2019 alongside a positive outlook.

The weakest contributions came from companies that were all impacted by the Coronavirus: MTU, the aircraft engine manufacturer, declined as investors anticipated a slowdown in air traffic; 4imprint, the supplier of promotional merchandise, traded lower as their supply chain faced disruption in China; and St James' Place, the UK wealth manager, suffered from declining stock markets.

Nobody knows what the impact of Covid-19 will be. Despite the uncertainty, it is clear that the regularity of daily life across the northern hemisphere is under threat to an extent rarely seen in peace time. Global growth will be negatively impacted due to the double whammy of supply and demand shocks. Yet it is too early to tell if growth will plummet, or be pushed back towards the warmer months of the year when the virus may become less virulent.

Away from predictions about the virus, it is worth pointing out that from a purely financial market standpoint, the fall in equity prices is to some extent welcome. Markets had again reached record highs and the "froth" of expensive valuations has been skimmed away. While the situation may worsen in coming months, we believe that the impact of Covid-19 will be largely absorbed through 2020 and that the global economy and affected societies will recover fairly quickly. In the meantime, we are likely to be able to purchase some outstanding businesses at very attractive prices. Market falls inevitably provide opportunity to the rational and long-term investor.

#### **Risk and Reward Profile**



These numbers rate how the Fund may perform and the risk of losing some or all of your investment. In general the potential for higher returns also implies a higher level of risk. However, the lowest category (1) does not mean a risk free investment.

This risk rating is based on historical data which may not be a reliable indication of the future risks and rewards of the fund. The risk rating of the fund may change over time.

Past performance is not a reliable indicator of future results. All investments are subject to risk and the value of shares and the income from them can fall as well as rise due to stock market and currency movements. You may not get back as much as you originally invested.

For further information please see the Risk and Reward section of the Key Investor Information Document (KIID).

### Important Information

This report is issued monthly by Montanaro Asset Management Limited (MAM), the fund manager, who is Authorised and Regulated in the UK by the Financial Conduct Authority (FCA). It may not be copied or distributed or otherwise made available to any recipient without the express written consent of MAM.

This material constitutes a financial promotion for the purposes of the Financial Services and Markets Act 2000 (the "Act"). The material included in this report has been prepared by MAM and is provided for information purposes only and does not constitute an invitation or offer to subscribe for or purchase shares in the Fund. Such investments can only be made by completing the application forms that accompany the Fund's Prospectus. MAM is not authorised to market directly to retail investors. Retail investors should seek independent financial advice before making any investment decisions.

Information and opinions presented in this material have been obtained or derived from sources believed by MAM to be reliable. MAM makes no representation as to their accuracy or completeness.

It is the responsibility of all users of this information to be informed and observe all applicable laws and regulations of any relevant jurisdictions where they reside.

