# GCP ASSET BACKED

# QUARTERLY FACTSHEET 30 JUNE 2019

## **OVERVIEW**

GCP Asset Backed Income Fund Limited ('GCP Asset Backed') is a Jersey-incorporated, closed-ended investment company whose shares are traded on the main market of the London Stock Exchange.

The Company's objective is to provide shareholders with regular, growing distributions and modest capital appreciation over the long term through investment in a diversified portfolio of loans secured against assets across a range of sectors predominantly in the UK.

### PERFORMANCE

## Cumulative performance to 30 June 2019

Total return	3m	6m	1y	2y	3у	Since launch
GCP Asset Backed	0.9%	4.9%	12.7%	15.2%	26.4%	28.9%

## Annual performance to 30 June 2019

Total return	Year to	Year to	Year to
	30 Jun 19	30 Jun 18	30 Jun 17
GCP Asset Backed	12.7%	2.2%	9.7%

Source: Bloomberg. Basis: Percentage growth, total return with net income reinvested. Past performance is not a quide to future performance.

## COMPANY UPDATE

### Portfolio

At 30 June 2019, the Company was exposed to a diversified portfolio of partially inflation and/or interest rate protected investments comprising 40 loans with an unaudited valuation of £421.2 million. The principal value of the loans was £419.0 million with a weight-adjusted average annualised interest rate of 8.1% and an average life across the portfolio of 6 years.

The Company committed £20.5 million to finance seven investments, two of which were new loans in the three-month period to 30 June 2019. The Valuation Agent made a downward revaluation of £0.6 million or 13bps of NAV against an existing loan, discussions are well advanced to dispose of this loan at or above the current book value.

# **Equity raises**

On 25 June 2019, the Company announced that it had received applications in respect of 60,317,181 new shares, raising gross proceeds of £63.3 million under a Placing of ordinary shares. The net proceeds of the Placing were used in part to repay £39.3 million drawn under the Company's revolving credit facility. The remaining proceeds will be utilised to take advantage of a pipeline of attractive investment opportunities.

**Company overview** 

Listing date 23 October 2015
SEDOL BYXX8B0/BYZX8G3
Registered number 119412
Ticker GABI
Financial year end 31 December

Ordinary share class

 Shares in issue
 440.9m

 Share price
 107.00p

 Market cap
 £471.7m

 NAV per share
 102.31p

 NAV
 £451.0m

 Share price premium to NAV
 4.6%

Ordinary share class NAV

Investment valuation £421.1m

Cash £69.5m

Borrowings -£39.3m

Current net liabilities -£0.3m

NAV £451.0m

**Dividend information** 

Dividend paid/declared<sup>2</sup> 6.15p <u>Dividend yield on share price</u> 5.7%

Other information

Ongoing charges percentage<sup>3</sup> 1.2%

<sup>2</sup>Dividends paid/declared in the twelve month period to 30 June 2019.

<sup>3</sup>Calculated in accordance with the AIC methodology





# QUARTERLY FACTSHEET 30 JUNE 2019

# INVESTMENT PORTFOLIO

Number of holdings

Principal value of holdings

Annualised interest rate

Average life

40

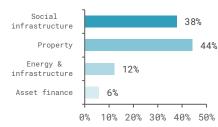
£419.0m

8.1%

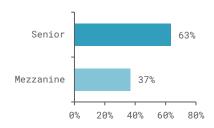
6yrs

# INVESTMENT PORTFOLIO - ANALYSIS

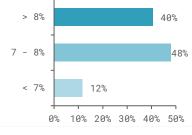
# Portfolio by Sector



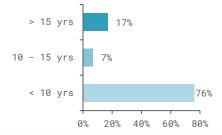
## Portfolio by Security



# Portfolio by Interest rate



### Portfolio by Term



## INVESTMENT PORTFOLIO - 10 LARGEST INVESTMENTS

Loan	Sector	Asset	% of total assets
Co-living Co 1	Property	Residential property	7.7%
Development Fin Co 6	Property	Residential property	6.1%
Bridging Co 2	Property	Residential property	5.6%
Student Accom 2	Social Infrastructure	Student accommodation	5.1%
Student Accom 3	Social Infrastructure	Student accommodation	4.3%
Bridging Co 1	Property	Residential property	4.1%
Student Accom 1	Social Infrastructure	Student accommodation	4.1%
Property Co 2	Social Infrastructure	Social housing	3.6%
Waste Infra. Co	Energy & Infrastructure	Material recovery facility	3.3%
Student Accom 4	Social Infrastructure	Student accommodation	3.2%

This Investor Report is provided for information purposes only and should not be relied on by any person in making an investment decision. Past performance is not a reliable indicator of future performance, and investors may not get back the original amount invested. The share price may be different to the net asset value and the value of the shares will fluctuate. Whilst it is the intention to achieve the investment objectives of the investment product, there can be no assurance that the objectives will be met. Any forecast, projection or target is indicative only and not guaranteed in any way, and any views expressed are those of Gravis Capital Management Ltd ("Gravis"). Gravis has used all reasonable endeavours to ensure the accuracy of information contained in this Investor Report, but it cannot guarantee the reliability, completeness or accuracy of such content. This Investor Report is a financial promotion and is not intended to be investment advice. It is issued and approved solely for the purpose of section 21(2)(b) of the Financial Services and Markets Act 2000 (as amended) by Gravis which is authorised and regulated by the Financial Conduct Authority. Gravis is registered in England (No: 10471852). Registered Office is 24 Savile Row, London, WTS 2ES.

### **The Company**

GCP Asset Backed Income Fund Ltd 12 Castle Street St. Helier Jersey JE2 3RT

### **Directors**

Alex Ohlsson (Chairman) Joanna Dentskevich Colin Huelin

## Investment Manager and AIFM<sup>4</sup>

Gravis Capital Management Ltd 24 Savile Row London W1S 2ES Telephone: 0203 405 8500

### **David Conlon**

david.conlon@graviscapital.com

### Dion Di Miceli

dion.dimiceli@graviscapital.com

Company Secretary and Administrator Apex Financial Services (Alternative Funds) Limited

**Advisers on English Law** Gowling WLG

Advisers on Jersey Law Carey Olsen

Auditor of the Company

PricewaterhouseCoopers LLP

**Corporate Broker**Cenkos Securities plc

Valuation Agent Mazars LLP

<sup>4</sup>Alternative Investment Fund Manager

