

JOHCM Global Opportunities Fund

Fund overview

- · Objective: to generate long-term capital and income growth through active management of a concentrated portfolio of global equities listed on developed and emerging stock markets
- A high conviction, benchmark-unconstrained stock picking fund
- The fund managers believe that stock markets consistently underestimate the value created by well-managed companies in growth niches that reinvest wisely to create sustainable, compounding



Return history

	1m	3m	1yr	3yr	5yr	10yr	SL	Annualised*
A GBP Class Benchmark Quartile**	0.97 0.75 2	3.20	7.16	32.94 39.74 2	80.79	- 1	69.60 48.68 1	14.64 13.37

Discrete 12 month performance to

	30.09.2019	30.09.2018	30.09.2017	30.09.2016	30.09.2015
A GBP Class	10.67	11.12	8.10	34.71	9.09

Past performance is no guarantee of future performance.

The value of an investment and the income from it can fall as well as rise as a result of market and currency fluctuations and you may not get back the amount originally invested. Investing in companies in emerging markets involves higher risk than investing in established economies or securities markets. Emerging Markets may have less stable legal and political systems, which could affect the safe-keeping or value of assets. The Fund's investment include shares in small-cap companies and these tend to be traded less frequently and in lower volumes than larger companies making them potentially less liquid and more volatile. The annual management charge is deducted from the capital of the Fund. This will increase the income from the Fund but may constrain or erode potential for capital growth. We recommend that you read the Prospectus and Key Investor Information Document available from the address overleaf or from our website. Information on how JOHCM handles personal data which it receives can be found in the JOHCM Privacy Statement on our website: www.johcm.com.

Source: JOHCM/MSCI Barra/Bloomberg, NAV of Share Class A in GBP, net income reinvested, net of fees. The A GBP Class was launched on 29 June 2012. Benchmark: MSCI AC World NR (12pm adjusted). Performance of other share classes may vary and is available on request.

*Annualised since launch. **Sector quartile ranking: IA Global, and Lipper Global Equity Global domiciled in the UK, offshore Ireland, or offshore Luxembourg.



Morningstar Overall Ratings and Morningstar Analyst Ratings are as at 31/08/2019.

A GBP Class

Fund details

Fund size GBP 449.86m Strategy size GBP 3.03bn Launch date 29 June 2012 **Benchmark** MSCI AC World NR

(12pm adjusted)

No. of holdings 34 **Domicile** Ireland **UCITS** Fund structure

Tax status UK reporting status GBP, EUR, USD Denominations 12pm Dublin time Valuation point

XD date 31-Dec Pay date 28-Feb

Total strategy assets updated quarterly and shown as at 30 June 2019.

Fund managers



Ben Leyland Senior Fund Manager

Ben has managed the Fund since launch. He joined JOHCM in 2006 and has 18 years of industry experience.



Robert Lancastle Senior Fund Manager

Robert has worked on the Fund since launch. He joined JOHCM in 2012 and has 11 years of industry experience.

Contact details

0845 450 1970 / 1972

+353 1613 1132

www.johcm.com Linked in



For retail clients Page 1 of 2

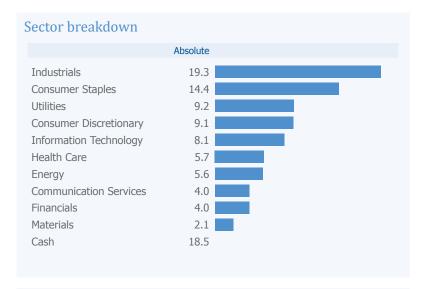


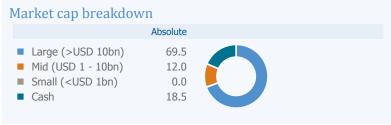
Portfolio analysis (%)

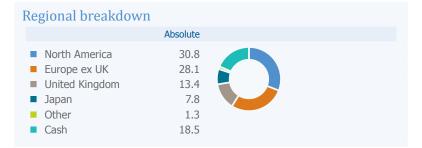
Top 20 holdings

1 0		
		Absolute
Enel		5.1
Philip Morris Intern	ational	4.8
Oracle		4.4
Raytheon		4.2
Sanofi		3.6
Ferguson		3.1
Galp Energia		3.1
Wärtsilä		3.0
Sugi		2.8
Safran		2.8
Compass		2.8
NTT		2.7
TJX Companies		2.5
PSEG		2.5
Shell		2.5
Henkel		2.5
TD Ameritrade		2.4
Nokian Tyres		2.3
Cognizant		2.3
Roche		2.1
Total		61.5

Data as at 30 September 2019







Source: JOHCM/MSCI Barra/Bloomberg. Benchmark: MSCI AC World NR (12pm adjusted). Please note that due to rounding breakdowns may not add to 100.00%.

Share class details (Further details on additional share classes are available on request)

	ISIN	SEDOL	Bloomberg	WKN	Initial charge	Annual charge	Ongoing charge	Minimum investment*
A GBP Class	IE00B89PQM59	B89PQM5	JOHGOSI	A1JZQJ	Up to 5%	0.75%	0.84%	£1,000
B GBP Class	IE00B89JT176	B89JT17	JOHGOSR	A1JZQK	Up to 5%	1.50%	1.58%	£1,000

Performance fee: 15% on excess if Fund outperforms benchmark, calculated daily. Any underperformance carried forward. Ongoing Charge is as at 30 September 2019.

Copyright © 2007-2019 Morningstar UK Limited. All Rights Reserved. The information contained herein: (1) is proprietary to Morningstar and/or its content providers; (2) may not be copied or distributed; and (3) is not warranted to be accurate, complete or timely. Neither Morningstar nor its content providers are responsible for any damages or losses arising from any use of this information. Past performance is no guarantee of future results.

FE Crown Rating. Ratings do not constitute investment advice offered by FE and should not be used as the sole basis for making any investment decision. All rights reserved. © 2019 FE.

Issued and approved in the UK by J O Hambro Capital Management Limited ("JOHCM") which is authorised and regulated by the Financial Conduct Authority. Registered office: Level 3, 1 St James's Market, London SW1Y 4AH.

Fact Sheet October 2019 Page 2 of 2

^{*}Other currency equivalents apply.