# GCP ASSET BACKED

# QUARTERLY FACTSHEET 31 MARCH 2018

#### **OVERVIEW**

GCP Asset Backed Income Fund Limited (the "Company") is a Jersey-incorporated, closed-ended investment company whose shares are traded on the main market of the London Stock Exchange. The Company invests in a diversified portfolio of loans secured against assets across a range of sectors predominately in the  $UK^1$ .

#### **PERFORMANCE**



Source: Bloomberg. Past performance is not a guide to future performance.

# COMPANY UPDATE

#### Portfolio

At 31 March 2018, the Company was exposed to a diversified portfolio of partially inflation and/or interest rate protected investments comprising 33 loans with an unaudited valuation of £293.2 million. The principal value of the loans was £291.2 million with a weight-adjusted average annualised interest rate of 8.1% and an average life across the portfolio of 9 years. In the three-month period to 31 March 2018, the Company committed £34.1 million to finance 7 investments.

#### C Share conversion

On 16 April 2018, the Company issued c. 73.4 million new ordinary shares arising on the conversion of the C shares issued pursuant to its £75 million C share issue in October 2017. On the basis of the conversion ratio, a holder of 1,000 C shares received 978 ordinary shares.

#### Publications

On 26 April 2018, the Company published its annual report and financial statements for the year ended 31 December 2017, which can be accessed via the Company's website. The Company's March dividend and the 2018 scrip circular have also been published and are available to view on the Company's website.

<sup>1</sup>Investments are made through the Company's wholly owned subsidiaries, GCP Asset Backed Income (UK) Limited and GABI GS Limited.

#### Company overview

Listing date 23 October 2015
SEDOL BYXX8B0/BYZX8G3
Registered number 119412
Ticker GABI
Financial year end 31 December

### Ordinary share class

 Shares in issue
 243.2m

 Share price
 102.50p

 Market cap
 £249.3m

 NAV per share
 101.49p

 NAV
 £246.8m

 Share price premium to NAV
 1.0%

# Ordinary share class NAV

Investments £237.1m Cash £6.8m Current net liabilities -£2.9m NAV £246.8m

#### C share class

 Shares in issue
 75.0m

 Share price
 100.00p

 Market cap
 £75.0m

 NAV per share
 99.33p

 NAV
 £74.5m

 Share price premium to NAV
 0.7%

# Dividend information

Dividend paid/declared<sup>2</sup> 6.075p Dividend yield on share price 5.9%

#### Other information

Ongoing charges percentage<sup>3</sup> 1.2%

<sup>2</sup>Dividends paid/declared in the twelve month period to 31 March 2018.

Calculated in accordance with the AIC

Publication date: 27 April 2018





# QUARTERLY FACTSHEET 31 MARCH 2018

### INVESTMENT PORTFOLIO

Number of Principal value of holdings holdings

Annualised

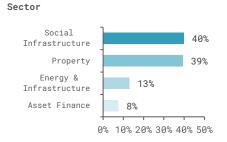
Average life

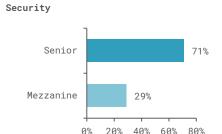
33 £291.2m

8.1%

9yrs

### INVESTMENT PORTFOLIO - ANALYSIS

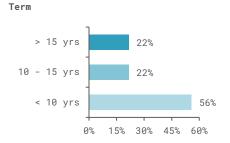




# 

0% 10% 20% 30% 40% 50%

Interest rate



#### INVESTMENT PORTFOLIO - 10 LARGEST INVESTMENTS

Loan	Sector	Asset	% of total assets
Co-living Co 1	Property	Residential property	7.6%
Bridging Co 1	Property	Residential property	6.7%
Student Accom 1	Social Infrastructure	Student accommodation	5.9%
Student Accom 3	Social Infrastructure	Student accommodation	5.4%
Waste Infra. Co	Energy & Infrastructure	Material recovery facility	4.8%
Student Accom 2	Social Infrastructure	Student accommodation	4.6%
Boiler Co	Asset Finance	Domestic boilers	4.5%
Property Co	Social Infrastructure	Social housing	4.4%
Bridging Co 2	Property	Residential property	4.3%
Care Homes Co 2	Social Infrastructure	Care home	4.3%

This Investor Report is intended for information purposes only and does not constitute an offer or solicitation for the purchase or sale of any investment or financial instrument in the Company and should not be relied on by any person for making an investment decision. Any forecast, projection or target is indicative only and not guaranteed in any way, and any views expressed in this Report are those of the Investment Manager do not constitute investment advice, and may be subject to change without notice. Past performance is not a reliable indicator of future performance, and investors may not get back the original amount invested. Whilst the Investment Manager has used all reasonable endeavours to ensure the accuracy of information contained in this Report, it cannot guarantee the reliability, completeness or accuracy of such content. Neither the Investment Manager nor the Company accepts any liability whatsoever for any loss (whether direct or indirect) arising from any use of this Report or its contents. The Company is a Jersey collective investment fund regulated by the Jersey Financial Services Commission. Gravis Capital Management Limited is authorised and regulated by the FCA, registered in England (Registered Number: 10471852). Registered Office: Munro House, Portsmouth Road, Cobham, KT11 1PP United Kingdom.

#### The Company

GCP Asset Backed Income Fund Ltd 12 Castle Street St. Helier

#### Directors

Alex Ohlsson (Chairman) Joanna Dentskevich Colin Huelin

# Depositary

Link Corporate Services (Jersey) Limited

Advisers on English Law Gowling WLG

Advisers on Jersey Law

Auditor of the Company
PricewaterhouseCoopers IIP

Corporate Broker
Cenkos Securities plc

**Valuation Agent**Mazars LLP

Investment Manager and AIFM<sup>4</sup>
Gravis Capital Management Ltd
24 Savile Row
London W1S 2ES

Telephone: 0203 405 8500

# David Conlon

david.conlon@graviscapital.com

# Philip Kent

philip.kent@graviscapital.com

#### Dion Di Miceli

dion.dimiceli@graviscapital.com

<sup>4</sup>Alternative Investment Fund Manager

