### BlackRock UK Fund Class D DIST GBP

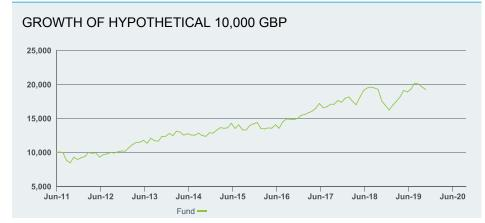
#### **OCTOBER 2019 FACTSHEET**

Unless otherwise stated, Performance, Portfolio Breakdowns and Net Asset information as at: 31-Oct-2019. All other data as at 08-Nov-2019.

For Investors in the UK. Investors should read the Key Investor Information Document and Prospectus prior to investing.

#### **FUND OVERVIEW**

The Fund aims to provide a return on your investment (generated through an increase in the value of the assets held by the Fund) over the long term (5 years or more). The Fund invests at least 70% of its total assets in the equity securities (e.g. shares) of larger companies (e.g. the top 350-400 companies by market capitalisation) (market capitalisation is the share price of the company multiplied by the number of shares issued) incorporated or listed on a stock exchange in the United Kingdom. The Fund has the flexibility to invest outside of the asset class set out above



Unit Class performance displayed in British Pound. Source: BlackRock. Performance is shown on a bid to bid price basis, with net income reinvested, net of fees. **Past performance is not a reliable indicator of current or future performance.** 

#### 12 MONTH PERFORMANCE PERIODS - TO LAST QUARTER END

	30/9/2014- 30/9/2015	30/9/2015- 30/9/2016	30/9/2016- 30/9/2017	30/9/2017- 30/9/2018	30/9/2018- 30/9/2019	2018 Calendar Year
Share Class	6.48%	11.89%	14.80%	12.84%	1.81%	-9.72%

The figures shown relate to past performance. Past performance is not a reliable indicator of current or future results and should not be the sole factor of consideration when selecting a product or strategy. Unit Class performance is calculated using bid prices, with income reinvested, in British Pound, net of fees. Source: BlackRock.

#### **CUMULATIVE & ANNUALISED PERFORMANCE**

	Cumulative (%)					Annualised (% p.a.)		
	1m	3m	6m	YTD	1 Year	3 Years	5 Years	Since Inception
Share Class	-1.94%	-4.69%	0.73%	18.53%	9.63%	9.07%	9.25%	8.12%

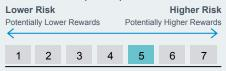
The figures shown relate to past performance. Past performance is not a reliable indicator of current or future performance and should not be the sole factor of consideration when selecting a product or strategy. Share Class and Benchmark performance displayed in GBP, hedged fund benchmark performance is displayed in GBP. Performance is shown on a Net Asset Value (NAV) basis, with gross income reinvested where applicable. The return of your investment may increase or decrease as a result of currency fluctuations if your investment is made in a currency other than that used in the past performance calculation. Source: BlackRock

**Key Risks:** The value of your investment and the income from it will vary and your initial investment amount is not guaranteed.

## **BLACKROCK®**

Capital at risk. All financial investments involve an element of risk. Therefore, the value of your investment and the income from it will vary and your initial investment amount cannot be quaranteed.

# SYNTHETIC RISK & REWARD INDICATOR (SRRI)



#### **KEY FACTS**

Equity
UK All Companies
UK Large-Cap Equity
22-Nov-1993
10-Jun-2011
GBP
GBP
509.58 GBP
United Kingdom
UCITS
GB00B586CB96
MRCMGDI
Daily
100,000 GBP

#### PORTFOLIO MANAGER(S)

Nicholas Little

#### TOP HOLDINGS (%) ASTRAZENECA PLC 5.89 RELX PLC 5.51 UNILEVER PLC 4.54 DIAGEO PLC 4.39 NEXT PLC 4.05 RIO TINTO PLC 3.60 SMITH & NEPHEW PLC 3.41 ROYAL DUTCH SHELL PLC 3.37 SSP GROUP PLC 3.33 LONDON STOCK EXCHANGE GROUP PLC 3.29 **Total of Portfolio** 41.38

Holdings subject to change

#### **RATINGS**

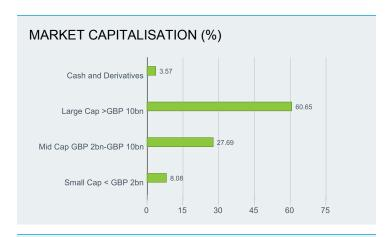




SECTOR BREAKDOWN (%)	
	Fund
Consumer Services	27.94
Financials	16.18
Consumer Goods	13.65
Health Care	10.96
Industrials	8.86
Technology	8.22
Basic Materials	5.33
Oil & Gas	5.29
Cash and/or Derivatives	3.57
Utilities	0.00
Fund Holdings	0.00
Telecommunications	0.00
	The second secon

Negative weightings may result from specific circumstances (including timing differences between trade and settlement dates of securities purchased by the funds) and/or the use of certain financial instruments, including derivatives, which may be used to gain or reduce market exposure and/or risk management. Allocations are subject to change.

FEES AND CHARGES	
Max Initial Charge	0.00%
Exit Fee	0.00%
Ongoing Charge	0.92%
Performance Fee	0.00%



#### DEALING INFORMATION

Settlement **Dealing Frequency** 

Trade Date + 3 days Daily, forward pricing basis

#### **GLOSSARY**

Market Capitalisation: is the total value of the shares issued by a company which trades on the stock exchange.

Ongoing Charge: is a figure representing all annual charges and other payments taken from the fund.

Price to Book Ratio: represents the ratio of the current closing price of the share to the latest quarter's book value per share.

Price to Earnings (TTM) Ratio: represents the ratio of the market price per share of a company to the company's earnings per share for a twelve-month period (usually the last 12 months or trailing twelve months (TTM)).

Quartile Rank: categorises a fund into four equal bands based on their performance over a specified period within the relevant Morningstar's sector. The top or first quartile contains the top 25% of funds, through to the bottom or 4th quartile which contains the bottom 25% of funds.

SRRI: is a value based on the volatility of the fund, which gives an indication of the overall risk and reward profile of the Fund.

Performance Fee: is charged on any returns that, subject to a High Water Mark, the Fund achieves above it's performance fee benchmark. Please refer to the Prospectus for further information.

0800 44 55 22



#### IMPORTANT INFORMATION:

BlackRock have not considered the suitability of this investment against your individual needs and risk tolerance. To ensure you understand whether our product is suitable, pleaseread the Key Investor Information Document. Any decision to invest must be based solely on the information contained in the Company's Prospectus, Key Investor InformationDocument and the latest half-yearly report and unaudited accounts and/or annual report and audited accounts. Investors should read the fund specific risks in the Key InvestorInformation Document and the Company's Prospectus. We strongly recommend you seek independent professional advice prior to investing. If, after reading this factsheet, youhave any questions or would like any additional information please contact your financial adviser or speak to our Investor Services Team on 0800 445522.

Issued by BlackRockInvestment Management (UK) Limited (authorised and regulated by the Financial Conduct Authority). Registered office: 12 Throgmorton Avenue, London, EC2N 2DL. Registered in England No. 2020394. Tel: 020 7743 3000. For your protection, telephone calls are usually recorded. BlackRock is a trading name of BlackRock Investment Management (UK)Limited. © 2019 BlackRock, Inc. All Rights reserved. BLACKROCK, BLACKROCK SOLUTIONS, iSHARES, SO WHAT DO I DO WITH MY MONEY, INVESTING FOR A NEWWORLD, and BUILT FOR THESE TIMES are registered and unregistered trademarks of BlackRock, Inc. or its subsidiaries in the United States and elsewhere. All other trademarks are those of their respective owners.

BLACKROCK®