MirAlt Sicav Diversified - I (CHF)





31 August 2017

Objective & Strategy

MirAlt Diversified is a diversified fund of hedge funds.

The fund provides investors with exposure to a variety of strategies and geographic regions, coupled with reduced volatility, and offers monthly liquidity.

The fund's assets are invested with approximately 15 to 25 managers selected for their talent, experience, track record, integrity and the complementarity of their investment styles and assets. The fund's objective is to produce superior risk-adjusted long term capital appreciation with participation in up-markets, as well as enhanced capital protection in down-markets.

Between the inception date and the end of June 2012, the benchmark was MSCI World Price Index; as of July 2012, the benchmark is HFRX Global Hedge Fund Index.

Investment Manager

Mirabaud is internationally recognized as one of the pioneers in the alternative investment fund industry with over thirty years of experience. Through the co-management of one of the largest multi-manager funds in Europe, as well as its advisory function in several other funds of funds, Mirabaud has extensive experience in European and international manager selection.

Monthly and Yearly Performances (%)

	Jan	Feb	Mar	Δnr	May	Jun	Iul	Aug	Sep	Oct	Nov	Dec	Year
Fund 2017	-0.25	0.49	-0.65	0.00	0.29	-0.24	-0.11	0.05	JUP				-0.41
Benchmark	0.29	0.94	-0.21	0.22	0.03	-0.04	0.69	0.08					2.01
Fund 2016	-1.32	-0.26	-0.13	0.48	0.40	-0.09	0.26	0.64	0.22	-0.56	1.31	0.65	1.60
Benchmark	-3.03	-0.42	1.00	0.22	0.31	0.01	1.17	0.02	0.31	-0.79	0.69	0.57	-0.01
Fund 2015	-0.22	1.03	0.64	-0.37	0.61	-1.13	-0.69	-1.67	-2.18	-0.19	-0.85	-0.95	-5.86
Benchmark	-0.36	1.90	0.19	0.02	0.14	-1.37	-0.23	-2.34	-2.21	1.33	-0.86	-1.56	-5.31
Fund 2014	-0.32	1.23	-0.42	-0.40	1.14	0.95	-0.33	0.40	-0.19	-0.53	0.86	-0.44	1.95
Benchmark	-0.29	1.50	-0.20	-0.84	0.39	0.86	-0.95	1.06	-0.88	-1.40	0.29	-0.85	-1.34
Fund 2013	1.63	0.21	0.85	0.79	1.10	-0.65	0.55	-0.19	0.73	0.71	0.82	1.00	7.80
Benchmark	1.87	0.42	0.66	0.56	0.72	-1.35	0.93	-0.91	0.91	1.16	0.51	0.48	6.10
Fund 2012	1.04	0.88	0.48	-0.14	-0.46	-0.26	0.21	0.35	0.53	0.01	0.28	1.01	3.99
Benchmark	1.62	1.34	-0.07	0.07	-1.81	-0.35	0.46	0.41	0.34	-0.58	0.39	0.85	2.65

Comparative Performance (since inception)



Classification

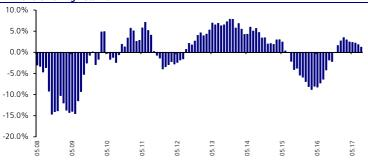
Asset type	Multi-Manager - Alternative
Region	Global
Style	Multi - Strategy

Fund Facts

NAV	91.97
Share Class Currency	CHF
Share Class Inception Date	31.05.2007
Registration	CH / ES / FR / UK / IT / LU
Quotation	Monthly Last Business Day
Domicile	Luxembourg
ISIN / Bloomberg	LU0304586729 / MIRLTIC LX
Valoren / WKN	3127655 / A1JKJY
Lipper ID	65145009
Target Clients	Institutionals
Subscription / Redemption	Monthly / Monthly
Subscription:Notice/Settlement	5 Business Days / 3 Business Days
Redemption:Notice/Settlement	45 Calendar Days / 15 Business Days
Mgmt. Fee	0.75%
Minimum Investment	1'000'000 USD
Fund Size (in Share Class Ccy)	20.04 million CHF
Fund Legal Type	SICAV
Legal Status	Open-ended
Dividends distribution policy	Capitalised
Benchmark	HFRX Global Hedge Fund CHF

Statistics	Fund (%)	Index (%)
Last Month Return	0.05	0.08
Last 3 Months Return	-0.29	0.73
YTD Return	-0.41	2.01
Return since inception	-8.03	-19.60
Annualized Return (since inception)	-0.81	-2.11
Annualized Volatility (since inception)	4.38	5.92
Tracking Error (since inception)	3.72	
Sharpe Ratio (since inception)	-0.24	
Information Ratio (since inception)	0.35	
Alpha (since inception)	0.32	
Beta (since inception)	0.58	
Correlation (since inception)	0.79	

12 Months Rolling Returns



Cumulative Returns (%)



Dieke

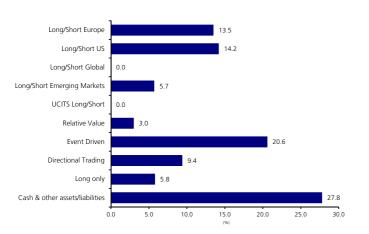
The fund will invest in hedge funds that may implement leveraged, illiquid and/or complex strategies and therefore be exposed to higher operational risks and sharp valuation changes. Hedge funds are subject to market, interest rate, credit, default, volatility and currency risks that won't be hedged. The fund liquidity will be affected by the liquidity of the underlying funds, this may cause delays when facing large redemptions if the underlying scheme don't redeem the required assets in due time. A concentrated portfolio could limit the underlying investment manager diversification and may result in higher volatility. The underlying funds targeted may invest in emerging markets or lower rated debt instruments that may be more volatile well established markets or higher rated instruments. The fund may invest beyond its primary universe which may result in additional risks. Currency forwards will be used to reduce the currency risk generated by investments in share-classes or instruments that are not denominated in the fund base currency. The effectiveness of that hedging process will be subject to counterparty and operational risk. Cash placed in time deposits or money market funds are exposed to their issuer default risk.

MirAlt Sicav Diversified - I (CHF)

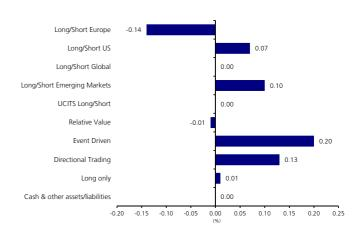


31 August 2017

Allocation by Strategy



Performance Contribution (Monthly)



MirAlt Sicav Diversified - I (CHF)

Top Holdings

40.4% of the Portfolio

Name		Weight (%)
Empyrean Capital	Overseas Fund Ltd	10.7
Amber Equity Fund	1	8.8
Luminus Energy Pa	ortners	8.4
Starboard Value a	nd Opportunity Fund	6.3
Pharo Trading Fun	d	6.2

■ MirAlt Sicav Diversified - I (CHF)

Fund Information

Fund Inception Date	31.01.2006
Management Company	Mirabaud Asset Management (Europe) S.A.
Custodian	Pictet & Cie (Europe) SA
Auditor	Ernst & Young Luxembourg
Transfer Agent	FundPartner Solutions (Europe) SA
Promoter(s)	Mirabaud Asset Management (Suisse) S.A.
Administrator	FundPartner Solutions (Europe) SA

Representative (Switzerland): Mirabaud Asset Management (Suisse) SA,29 bd. Georges-Favon, 1204 Geneva Payment Agent (Switzerland): Mirabaud & Cie SA, 29 bd. Georges-Favon, 1204 Geneva For additional information, please contact marketing@mirabaud-am.com.

Information per Share Class

Name	NAV	CCY	ISIN
MirAlt Sicav Diversified - I (CHF)	91.97	CHF	LU0304586729
MirAlt Sicav Diversified - A (CHF)	92.56	CHF	LU0238241169
MirAlt Sicav Diversified - A (EUR)	101.94	EUR	LU0238240435
MirAlt Sicav Diversified - A (USD)	110.64	USD	LU0238236839

" - " = Share class not active

This document contains information concerning collective investment schemes (hereinafter "funds") that are only available for distribution in the countries where these funds have been registered. This document is for the exclusive use of the individual to whom it has been given and may not be either copied or transferred to third parties. In addition, this document is not intended for any person who is a citizen or resident of any jurisdiction where the publication, distribution or use of the information contained herein would be subject to any restrictions or limitations. The contents of this document are for information purposes only and shall not be construed as an offer or a recommendation to subscribe fund units or shares, or to invest in any other financial instrument. The information contained in this document has been drawn from sources deemed reliable. However, the accuracy or completeness of the information contained in this document cannot be guaranteed, and some figures are only estimates. Past performance is not indicative or a guarantee of future returns. Performance figures are calculated on a NAV basis, taking into account dividends, if any, but not subscription and redemption fees that might be levied. Fund values can rise as well as fall, and investor losses may equal or exceed original investment. Before investing in any fund mentioned in this document, the investor should consult the latest versions of the legal documents pertaining to such funds and in particular the prospectus, which describes the risks related to the funds. Moreover every investor is recommended to seek legal and fiscal advice before taking any investment decision. The Prospectus, the Articles of Association as well as the Annual Reports of the Fund may be obtained free of charge with the Representative Agent in Switzerland - Mirabaud Asset Management (Switzerland) Ltd, 29, boulevard Georges-Favon, 1204 Geneva.

Source for all data and charts (if not indicated otherwise): Mirabaud Asset Management. Source for ratings (if displayed): Morningstar.