Fidelity Institutional Liquidity Fund PLC (EUR)

31 October 2015

Moody's Aaa-mf & AAAm S&P

Same day liquidity

Competitive returns

Excellent customer service

Fund Objective

The Fidelity Institutional Liquidity Fund PLC has four existing funds: The USD Fund, the Sterling Fund, the Euro Fund and the CAD Fund ("the Fund"). Each Fund's investment objective is to invest in a diversified range of short-term instruments with the aim of maintaining capital value and liquidity whilst producing a return to the investor in line with money market rates. The weighted average maturity is expected not to exceed 60 days.

Fund Facts

Fund Size: € 1390.6 m

Rating: Moody's Aaa-mf & AAAm S&P

Domicile: Dublin, Ireland

Base Currency: EUR
Launch Date: 27/11/1995
Fund 30-Day Yield: -0.07
7-day Euro LIBID: -0.29
Weighted Average Maturity: 45

Dealing Frequency: Daily dealing. Single priced (NAV)

Dealing Cut-off: 13.30** Irish Time

Type of Units: Accumulating / Flex Distributing

Minimum Investment: EUR 100,000
Subsequent Investments: EUR 10,000
Annual Management Charge:* 15bps

ISIN:* IE0003323494 (Acc)

IE0003323502 (Flex Dist)

Bloomberg:* FIDEUAC (Acc)

FIDEUAD (Flex Dist)

Market Index: Rolling 7-day Euro LIBID

Market Index is for comparative purposes only unless specifically referenced in the fund objective.

Maturity Profile (%)

Days	O/N	≤7	≤30	≤90	≤180	≤365	365+	Total
%	15.3	4.7	31.7	34.1	14.1	0.0	0.0	100.0

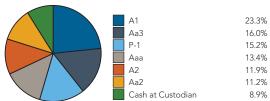
Asset Breakdown



Credit Breakdown

Total

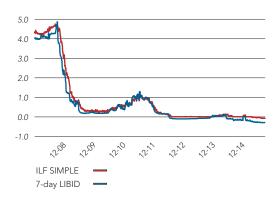
Credit breakdown



Total 100%

100%

Yield Comparison Since 31 January 2008



Annualised Performance (%)

	Nov 14	Dec 14	Jan 15	Feb 15	Mar 15	Apr 15	May 15	Jun 15	Jul 15	Aug 15	Sep 15	Oct 15
Fund	0.01	0.01	0.01	0.01	0.01	-0.01	-0.02	-0.03	-0.03	-0.06	-0.07	-0.08
Market Index	0.00	0.00	0.00	0.00	0.00	0.00	0.00	0.00	0.00	0.00	0.00	0.00
EONIA	-0.01	-0.04	-0.05	-0.04	-0.05	-0.08	-0.10	-0.13	-0.12	-0.12	-0.14	-0.13

Monthly annualised performance and yields quoted are net of fees.

Past performance is not a guide to the future

Source: FFMIL 31.10.15

Index source: RIMES 31.10.15

*Figures quoted are for the A Share Class only.

Performance figures net of fees for all share classes can be found on www.fidelityilf.com Due to systems rounding, pie charts may display immaterial variances

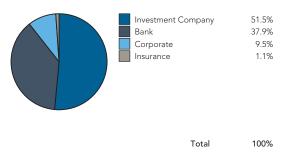


^{**}EUR trade instructions received in good order prior to 11:00 Irish Time will generally be processed on a best efforts basis for our intra day cut-off of 11:00 Irish Time.

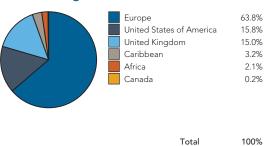
Fidelity Institutional Liquidity Fund PLC (EUR)

31 October 2015

Investor Breakdown



Investor Regional Breakdown



Source: FFMIL 31 October 2015 Source: FFMIL 31 October 2015

Contact Details

CRM Team

+353-1 614-1204/1205

fil-dublincrm@fil.com

For further information please view www.fidelityilf.com

Portfolio Manager

Tim Foster

- Joined Fidelity in 2003
- CFA charter holder
- Masters of Natural Sciences
- Certificate in Quantitative Finance

This document, including the information in it, is intended only for investment professionals to whom it may lawfully be distributed and should not be passed to private investors. This document may not be reproduced or circulated without prior permission. FIL Limited was established over 40 years ago and provides asset management services to investors outside North America. Reference to 'Fidelity' means FIL Limited and its respective subsidiaries form the global investment management organisation that is commonly referred to as Fidelity International. Fidelity International only gives information on its own products and does not provide investment advice based on individual circumstances. No statements or representations made in this document are legally binding on Fidelity International. Unless otherwise stated herein all data is sourced by and the views expressed are those of Fidelity International. The information herein is accurate as of the date of issue and may no longer be current and may have already been acted upon by Fidelity International. Any service, security, investment, fund or product outlined herein may not be available to or suitable for you, and may not be available in your jurisdiction. It is your responsibility to ensure that any service, security, investment, fund or product outlined herein may not be available in your jurisdiction in any jurisdiction in any jurisdiction in which to make such an offer or solicitation would be unlawful and should not be relied upon by persons who do not have professional experience of participating in such offers. Reference in this document to specific securities should not be construed as a recommendation to buy or sell these securities, but is included for the purposes of illustration only. Past performance is not a reliable indicator of future results. The value of investments and the level of income from them may go down as well as up and an investor may not get back the amount invested. Returns may increase or decrease as a result of currency fluctuati

