

Risk pro	ofile (SRF	김) <sup>1)</sup>				
1	2	3	4	5	6	7

# CS (Lux) Global Energy Winners Equity Fund

a subfund of CS Investment Funds 5 - Class B USD

#### Investment policy

This sector-based equity fund invests mainly in companies engaged in energy production, transportation, transmission, distribution, and conservation, as well as suppliers of goods and services to the sector. The breadth, complexity and cyclicality create opportunities for patient investors. Given the currently massive change in the sector, the fund defines themes that should drive individual companies and then tries to pick early winners. The objective is to provide long-term capital appreciation. Investment decisions are based primarily on bottom-up fundamental research. The benchmark is used to measure performance but does not determine security selection.

#### **Fund facts**

Fund manager	Thomas Amrein
Fund manager since	01.05.2014
Location	Zürich
Fund domicile	Luxembourg
Fund currency	USD
Close of financial year	30. Sep
Total net assets (in millions)	54.69
Inception date of share class	28.02.2006
Management fee in % p.a.	1.92
TER (as of 30.09.2016) in %	2.28
Benchmark (BM) MSCI W	orld Energy (NR)
Swinging single pricing (SSP) 3)	Yes

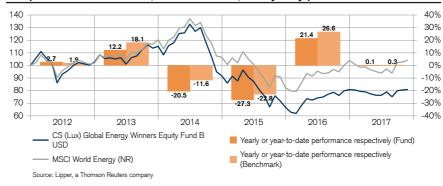
Unit Class	Category B (capital growth)
Unit class currency	USD
ISIN number	LU0240067867
Bloomberg ticker	CLAEEFB LX
Net Asset Value	82.03
Redemptions	Daily
Sales registration:	
Austria, France, Germany, It	aly, Liechtenstein,
Luxembourg Singapore Spai	in Switzerland

<sup>3)</sup> For more details, please refer to the relevant chapter "Net Asset Value" of the Fund's prospectus.

# **Fund Statistics**

	3 years	5 years
Annualised volatility in %	19.13	18.48
Information ratio	-0.69	-0.84
Tracking Error (Ex post)	6.28	5.83
Beta	1.03	1.08

## Net performance in USD (rebased to 100) and yearly performance 2)



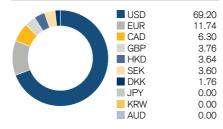
# Net performance in USD 2)

	1 month	3 months	YTD	1 year	3 years	5 years
Fund	0.45	7.74	0.09	1.32	-14.82	-19.21
Benchmark	1.53	10.99	0.29	3.93	-3.04	3.12

#### Sectors in %

	Fund
Energy	72.81
Industrials	16.42
Utilities	5.71
Financials	2.26
Materials	2.09
Cash/Cash Equivalents	0.28
Others	0.43

#### Currencies in %



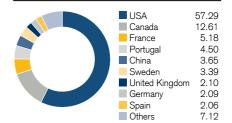
#### **Significant Transactions**

Purchases	Sales
-	PTT GLOBAL CHEMICAL For
-	US SILICA HOLDINGS
-	CABOT OIL & GAS
-	DIAMONDBACK ENERGY
-	CONCHO RESOURCES

### Number of holdings

Fund	40

# Countries in %



#### Top 10 holdings in %

Acuity Brands	5.32
Total SA	5.16
US Silica Holdings	4.85
Diamondback Energy Inc	4.59
Galp Energia	4.49
Andeavor	4.43
Suncor Energy	3.94
Pattern Energy Group	3.66
China Petrol & Chem.	3.64
Lundin Petroleum	3.38
Total	43.46

<sup>1)</sup> The calculation of the risk indicator is based on the CESR/10-673 Directive. The risk indicator is based on historic and partly simulated data; it cannot be used to predict future developments. The classification of the Fund may change in future and does not represent a guarantee. A classification into category 1 is not a risk-free investment either.

<sup>2)</sup> Historical performance indications and financial market scenarios are not reliable indicators of future performance. The performance data do not take into account the commissions and costs incurred on the issue and redemption of fund units.

The disclaimer mentioned at the end of this document also applies to this page.

#### Contact

CREDIT SUISSE AG Sucursal en España Calle Ayala 42 28001 Madrid/Spain

Tel +34 91 791 60 00 Fax +34 91 791 60 10

This document has been prepared by Credit Suisse AG and/or one of its affiliates (hereafter "CS") with the greatest of care and to the best of its knowledge and belief. However, CS provides no guarantee with regard to its content and completeness, and does not accept any liability for losses which might arise from making use of this information. The opinions expressed in this document are those of CS at the time of writing and are subject to change at any time without notice. Unless stated otherwise, all figures are unaudited. This document is provided for information purposes only and is for the exclusive use of the recipient. It does not constitute an offer or recommendation to buy or sell financial instruments or banking services and does not release the recipient from exercising his/her own judgment. In particular, the recipient is advised to check that the information provided is in line with his/her own circumstances with regard to any legal, regulatory, tax or other consequence, with the help of a professional advisor if necessary. This document not are not be reproduced in part or in full without the written permission of CS. Neither this document nor any copy thereof may be sent, taken into or distributed in the United States or to any US person (within the meaning of Regulation S of the US Securities Act of 1993 in its current form). It is not intended for persons who, due to their nationality or place of residence, are not permitted access to such information under local law. Every investment involves risk, especially with regard to fluctuations in value and return. Investments in foreign currencies entail the additional risk that the foreign currency might lose value against the investor's reference currency. Weither historical currency might lose value against the investor's reference currency. Weither historical currency in or future performance indicators and financial market scenarios are guarantee for current or future performance. Performance indicators do not take account of commissions levie

Copyright © 2017 Credit Suisse Group AG and/or its affiliates. All rights reserved