## Fidelity Institutional Liquidity Fund PLC (USD)

### 31 October 2015

Moody's Aaa-mf & AAAm S&P

Same day liquidity

Competitive returns

Excellent customer service

#### **Fund Objective**

The Fidelity Institutional Liquidity Fund PLC has four existing funds: The USD Fund, the Sterling Fund, the Euro Fund and the CAD Fund ("the Fund"). Each Fund's investment objective is to invest in a diversified range of short-term instruments with the aim of maintaining capital value and liquidity whilst producing a return to the investor in line with money market rates. The weighted average maturity is expected not to exceed 60 days.

#### **Fund Facts**

Fund Size:	\$ 3801.9 m
Rating:	Moody's Aaa-mf & AAAm S&P
Domicile:	Dublin, Ireland
Base Currency:	USD
Launch Date:	30/11/1995
Fund 30-Day Yield:	0.13
7-day LIBID:	0.03
Weighted Average Maturity:	42
Dealing Frequency:	Daily dealing. Single priced (NAV)
Dealing Cut-off:	21.00** Irish Time
Type of Units:	Accumulating / Flex Distributing
Minimum Investment:	USD 100,000
Subsequent Investments:	USD 10,000
Annual Management Charge:*	15bps
ISIN:*	IE0003323619 (Acc)
	IE0003323726 (Flex Dist)
Bloomberg:*	FIDUSAC (Acc)
	FIDUSAD (Flex Dist)

\*\*USD trade instructions received in good order prior to 11:00 Irish Time and 15:00 Irish Time will generally be processed on a best efforts basis for our intraday cut-off of 11:00 Irish Time and 15:00 Irish Time respectively.

Market Index: Rolling 7-day LIBID

Market Index is for comparative purposes only unless specifically referenced in the fund objective.

#### Maturity Profile (%)

Days	O/N	≤7	≤30	≤90	≤180	≤365	365+ Total
%	18.2	5.4	10.9	65.5	0.0	0.0	0.0 100.0

#### Annualised Performance (%)

	Nov 14	Dec 14	Jan 15	Feb 15	Mar 15	Apr 15	May 15	Jun 15	Jul 15	Aug 15	Sep	Oct 15
Fund	0.06	0.07	0.08	0.09	0.09	0.09	0.10	0.10	0.12	0.08	0.09	0.13
Market Index	0.00	0.01	0.01	0.01	0.02	0.02	0.02	0.02	0.02	0.03	0.03	0.03

Monthly annualised performance and yields quoted are net of fees. Past performance is not a guide to the future

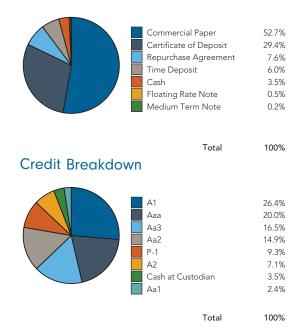
Source: FFMIL 31.10.15

Index source: RIMES 31.10.15

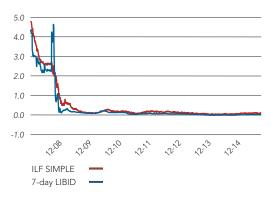
\*Figures quoted are for the A Share Class only.

Performance figures net of fees for all share classes can be found on www.fidelityilf.com Due to systems rounding, pie charts may display immaterial variances

#### Asset Breakdown



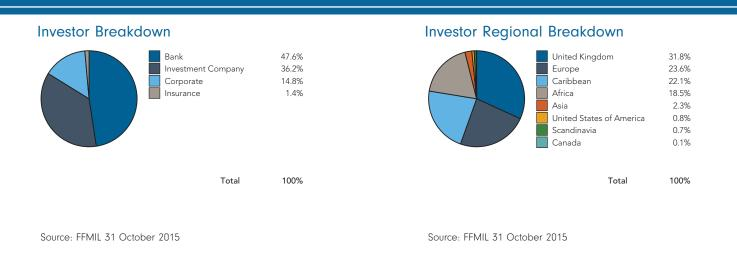
#### Yield Comparison Since 31 January 2008





# Fidelity Institutional Liquidity Fund PLC (USD)

## 31 October 2015



#### **Contact Details**

CRM Team +353-1 614-1204/1205 fil-dublincrm@fil.com For further information please view www.fidelityilf.com

#### Portfolio Manager

#### Tim Foster

- Joined Fidelity in 2003
- CFA charter holder
- Masters of Natural Sciences
- Certificate in Quantitative Finance

This document, including the information in it, is intended only for investment professionals to whom it may lawfully be distributed and should not be passed to private investors. This document may not be reproduced or circulated without prior permission. FLL Limited was established over 40 years ago and provides asset management services to investors outside North America. Reference to 'Fidelity' International in its own products and does not provide investment advice based on individual circumstances. No statements or representations made in this document are legally binding on Fidelity International. Unless otherwise stated herein all data is sourced by and the views expressed are those of Fidelity International. The information herein is accurate as of the date of issue and may no longer be current and may have already been acted upon by Fidelity International. Any service, security, investment, fund or product outlined herein may not be available in your jurisdiction. It is your responsibility to ensure that any service, security, investment, fund or product outlined is available in your jurisdiction before any approach is made regarding that service, security, investment and be only or sell these securities, but is included for the purposes of illustration only. Past performance is not a reliable indicator of future results. The value of investments and the level of income from them may go down as well as up and an investor may not get back the amount invested. Returns may increase or decrease as a result of currency fluctuations. Fidelity fund plc (the "Company") is an open-ended investment for the account of u.S. person, is not receiving the Fund will be deemed to represent that such purchaser is not a use offered or the burgosa. Such that as autorised and will not be offered or sold in the United States, or to or for the account of U.S. persons as defined by U.S. securities laws. Each purchase adpressional avesteries and any other document provided or agreed with the Company, the funding the fundation

