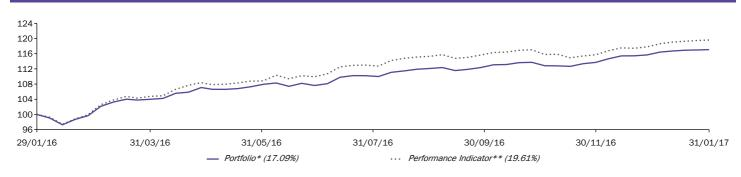
# AXA WF Global High Yield Bonds A USD

## Key figures (in USD)

Total assets under management (in million)	1 137.85
Dividend (net Amount)	3.70
Ex-Dividend Date	30/12/16
	i

Current NAV (A)	128.33
12 month NAV price High	128.35
12 month NAV price Low	106.28
Current NAV (I)	70.43
12 month NAV price High	73.34
12 month NAV price Low	65.44

# **Performance evolution (in USD)**



#### Data is rebased to 100 by AXA IM on the graph start date. Cumulative Performance

	1 M.	3 M.	YTD	1 Y.	3 Y.	5 Y.	8 Y.	Launch
Portfolio*	1.10%	3.38%	1.10%	17.09%	10.63%	35.17%	130.27%	143.88%
Performance Indicator**	1.43%	2.73%	1.43%	19.61%	17.78%	45.36%	172.12%	171.35%

#### Annualized performance

			1 Y.	3 Y.	5 Y.	8 Y.	Launch
Portfolio*			16.94%	3.42%	6.21%	10.98%	7.13%
Performance Indicator**			19.44%	5.60%	7.76%	13.32%	8.02%
Annual performance							
	2016	2015	2014	2013	2012	2011	2010

Portfolio*	13.44%	-4.51%	1.60%	8.78%	15.94%	2.68%	15.32%
Performance Indicator**	16.22%	-2.03%	2.53%	7.10%	18.89%	3.18%	15.39%

The figures provided relate to previous months or years and past performance is not a reliable indicator as to future performance.

# Risk analysis (please refer to glossary of terms on our website)

	1 Y.	3 Y.	5 Y.	Launch
Annualized volatility				
Portfolio*	4.94%	5.56%	4.95%	9.28%
Performance Indicator**	5.47%	5.77%	5.30%	9.58%
Relative risk ('tracking error')	1.86%	1.30%	1.27%	5.26%
Sharpe ratio	3.63	0.83	1.50	0.76
Information ratio	-0.43	-0.55	-0.05	0.12

\* 1st NAV date: 27/02/2004
\*\* Performance indicator : Please refer to the Benchmark section in the characteristics/disclaimers part of the document.
Source(s): AXA Investment Managers as at 31/01/2017
Editor: AXA Investment Managers Paris



# **Portfolio analysis**

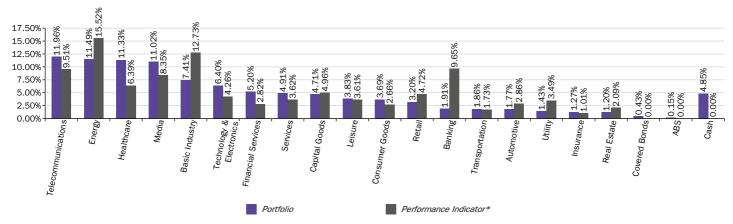
## Fund indicators

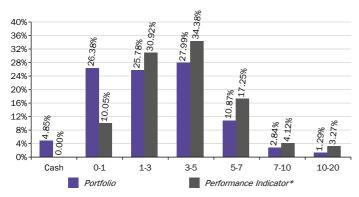
rformance Indicator*
-
1626
764
B+
В
6.03

#### Fund indicators

	Portfolio	Performance Indicator*
Modified duration to worst	2.72	3.75
Average Coupon	6.94%	6.35%
Current yield	6.55	6.29
Yield To Worst	5.62	5.57
Option Adjusted Spread	432	409

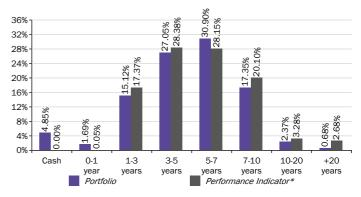
#### Sector breakdown





Modified duration to worst breakdown

Years to maturity breakdown



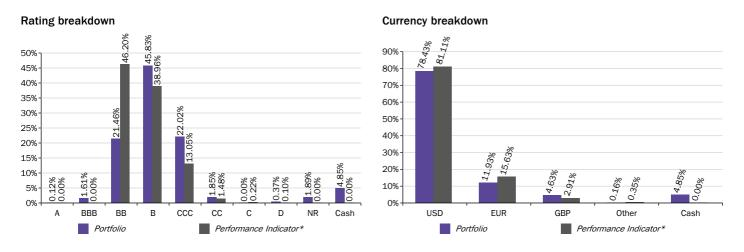
\* Performance indicator : Please refer to the Benchmark section in the characteristics/disclaimers part of the document. Source(s): AXA Investment Managers as at 31/01/2017



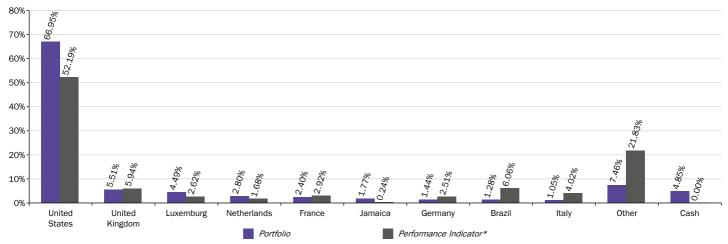
# **Portfolio analysis**

## Top 10 holdings

			Mo	dified duration to	)	
Issuer	Coupon rate	Maturity	Sector	worst	Rating	Weight
CAPSUGEL SA	7.000	15/05/19	Healthcare	0.04	CCC	0.98%
COLUMBUS CABLE BARBADOS	7.375	30/03/21	Telecommunications	1.11	BB	0.93%
RAYONIER AM PROD INC	5.500	01/06/24	Basic Industry	6.03	В	0.85%
SPRINT CAPITAL CORP	8.750	15/03/32	Telecommunications	8.85	В	0.84%
ZIGGO SECURED FINANCE BV	5.500	15/01/27	Media	7.65	BB	0.84%
DIGICEL GROUP LTD	8.250	30/09/20	Telecommunications	3.11	CCC	0.82%
STEARNS HOLDINGS LLC	9.375	15/08/20	Financial Services	2.22	В	0.81%
JAGUAR HL / PPDI	6.375	01/08/23	Healthcare	4.00	CCC	0.79%
NUFARM AUSTRALIA LIMITED	6.375	15/10/19	Basic Industry	0.69	В	0.79%
CEQUEL COM HLDG I/CAP CP	6.375	15/09/20	Media	0.61	CCC	0.79%
Number of Holdings	387					



#### **Country Breakdown**



\* Performance indicator : Please refer to the Benchmark section in the characteristics/disclaimers part of the document. Source(s): AXA Investment Managers as at 31/01/2017



## **Objective and investment strategy**

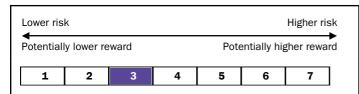
The Sub-Fund investment objective is firstly to seek high income and secondary capital growth by investing in a broadly international high yield corporate debt securities over a long term period.

## **Performance Indicator**

100% BofA Merrill Lynch Global High Yield Hedged USD from  $\mathbf{27/02/04}$ 

#### **Risk characteristics**

**Recommended Investment Time Horizon :** This Sub-Fund may not be suitable for investors who plan to withdraw their contribution within 7 years.



The risk category is calculated using historical performance data and may not be a reliable indicator of the Sub-Fund's future risk profile.

The risk category shown is not guaranteed and may shift over time. The lowest category does not mean risk free.

#### Why is this Sub-Fund in this category?

The capital of the Sub-Fund is not guaranteed. The Sub-Fund is invested in financial markets and uses techniques and instruments which are subject to some levels of variation, which may result in gains or losses.

Significant risks not taken account by the risk indicator Cf.  $\ensuremath{\mathsf{KIID}}$ 

## **General characteristics**

Legal form	SICAV
Legal country	Luxembourg
Launch date	12/03/01
Fund Currency	USD
Shareclass currency	USD
Valuation	Daily
Share Type	Accumulation / Income
ISIN Code C / D	LU0184630167 / LU0184630837
SEDOL Code C / D	B09XVK6 / B09XVL7
Bloomberg Code C / D	AXWHACU LX / AXWHADU LX Equity
Maximum initial fees	3%
Ongoing charges	1.49%
Financial management fee*	1.25%
Maximum Management Fees	1.25%
	AXA Funds Management SA
Management company	(Luxembourg)
(Sub) Financial delegation	AXA Investment Managers UK Limited
Delegation of account	
administration	State Street Bank Luxembourg S.C.A
Custodian	State Street Bank Luxembourg S.C.A

\*The fund may incur other costs, fees and administrative expenses (see prospectus).

#### Subscription / Redemption

The subscription, conversion or redemption orders must be received by the Registrar and Transfer Agent on any Valuation Day no later than 3 p.m. Luxembourg time. Orders will be processed at the Net Asset Value applicable to such Valuation Day. The investor's attention is drawn to the existence of potential additional processing time due to the possible involvement of intermediaries such as Financial Advisers or distributors. The Net Asset Value of this Sub-Fund is calculated on a daily basis.

#### **Disclaimers**

Performance calculations are net of management and distribution fees while the benchmark is gross. Performance is shown as annual performance (365 days). Performance calculations include reinvestment dividend.

Risk Ratios are calculated from gross performances. The ratings shown are those applicable at the time of publication of the document and not at the portfolio closing date. A change in rating between these two dates could therefore suggest that the rating conditions of the portfolio have not been complied with, even though the securities concerned could have been sold in the interim. If you have any questions on this subject, please contact your usual sales representative.

In the case where the currency of investment is different from the Fund's reference currency the gains are capable of varying considerably due to the fluctuations of the exchange rate. For this fund, currency exposure is hedged. Currency is being hedged back to base currency.

The fund is registered for public distribution in Luxembourg. Please check the countries of registration with the asset manager, or on the web site www.axa-im-international.com, where a fund registration map is available.

The tax treatment relating to the holding, acquisition or disposal of shares or units in the fund depend on each investor's tax status or treatment and may be subject to change. Any potential investor is strongly encouraged to seek advice from their own tax advisors.

Depending on the investment strategy used the information contained herein may be more detailed than the information disclosed in the prospectus. Any such information (i) does not constitute a representation or undertaking on the part of the investment manager; (ii) is subjective and (iii) may be modified at any time within the limits provided in the fund prospectus.

This document is for information purposes only and does not constitute, on AXA Investment Managers Paris' part, an offer to buy or sell or a solicitation or investment advice. Due to its simplification, this document is partial and the information can be subjective (AXA Investment Managers Paris may, at any time, update the information in this document without any prior notice). All information in this document is based on the accounting information or on market data. All accounting information is un-audited. AXA IM and/or its affiliates may receive or pay fees or rebates in relation to the Mutual Fund or investment vehicle. AXA Investment Managers Paris disclaims any and all liability relating to a decision based on or for reliance on this document. The most recent prospectus is available to all investors and must be read prior to subscription and the decision whether to invest or not must be based on the information contained in the prospectus.



AXA Investment Managers Paris, a company incorporated under French Law, having its registered office located at Tour Majunga, 6, Place de la Pyramide 92908 Paris - La Défense cedex – France, registered with the Nanterre Trade and Companies Register under number 353 534 506, a Portfolio Management Company, holder of COB approval no. GP 92-08, issued on 7 April 1992.

AXA Funds Management, a société anonyme organized under the laws of Luxembourg with the Luxembourg Register Number B 32 223RC, and whose registered office is located at 49, Avenue J.F. Kennedy L-1885 Luxembourg

AXA WORLD FUNDS 's registered office is 49, avenue J.F Kennedy L-1885 Luxembourg. The Company is registered under the number B. 63.116 at the "Registre de Commerce et des Sociétés" The Company is a Luxembourg SICAV UCITS IV approved by the CSSF.

## For your information

Fin. Info. Bloomberg AXWHACU LX

Regulatory documents (Simplified and full prospectus/ information notice and rules) are available on demand

AXA Investment Managers Paris

a company incorporated under the laws of France, having its registered office located at

Tour Majunga

6, Place de la Pyramide

92908 Paris - La Défense cedex - France

a Portfolio Management Company, holder of AMF approval no. GP 92-08, issued on 7 April 1992,

A french corporation (Public Limited Company) with capital of euros 1,384,380  $\,$ 

RCS Nanterre 353 534 506

