

Summary of fund objective

The Fund aims to provide long-term capital growth primarily from a portfolio of investments in smaller companies of any European stock market. For the full objectives and investment policy please consult the current prospectus.

Kev facts







Michael Oliveros Managed fund since July 2023

December 2020 Share class launch 14 August 2000 Original fund launch 02 January 1991 Legal status Luxembourg SICAV with UCITS status Share class currency **EUR** Share class type Accumulation

Fund size EUR 68.60 mn Reference Benchmark 1 MSCI Europe Small Cap Index (Net Total Return) Bloomberg code **INVPEEE LX** ISIN code

LU0115141466 Settlement date Trade Date + 3 Days Morningstar Rating™ ***



Invesco Pan European Small Cap Equity Fund

E-Acc Shares

31 March 2024

This marketing communication is for Professional investors in Continental European countries as defined in the important information section, Cyprus, Jersey, Guernsey and Dubai. Investors should read the legal documents prior to investing. This document may also be used by financial intermediaries in the United States as defined in the important information section.

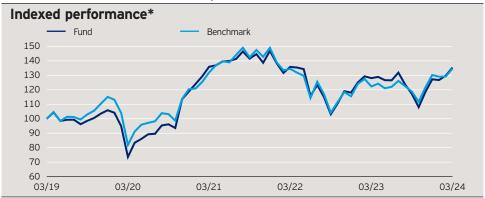
Investment risks

For complete information on risks, refer to the legal documents. The value of investments and any income will fluctuate (this may partly be the result of exchange rate fluctuations) and investors may not get back the full amount invested. This is a small companies fund, you should be prepared to accept a higher degree of risk than a fund that invests in larger companies.

Fund Strategy

At the core of the team's investment philosophy is a belief in valuation-driven, active management. The European equities team firmly believes that investors are best served by a focus on long-term investing, avoiding an over-emphasis on current trends and consensus. Companies operate in longterm cycles and so does the focus of the investment team's research. The team's approach is to take advantage of inefficiencies in the market and buy stocks at below what they believe to be their intrinsic value. The investment process is driven by fundamental stock-picking, combining both topdown and bottom-up analysis, and with a focus on valuation.

Past performance does not predict future returns. The performance period shown here starts on the last day of the first indicated month and ends on the last day of the last indicated month.



| Cumulative performance* | | | | | | |
|-------------------------|------|------|---------|--------|---------|---------|
| in % | YTD | YTQ | 1 month | 1 year | 3 years | 5 years |
| Fund | 6.36 | 6.36 | 4.29 | 5.69 | -0.41 | 35.36 |
| Benchmark | 3.48 | 3.48 | 4.33 | 10.19 | 2.10 | 34.76 |

| Calendar year performance* | | | | | | | |
|----------------------------|-------|-------|-------|--------|-------|--|--|
| in % | 2019 | 2020 | 2021 | 2022 | 2023 | | |
| Fund | 15.19 | 12.18 | 23.68 | -19.63 | 7.80 | | |
| Benchmark | 31.44 | 4.58 | 23.82 | -22.50 | 12.74 | | |

| - ' ' | | | | | 4 = 0 | | | 00 = | ~ | 40 74 |
|--------------|---------|-------|--------|--------|-------|-------|-------|--------|-------|-------|
| Benchmark | | | 31.44 | | 4.58 | 23. | .82 | -22.50 |) | 12.74 |
| Standardised | rolling | 12 m | onth p | erforr | nance | * | | | | |
| | 03.14 | 03.15 | 03.16 | 03.17 | 03.18 | 03.19 | 03.20 | 03.21 | 03.22 | 03.23 |
| in % | 03.15 | 03.16 | 03.17 | 03.18 | 03.19 | 03.20 | 03.21 | 03.22 | 03.23 | 03.24 |

Fund 9.23 -4.308.40 5.04 -7.05 -26.40 84.67 -0.07-5.70 5.69 Benchmark 18.36 -1.29 14.40 8.30 -1.26 -18.13 61.21 1.88 -9.05 10.19 The performance data shown does not take account of the commissions and costs incurred on the issue and

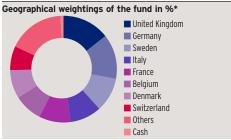
redemption of units. Returns may increase or decrease as a result of currency fluctuations. The investment concerns the acquisition of units in an actively managed fund and not in a given underlying asset.

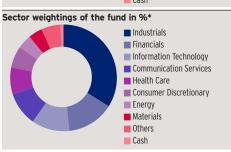
Invesco Pan European Small Cap Equity Fund

E-Acc Shares

31 March 2024

| Top 10 holdings* | | (total holdings: 49) |
|------------------|------------------------|----------------------|
| Holding | Sector | % |
| CTS Eventim | Communication Services | 3.2 |
| Hypoport | Financials | 3.1 |
| ISS | Industrials | 3.0 |
| BAWAG | Financials | 3.0 |
| Coface | Financials | 3.0 |
| Fugro | Industrials | 3.0 |
| Bufab | Industrials | 2.9 |
| Piovan | Industrials | 2.9 |
| Dieteren | Consumer Discretionary | 2.9 |
| Technip Energies | Energy | 2.8 |
| | | |





| NAV and fees | |
|---|--|
| Current NAV EUR 26.76 | |
| 12 month price high EUR 26.76 (28/03/2024) | |
| 12 month price low EUR 21.04 (26/10/2023) | |
| Minimum investment ³ EUR 500 | |
| Entry charge Up to 3.00% | |
| Annual management fee 2.25% | |

Ongoing charges 4 2.80%

| Geographical weightings* | | Sector weightings* | |
|--------------------------|------|------------------------|------|
| | in % | | in % |
| United Kingdom | 14.4 | Industrials | 34.0 |
| Germany | 13.6 | Financials | 14.3 |
| Sweden | 10.4 | Information Technology | 11.5 |
| Italy | 9.6 | Communication Services | 10.3 |
| France | 9.5 | Health Care | 8.1 |
| Belgium | 8.7 | Consumer Discretionary | 6.6 |
| Denmark | 8.6 | Energy | 4.3 |
| Switzerland | 7.3 | Materials | 4.2 |
| Others | 17.1 | Others | 5.8 |
| Cash | 0.9 | Cash | 0.9 |

| Financial characteristics* | |
|--|-------------|
| Average weighted market capitalisation | EUR 3.53 bn |
| Median market capitalisation | EUR 2.64 bn |

| 3 year characteristics** | |
|--------------------------|-------|
| Alpha | -4.25 |
| Beta | 4.94 |
| Correlation | -0.03 |
| Information ratio | -0.07 |
| Sharpe ratio | -0.09 |
| Tracking error in % | 18.66 |
| Volatility in % | 18.74 |

For detailed information about the 3 year characteristics please see http://assets.invescohub.com/invescoeu/glossary.pdf.

Invesco Pan European Small Cap Equity Fund

E-Acc Shares
31 March 2024

Important Information

¹Previous Benchmark: Euromoney Smaller European Companies-PR up to 31 January 2017 and EMIX Smaller European Companies Index-NR up to 30 April 2023.

²The Risk Indicator is subject to change and is correct based on the data available at the time of publication.

³The minimum investment amounts are: EUR 500 / USD 650 / GBP 400 / CHF 650 / SEK 4,500. Please contact us or refer to the most up to date Prospectus for details of minimum investment amounts in other currencies.

⁴The Ongoing Charges figure includes the annual management fee and other administrative or operating costs. It is a percentage of the value of your investment per year. This is an estimate based on actual costs over the last year. It excludes portfolio transaction costs except in the case of an entry or exit charge paid by the Fund when buying or selling shares/units in another fund.

This marketing communication is exclusively for use by Professional investors in Continental Europe, Cyprus, Jersey, Guernsey and Dubai. This communication may also be used by financial intermediaries in the United States as defined below. It is not intended for and should not be distributed to the public. For the purpose of the distribution of this document, Continental Europe is defined as Switzerland, Spain, Finland, France, Greece, Italy, Luxembourg, Netherlands, Norway, Portugal, Sweden. By accepting this material, you consent to communicate with us in English, unless you inform us otherwise. Data as at 31 March 2024, unless otherwise stated.

This is marketing material and not financial advice. It is not intended as a recommendation to buy or sell any particular asset class, security or strategy. Regulatory requirements that require impartiality of investment/investment strategy recommendations are therefore not applicable nor are any prohibitions to trade before publication. Views and opinions are based on current market conditions and are subject to change. Any scheme provided by the Cyprus regulatory system, for the protection of retail clients, does not apply to offshore investments. Compensation under any such scheme will not be available. The Invesco Pan European Small Cap Equity Fund is subject to the provisions of the European Directive 2009/65/EC. For information on our funds and the relevant risks, refer to the Key Information Documents/Key Investor Information Documents (local languages) and Prospectus (English, French, German, Spanish, Italian), and the financial reports, available from www.invesco.eu. A summary of investor rights is available in English from www.invescomanagementcompany.lu. The management company may terminate marketing arrangements. Not all share classes of this fund may be available for public sale in all jurisdictions and not all share classes are the same nor do they necessarily suit every investor.

© 2024 Morningstar. All rights reserved. The information contained herein: (1) is proprietary to Morningstar and/or its content providers; (2) may not be copied or distributed; and (3) is not warranted to be accurate, complete or timely. Neither Morningstar nor its content providers are responsible for any damages or losses arising from any use of this information.

Issued by Invesco Management S.A., President Building, 37A Avenue JF Kennedy, L-1855 Luxembourg, regulated by the Commission de Surveillance du Secteur Financier, Luxembourg. **Portugal:** The issuer is authorized to provide financial services in Portugal and is regulated by the Commission de Surveillance du Secteur Financier, Luxembourg. **Jersey:** Consent under the Control of Borrowing (Jersey) Order 1958 (the "COBO Order") has not been obtained for the circulation of this document. The offer that is the subject of this document may only be made in Jersey where it is valid in the United Kingdom. **In Guernsey the fund can only be promoted to Professional Clients. Switzerland:** Issued in Switzerland by Invesco Asset Management (Schweiz) AG, who act as representative for the funds distributed in Switzerland. Paying agent in Switzerland: BNP PARIBAS, Paris, Zurich Branch, Selnaustrasse 16 8002 Zürich. The Prospectus, Key Information Document, and financial reports may be obtained free of charge from the Representative. The funds are domiciled in Luxembourg. **Dubai:** Issued for Professional Clients only by Invesco Asset Management Limited, Index Tower Level 6 - Unit 616, P.O. Box 506599, Al Mustaqbal Street, DIFC, Dubai, United Arab Emirates. Regulated by the Dubai Financial Services Authority. **Additional information for financial intermediaries in the United States:** This document is intended for distribution to US financial intermediaries for informational purposes and in relation to their activities with offshore clients only. The Funds are not registered under any US securities law, and may not be offered or sold directly or indirectly in the US, its territories or possessions, nor to any US persons, citizens or residents. The Fund must not be marketed on US soil. Issued in the US by Invesco Distributors, Inc., 11 Greenway Plaza, Suite 1000, Houston, Texas 77046, USA. Invesco Distributors, Inc. is the appointed US sub-distributor of the Invesco Funds SICAV. All entities are indirect, wholly owned subsidiaries of

Invesco Pan European Small Cap Equity Fund

E-Acc Shares

31 March 2024

SFDR (Sustainable Finance Disclosure Regulation)

The Fund complies with Article 8 with respect to the EU's Sustainable Finance Disclosure Regulation*. As such, the fund promotes, among other characteristics, environmental or social characteristics or a combination of those characteristics. In addition, the companies in which the fund invests follow good governance practices. *Regulation (EU) 2019/2088 on sustainability - related disclosures in the financial services sector.

Exclusion Framework

The Fund embeds an exclusionary framework to specific activities based on UN Global Compact, severe governmental sanctions, revenue thresholds for certain activities linked to environmental and/or social criteria, as well as ensuring that companies follow good governance practices. The list of activities and their thresholds are listed below. For further details on the exclusion framework and characteristics applied by the fund please refer to the website of the manager https://www.invescomanagementcompany.lu:

| UN Global Compact | - Non-Compliant |
|--------------------------|---|
| Country sanctions | - Sanctioned investments are prohibited* |
| Controversial weapons | - 0% of revenue including companies involved in the manufacture of nuclear warheads or whole nuclear missiles outside of the Non-Proliferation Treaty (NPT) |
| Coal | - Thermal Coal extraction: >=5% of revenue - Thermal Coal Power Generation: >=10% of revenue |
| Unconventional oil & gas | - >= 5% of revenue on each of the following: Artic oil & gas exploration; Oil sands extraction; Shale energy extraction; |
| Tobacco | Tobacco Products production: >=5% of revenue Tobacco related products and services: >=5% of revenue |
| Others | - Recreational cannabis: >=5% of revenue |
| Good governance | Ensure that companies follow good governance practices in the areas of sound management structures, employee relations, remuneration and tax compliance |

*At Invesco we continuously monitor any applicable sanctions, including those imposed by the UN/US/EU and UK. These sanctions may preclude investments in the securities of various governments/regimes/entities and as such will be included in our compliance guidelines and workflows (designed to ensure compliance with such sanctions). The wording of international sanctions is something that we pay particular attention to as there are occasions where sanctions can exist in limited form, for example allowing investments in the secondary market. In addition to sanctions targeting entire countries, there are other thematic regimes, which may focus for example on human rights, cyber attacks, terrorist financing and corruption, which may apply to both individuals and/or entities/corporations.

Any investment decision should take into account all the characteristics of the fund as described in the legal documents. For sustainability related aspects, please refer to: https://www.invescomanagementcompany.lu/lux-manco/literature.

Invesco's Commitment to ESG

Invesco has an investment-led ESG approach. We provide a comprehensive range of ESG-focused capabilities that enable clients to express their values through investing. We also integrate financially material ESG considerations across our investment platform, taking into account critical factors that help us deliver strong outcomes to clients.