# GAM Star Fund p.l.c. GAM Star European Equity Ordinary GBP Acc

Marketing Material - Data as of 31.01.2024

# NAV per share GBP 5.5208

# **Fund description**

## Investment objective and overview

The investment objective of the Fund is to achieve capital appreciation. The Fund seeks to achieve this objective by investing primarily in quoted equity securities (e.g. shares) issued by companies with principal offices in the EU, Iceland, Norway, Russia, Switzerland and Turkey

## Opportunities

The Fund invests in a broadly diversified equity universe and seeks opportunities for returns wherever they exist

The objective is to identify the potential investments that, in the Investment manager's opinion, are attractive and could generate positive opportunities for investors. A highly qualified and experienced management team actively manages the Fund on the basis of a fundamental valuation approach.

#### Risk factors

Capital at Risk: all financial investments involve an element of risk. Therefore, the value of the investment and the income from it will vary and the initial investment amount cannot be guaranteed.

Currency Risk - Non Base Currency Share Class: non-base currency share classes may or may not be hedged to the base currency of the Fund. Changes in exchange rates will have an impact on the value of shares in the Fund which are not denominated in the base currency. Where hedging strategies are employed, they may not be fully effective.

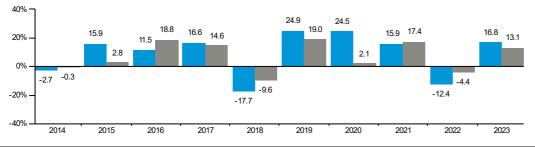
Equity: investments in equities (directly or indirectly via derivatives) may be subject to significant fluctuations in value

List Not Exhaustive: This list of risk factors is not exhaustive. Please refer to the relevant Fund's Prospectus.

# Fund performance

Performance in %		Cumulative							Annualised		
	YTD	1 <b>M</b>	3M	1Y	3Y	5Y	Since launch	3Y	5Y	Since launch	
Fund	-1.27	-1.27	8.82	7.53	19.81	73.01	452.08	6.20	11.58	6.93	
Benchmark	-0.01	-0.01	9.79	6.53	29.43	49.53	271.38	8.96	8.37	5.28	
Rolling performance											
Jan - Jan (%)	2019 - 2020		2020 - 2021		2021 - 2022		2022 - 2023	2023 - 2024			
Fund		17	.06	23.36		10.53		0.81		7.53	
Benchmark		12.97		2	2.27 15.26		.26	5.42	6.53		
Performance - % Grov	wth				Fui	nd statistio	cs*				
ך 500%					Sta	istic			Fund	Benchmark	
400% -		$\wedge$			Ann	Annualised standard deviation (%)				11.58	
300% -				a sal	Beta				1.08	n.a.	
200% -				V~V _~~	√ <sup>™</sup> Correlation				0.94	n.a.	
100% -	mann			www.	Sharpe ratio**				0.28	0.54	
	and a start of the				Tracking error (%)				4.65	n.a.	
0%	War War				* Co	mputed ove	r 3 years				
100%							is Average G	BP 1 Month			
Dec 00 Dec 0	04 Dec 08	Dec 12	Dec 16	Dec 20	Dep	osit Rate					

# Calendar year performance in %



# Typically lower rewards



Investments

Higher risk

# **Fund facts**

**Risk profile** 

Lower risk

Fund management company: GAM Fund Management Limited Investment management company: GAM International Management Limited Fund managed by: Niall Gallagher, Christopher Sellers, Chris Legg Legal structure: PLC (IE) Domicile: Ireland Benchmark: MSCI Europe in GBP Net Total Return Benchmark 2: Average GBP 1 Month Deposit Rate Return IA Sector: Europe Including UK Inception date of the fund: 01.02.1990 Inception date of the class: 07.08.1998 Total fund assets: GBP 445.93 m Base currency of the class: GBP Currency hedging: not hedged against base currency Min investment of the class: GBP 6,000 Dealing day: Daily Subscriptions (Cut off): Daily (12:00 GMT Standard Time) Redemptions (Cut off): Daily (12:00 GMT Standard Time) Investment manager and sponsor fees: 1.25% Please see the current fund prospectus for further details on fees and charges. Ongoing charge: 1.48%, 31.12.2023 ISIN: IE0002987315 Bloomberg: GAMSEGA ID SEDOL: 0298731 Valoren: 924609 WKN: 988733 Data sources: RIMES

# **Contact details**

GAM Fund Management Limited Dockline Mayor Street, IFSC, Dublin, Ireland Freephone: 0800 919 927 (UK only) Tel: +353 (0) 1 6093927 Fax: +353 (0) 1 6117941

For updates on this fund see www.gam.com. Access may be subject to certain restrictions

#### Key to charts and tables:

Fund: GAM Star European Equity Ordinary GBP Acc Benchmark: MSCI Europe in GBP Net Total Return Benchmark 2: Average GBP 1 Month Deposit Rate Return

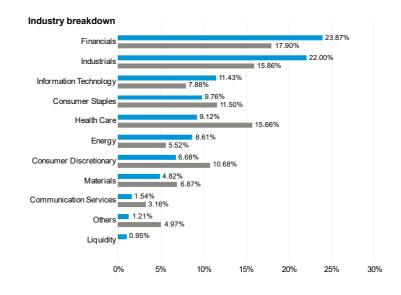
Past performance is not an indicator of future performance and current or future trends. The performance values refer to the net asset value and are calculated without the commission and costs incurred on issue, redemption or swapping (e.g. transaction and custody costs of the investor). The fund does not include the security of capital which is characteristic of a deposit with a bank or building society. The indications are based on figures denominated in GBP. If this currency is different from the currency of the country in which the investor is resident, the return may increase or decrease as a result of currency fluctuations. Indices cannot be purchased directly

Before subscribing, please read the prospectus and the KIID which are available at www.gam.com or from your distributor.

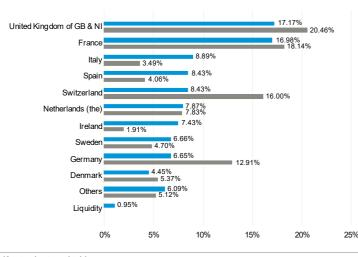
Benchmark: Until 01.11.2016 MSCI Europe Index

## Asset allocation

Top 10 holdings						
Name	% of Fund					
London Stock Exchange Group PLC	4.94					
Novo Nordisk A/S	4.45					
CaixaBank SA	4.24					
Industria de Diseno Textil SA	4.19					
Atlas Copco AB	3.98					
UniCredit SpA	3.97					
Linde PLC	3.81					
Nestle SA	3.73					
ASM International NV	3.54					
Ryanair Holdings PLC	3.42					
Total	40.27					



#### Geographic breakdown



# Key to charts and tables:

Fund: GAM Star European Equity Ordinary GBP Acc Benchmark: MSCI Europe in GBP Net Total Return

Allocations and holdings are subject to change. Geographic breakdown is classified using country of domicile. Past performance is not an indicator of future performance and current or future trends.

# Glossary

Ongoing charge: the ongoing charge is a measure of the annual expenses incurred by a fund and is expressed as a percentage. It allows an accurate comparison of the costs of funds from different companies to be made.

companies to be indue. **Risk rating:** The summary risk indicator is a combination of a market risk measure and credit risk measure. The market risk measure is based on an annualized volatility measure , calculated over the last 5 years of history if available. Where 5 years' performance history is not available the data is supplemented by proxy fund, benchmark data or a simulated historical series as appropriate. This profile is determined using historical data, as such may not be a reliable indication for the future risk profile. The credit risk measure is assessing credit and concentration risk within the portfolio. The indicators are not guaranteed and may shift over time. The lowest category does not mean 'risk free'.

## Important legal information

Sources: GAM, unless otherwise stated, (Where applicable and, unless otherwise noted, performance is shown net of fees, on a NAV to NAV basis), GAM has not independently verified the information form other sources and GAM gives no assurance, expressed or implied, as to whether such information is accurate, true or complete. This document is not intended for distribution to or use by persons or entering the solely with the intermediary. Nothing contained herein constitutes investment, legal, tax or other advice, nor is it to be solely relied on in making as well as up and the price will depend on functiants outside GAM's control. As a result an investor may not get back the amount invested. Past performance is not advertisement and not an invitation to invest in mices in any GAM product or strategy. Investment, should only be made after a thorough reading of the current prospectus, the collective investment agreement (contractual funds), the articles of association/investment regulations/company agreement (corporate funds), the Key Investor Information Document (TKID<sup>\*</sup>, "BIB" or similar) and the current annual and sessi of the current fund prospectus. Shares of the fund have not been registered under the US Securities Act of 1933, as amended (the "Securities Act) and the funds) were adverted under the US Securities Act of 1933, as amended (the "Securities Act) and the funds of Marger or units is a UCTS Fund in accordance with the Directive 2009/65/EC. Management (SMIT) contained for advertise is a strated or divertise Act of 1933, as amended (the "Securities Act) and the funds) and and the securities at the sole of the size or to US persons unless an exemption from registration under the Securities Act and the Company Act or 1940, as amended (the "Company Act"). Accordingly, such shares may not be effect, sold or distributed in the United States or to US persons unless an exemption from registration under the Securities Act and the Company Act is 340. Accordingly, such shares may the produce advertes were adves

# GAM Investments

Exchange AB, Linnégatan 9-11, SE-114 47 Stockholm or on the internet at www.gam.com. UK: As far as UCITS domiciled in Ireland described herein are recognised schemes under section 264 of the Financial Services and Markets Act 2000: Copies of the legal documents can be obtained in English, free of charge, from the Facilities Agent GAM Sterling Management Limited, 8 Finsbury Circus, London EC2M 7GB (authorised and regulated by the FCA) or on the internet at www.gam.com. Investments in the funds are not protected by the Financial Services Compensation Scheme. ITALY: This document is destined exclusively for internal use by intermediaries appointed by GAM and/or institutional or qualified investors and shall not be passed on to third parties. Particularly, this document shall not be used as advertising material for public distribution or any other kind of public offering of the funds, their sub-funds or share categories. The Prospectus, the Key Investor Information Document - KIID, the annual, the semi-annual reports as well as the subscription form and the Italian distribution partners'list of each subfund are not included in the above mentioned restriction. The English version of the prospectus and the Italian version of the KIDC can be obtained, free of charge, on the internet at www.gam.com. ASIA PACIFIC: In other countries in Asia Pacific, this material should only be distributed in accordance with the applicable laws in the relevant jurisdiction. HONG KONG: In Hong Kong, this material is restricted to professional investors (as defined in the Securities and Futures Ordinance (Cap 571)) only. JAPAN: In Japan, the funds evolution to professional, institutional and/or qualified investors only. Any person in receipt of this material is not allowed to distribute in Japan nor communicate to residents in Japan about the funds mentioned herein. SINGAPORE: In Singapore, this material is limited to institutional investors (as defined in the Securities and Futures Act (Cap.289)) ('SFA') only and does not constitute to a