Marketing Material - Data as of 31.03.2024

NAV per share JPY 36,127.00

# **Fund description**

#### Investment objective and overview

The Fund actively invests in Japanese equities and in implementing its investment policy pursues a strategy which seeks to invest in leading Japanese companies which the Investment Managers believe have long-term growth potential, a high return on equity, low gearing and a discount to calculated market value at the time of purchase. The Fund is suitable for long-term equity investors who are convinced of the potential of the Japanese market and wish to benefit from its development.

# Opportunities

The Fund invests in a broadly diversified equity universe and seeks opportunities for returns wherever they exist.

The objective is to identify the potential investments that, in the Investment manager's opinion, are attractive and could generate positive opportunities for investors.

The Fund gives access to an actively managed portfolio of Japanese equities

A highly qualified and experienced management team actively manages the Fund on the basis of a fundamental valuation approach.

#### **Risk factors**

Capital at Risk: all financial investments involve an element of risk. Therefore, the value of the investment and the income from it will vary and the

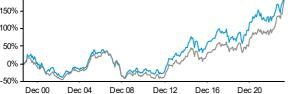
initial investment amount cannot be guaranteed. Currency Risk - Non Base Currency Share Class: non-base currency share classes may or may not be hedged to the base currency of the Fund. Changes in exchange rates will have an impact on the value of shares in the Fund which are not denominated in the base currency. Where hedging strategies are employed, they may not be fully effective.

Equity: investments in equities (directly or indirectly via derivatives) may be subject to significant fluctuations in value. Liquidity Risk: some investments can be difficult to sell quickly which may affect the value of the Fund and, in extreme market conditions, its ability

to meet redemption requests

Single Country Risk: investment in companies of a single country may be subject to greater political, social, economic and tax risks and may be more volatile than investments in more broadly diversified funds. Local tax law may change retrospectively and without notice. List Not Exhaustive: This list of risk factors is not exhaustive. Please refer to the relevant Fund's Prospectus.

Fund performance	e										
Performance in %		Cumulative							Annualised		
	YTD	1M	3M	1Y	3Y	5Y	Since launch	3Y	5Y	Since launch	
Fund	7.81	1.44	7.81	23.41	25.31	68.21	193.34	7.83	10.96	4.47	
Benchmark	18.61	3.69	18.61	42.37	51.99	97.84	186.41	15.00	14.61	4.37	
Rolling performance											
Mar - Mar (%)		2019 - 2020		2020 - 2021		2021 - 2022		2022 - 2023	2023 - 2024		
Fund		-9.39		48.14		-0.95		2.52		23.41	
Benchmark		-	8.99	43	3.03	2	.73	3.92		42.37	
Performance - % Gro	owth				Fu	nd statistio	cs*				
200% T				Statistic					Fund E	Benchmark	
150% -				.^	M Anr	nualised stan	dard deviation	on (%)	12.68	12.68	
1000/				n'n	<b>V</b> ∫ Bet	а		( )	0.89	n.a.	
100% -			· M	and mm	√ Cor	relation			0.89	n.a.	
50% -			Marin	mar	Sha	arpe ratio**			0.60	1.11	
	Atom,	- Maria	1 Nar	¥	Tra	cking error (	%)		6.04	n.a.	
0%	1.~~	m			* Ce	omputed ove	r 3 years				



\*\*Risk free rate is Average JPY 1 Month Deposit Rate

For Professional and Institutional investors only



# **Risk profile** Lower risk



## **Fund facts**

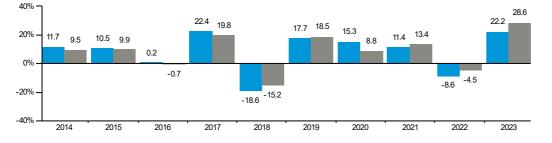
Fund management company: GAM (Luxembourg) S A Investment management company: GAM Investment Management (Switzerland) AG, GAM Japan Limited Fund managed by: Ernst Glanzmann, Lukas Knüppel, Goro Takahashi Legal structure: SICAV (LU) - Partie I Domicile: Luxembourg Benchmark: MSCI Japan in JPY Net Total Return IA Sector: Japan Inception date of the fund: 28.05.1993 Inception date of the class: 24.08.1999 Total fund assets: JPY 6,109.41 m Base currency of the class: JPY Currency hedging: not hedged against base currency Min investment of the class: JPY 500,000 Dealing day: Daily Subscriptions (Cut off): Daily (Notice 1 BD 15:00 CET) Redemptions (Cut off): Daily (Notice 1 BD 15:00 CET) Management fee: 0.65% Please see the current fund prospectus for further details on fees and charge Ongoing charge: 1.15%, 31.12.2023 ISIN: LU0099405374 Bloomberg: JBSJAPC LX SEDOL: 7187490 Valoren: 830434 WKN: 921839 Data sources: RIMES

# **Contact details**

GAM (Luxembourg) S.A Grand-Rue 25 1661 Luxembor Tel: +352 26 48 44 01

For updates on this fund see www.gam.com. Access may be subject to certain restrictions.

#### Calendar year performance in %



Key to charts and tables:

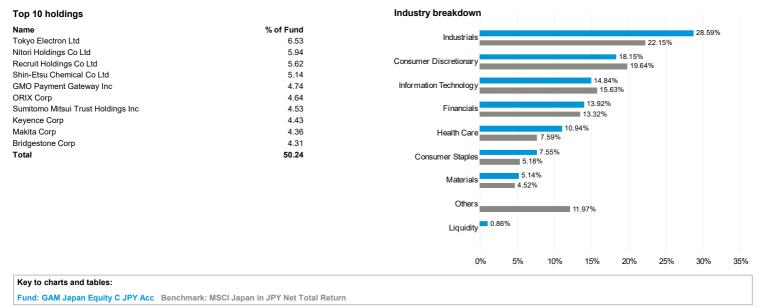
Fund: GAM Japan Equity C JPY Acc Benchmark: MSCI Japan in JPY Net Total Return

Past performance is not an indicator of future performance and current or future trends. The performance values refer to the net asset value and are calculated without the commission and costs incurred on issue, redemption or swapping (e.g. transaction and custody costs of the investor). The fund does not include the security of capital which is characteristic of a deposit with a bank or building society. The indications are based on figures denominated in JPY. If this currency is different from the currency of the country in which the investor is resident, the return may increase or decrease as a result of currency fluctuations. Indices cannot be purchased directly.

Before subscribing, please read the prospectus and the KIID which are available at www.gam.com or from your distributor.

Benchmark: Until 31.07.2004 Tokyo SE Ordinary Share

## **Asset allocation**



Allocations and holdings are subject to change. Past performance is not an indicator of future performance and current or future trends.

#### Glossary

Ongoing charge: the ongoing charge is a measure of the annual expenses incurred by a fund and is expressed as a percentage. It allows an accurate comparison of the costs of funds from different companies to be made.

Risk rating: The summary risk indicator is a combination of a market risk measure and credit risk measure. The market risk measure is based on an annualized volatility measure, calculated over the last 5 years of history if available. Where 5 years' performance history is not available the data is supplemented by proxy fund, benchmark data or a simulated historical series as appropriate. This profile is determined using historical data, as such may not be a reliable indication for the future risk profile. The credit risk measure is assessing credit and concentration risk within the portfolio. The indicators are not guaranteed and may shift over time. The lowest category does not mean 'risk free'.

# Important legal information

Source: CAM, unless otherwise stated. (Where applicable and, unless otherwise noted, performance is shown net of fees, on a NAV to basib. CAM has not independently writing the period, person of the person, persons of the person,

# GAM Investments

this marketing document may be used to offer or sell any products directly or indirectly only to investors of the type listed in the First Supplement to the Israeli Securities Law, 1968, and for that purpose only. This marketing document may not be reproduced or used for any other purpose, nor be furnished to any other person other than those to whom copies have been sent. Any offeree who purchases the product is purchasing it according to its own understanding, for its own benefit and on its own account and with no aim or intention of distributing or offering it to other parties. Any offeree who purchases the product has such knowledge, expertise, and experience in financial and business matters as to be capable of evaluating the risks and merits of an investment in the product. Nothing in this marketing document Marketing, as defined in the Regulation of Investment Advice, Investment Marketing, and Approved by GAM London Ltd, 8 Finsbury Circus, London EC2M 7GB, authorised and regulated by the Financial Conduct Authority. The Management Company may decide to terminate the marketing arrangements made for the fund(s) in accordance with Article 93a of Directive 2009/65/EC / Article 32a of Directive 2011/61/EU (as applicable). A summary of shareholder rights can be obtained, free of charge, on the internet: www.gam.com/en/policies-and-disclosures.