GAM Multibond GAM Local Emerging Bond B USD Acc

Marketing Material - Data as of 31.07.2024

NAV per share USD 282.78

Fund description

Investment objective and overview

The fund invests primarily in bonds issued by debtors in emerging markets and/or which are denominated in or pegged to the respective local currency. The fund is suitable for investors with a high risk tolerance as an additional basis in a globally diversified portfolio.

Opportunities

The Fund invests broadly across various bond categories, currencies and countries, in accordance with its flexible investment strategy.

The Fund invests in a broadly diversified bond universe and seeks various opportunities for returns. The Fund gives investors easy access to emerging markets corporate bonds, which may offer attractive potential returns in various countries and sectors

The objective is to identify the potential investments that, in the Investment manager's opinion, are attractive and could generate positive

opportunities for investors A highly qualified and experienced management team actively manages the Fund.

Risk factors

Capital at Risk: All financial investments involve an element of risk. Therefore, the value of the investment and the income from it will vary and the

Counterparty / Derivatives Risk: If a counterparty to a financial derivative contract were to default, the value of the contract, the cost to replace it and any cash or securities held by the counterparty to facilitate it, may be lost. Credit Risk / Debt Securities: Bonds may be subject to significant fluctuations in value. Bonds are subject to credit risk and interest rate risk.

Credit Risk / Non-Investment Grade: Non-investment grade securities, which will generally pay higher yields than more highly rated securities, will be subject to greater market and credit risk, affecting the performance of the Fund.

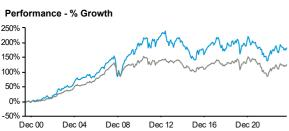
Currency Risk: The value of investments in assets that are denominated in currencies other than the base currency will be affected by changes in the relevant exchange rates which may cause a decline. Interest Rate Risk: A rise or fall in interest rates causes fluctuations in the value of fixed income securities, which may result in a decline or an

e in the value of such investments

Market Risk / Emerging Markets: Emerging markets will generally be subject to greater political, market, counterparty and operational risks. Special Country Risk / China: Changes in China's political, social or economic policies may significantly affect the value of the Fund's investments. China's tax law is also applied under policies that may change without notice and with retrospective effect. List Not Exhaustive: This list of risk factors is not exhaustive. Please refer to the relevant Fund's prospectus

Fund performance

Performance in %	Cumulative							Annualised		
	YTD	1M	3M	1Y	3Y	5Y	Since launch	3Y	5Y	Since launch
Fund	-3.62	2.55	2.62	-2.42	-5.62	-7.80	182.78	-1.91	-1.61	4.38
Benchmark	-1.52	2.27	2.80	0.08	-7.03	-5.02	125.36	-2.40	-1.02	3.40
Rolling performance										
Jul - Jul (%)		2019 - 2	020	2020 - 2	021	2021 - 20	022	2022 - 2023	20	023 - 2024
Fund		-2	2.73	C	.43	-15	.16	14.00		-2.42
Benchmark		-(0.81	3	5.00	-18	.70	14.25		0.08





Portfolio statistics

Fund statistics

Statistic

Statistic	Fund	Benchmark
Average maturity in years	7.14	7.26
Modified duration	5.03	5.03
Yield to maturity (%)	7.53	6.79

Calendar year performance in %



Key to charts and tables:

Fund: GAM Local Emerging Bond B USD Acc Benchmark: JPM GBI-EM Global Diversified Composite in USD

Past performance is not an indicator of future performance and current or future trends. The performance values refer to the net asset value and are calculated without the commission and costs incurred on issue, redemption or swapping (e.g. transaction and custody costs of the investor). The fund does not include the security of capital which is characteristic of a deposit with a bank or building society. The indications are based on figures denominated in USD. If this currency is different from the currency of the country in which the investor is resident, the return may increase or decrease as a result of currency fluctuations. Indices cannot be purchased directly

Before subscribing, please read the prospectus and the KID/KIID which are available at www.gam.com or from your distributor.

Benchmark: Until 01 07 2019 JPM FLMI+ Composite Unhedged

Investments

Risk profile Lower risk



Fund facts

Fund management company: GAM (Luxembourg) S A Investment management company: GAM International Management Limited Fund managed by: Paul McNamara, Michael Biggs, Markus Heider Legal structure: SICAV (LU) - Partie I Domicile: Luxembourg Benchmark: JPM GBI-EM Global Diversified Composite in USD IA Sector: Global Emerging Markets Bond - Local Currency Inception date of the fund: 28.04.2000 Inception date of the class: 28.04.2000 Total fund assets: USD 355.23 m Base currency of the class: USD Currency hedging: not hedged against base currency Dealing day: Daily Subscriptions (Cut off): Daily (15:00 CET) Redemptions (Cut off): Daily (15:00 CET) Management fee: 1.40% Please see the current fund prospectus for further details on fees and charges Ongoing charge: 1.95%, 31.12.2023 ISIN: LU0107852195 Bloomberg: JBLEMBB LX SEDOL: B8K5DZ6 Valoren: 1047925 WKN: 933785 Data sources: RIMES, Bloomberg

Contact details

GAM (Luxembourg) S.A. Grand-Rue 25 1661 Luxembourg Tel: +352 26 48 44 01

Fund Benchmark

10.63

n.a.

n.a.

-0.55

n.a.

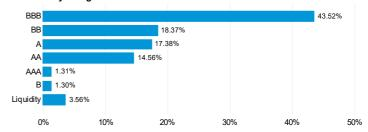
For updates on this fund see www.gam.com. Access may be subject to certain restrictions.



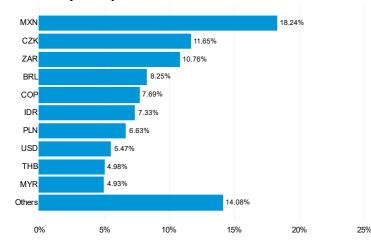
Asset allocation

l op 10 holdings	
Name	% of Fund
Mexican Bonos 8.5% 31/05/2029	12.91
Czech Republic Government Bond 1.2% 13/03/2031	7.41
Republic of South Africa Government Bond 8.5% 31/01/2037	6.21
Brazil Notas do Tesouro Nacional Serie F 10% 01/01/2029	5.54
Republic of Poland Government Bond 2.75% 25/04/2028	4.33
Rec Fxd MXN 8.31 (12May23-05May28) v MXIBTIIE28 @	4.16
Colombian TES 7% 30/06/2032	3.79
Mexican Bonos 10% 20/11/2036	3.65
Thailand Government Bond 1.45% 17/12/2024	3.61
Malaysia Government Bond 3.844% 15/04/2033	3.17
Total	54.78

Breakdown by rating



Breakdown by currency



Allocations and holdings are subject to change. Past performance is not an indicator of future performance and current or future trends.

Breakdown by currency: Derivative financial instruments are taken into account with their exposure in the fund breakdowns. The sum of the breakdowns may deviate from 100% if the fund is invested in these instruments. The base currency of this sub fund is defined in the prospectus. Breakdown by rating: Based on a GAM composite rating which is calculated using an average of various ratings. If the average does not correspond to one of the available categories (e.g. average between

AA/AA-/A), the lower rating is used (adjusted downward).

Glossary

Average maturity in years: Average maturity calculates the average maturity period for all the bonds in a portfolio.

Modified duration: a risk indicator that measures the effect of price fluctuations on a bond issue or a portfolio of bond issues

Ongoing charge: the ongoing charge is a measure of the annual expenses incurred by a fund and is expressed as a percentage. It allows an accurate comparison of the costs of funds from different companies to be made.

Risk rating: The summary risk indicator is a combination of a market risk measure and credit risk measure. The market risk measure is based on an annualized volatility measure , calculated over the last 5 years of history if available. Where 5 years' performance history is not available the data is supplemented by proxy fund, benchmark data or a simulated historical series as appropriate. This profile is determined using historical data, as such may not be a reliable indication for the future risk profile. The credit risk measure is assessing credit and concentration risk within the portfolio. The indicators are not guaranteed and may shift over time. The lowest category does not mean 'risk free'.

Yield to maturity (%): the yield to maturity is the average yield generated by an investment each year if it is held until expiry

Important legal information

Source: GAM, unless otherwise stated, (Where applicable and, unless otherwise noted, performance is shown net of fees, on a NAV to NAV basis). GAM has not independently verified the information form other sources and GAM gives no assurance, two spressed or implied, as to whether such information is accurate, the or complete. This document is not independently verified the information is accurate, the or complet. This document is on existicance, expressed bereformed to a sub-indication sonationate of the source intervent the intervent of the intervent of the intervent of the intervent of the environment of the intervent of the environment of the intervent of the intervent of the observent of the origin of the observent of the ob

GAM Investments

representative: Swedbank AS, Balasta dambis 1a, LV-1048 Riga or at www.gam.com LIECHTENSTEIN: The legal documents in English and the KID/KIID in German, can be obtained free of charge from the hittorized representative: Swedbank AB, Konstitucijos pr. 204, LT - 0.3502 Vilnitos or at www.gam.com. LIEMERLANDS: The English version of the prospectus and the Libruanian version of the KID/KIID can be obtained free of charge, from GAM (Luxembourg) SA or on the internet at www.gam.com. NETHERLANDS: The English version of the prospectus and the DUth version of the KID/KIID can be obtained free of charge, on the internet at www.gam.com. NETHERLANDS: The English version of the KID/KIID can be obtained, free of charge, on the internet at www.gam.com. SPAIN: The legal documents can be obtained free of charge, from the KID/KIID Spanish, free of charge, from the Paying Agent in Spain, ATL 12 Capital Inversion of the SUD/KIID can be warm.com. SWEDEN: The English version of the prospectus and the Paying Agent in Spain, ATL 12 Capital Inversiones AV. S.A. Montabian 9, 28014 Madrid or on the internet at www.gam.com. Paying Agent in Spain, ATL 12 Capital Inversiones AV. S.A. Montabian 9, 28014 Madrid or on the internet at www.gam.com. Paying Agent in Spain, ATL 12 Capital Inversiones AV. S.A. Montabian 9, 28014 Madrid or on the internet at www.gam.com. Paying Agent in Spain, ATL 12 Capital Inversion of the Size Strees thank international GmbH, Murich, Jurich Branch, Beethovenstrasse 19, CH-8027 Zurich. UNITED KINGDOM: As far as UCITS described herein are recognised schemes under section 26 of the Financial Services and herein the Size Strees thank international GmbH, Murich, Jurich Branch, Beethovenstrasse 19, CH-8027 Zurich. UNITED KINGDOM: As far as UCITS described herein are not registered for public sale or private placement except for som of the informatic and regulated by the FCA) or on the internet at www.gam.com. Investment Tirus and Investment Truns and Exchange Law (the FIEL). Therefore, none of the Shares of the funds me