





# New Capital US Small Cap Growth Fund (USD I Acc)

**EQUITY** 

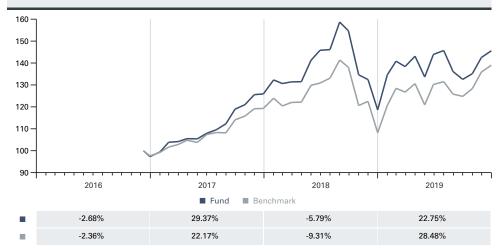
# **Fund Objective**

The New Capital US Small Cap Growth Fund seeks to achieve capital appreciation through investment in a portfolio of US

The Fund aims to outperform the Russell 2000 Growth Index over a full market cycle, by investing in a select number of smallcap US company stocks. Targeted companies are market share leaders or emerging leaders, that serve a large and growing total addressable market.

As of the 30th April 2019, the benchmark shown in this document has been updated to the Total Return version of the Russell 2000 Growth Index, as opposed to the Price Return version that was shown previously.

## Performance & Calendar Year Returns



Past performance is not necessarily a guide to the future. The value of your investments and the income from them may fall as well as rise as a result of market as well as currency fluctuations and you may not get back the full amount invested. Fund performance is net of fees and representative of the USD I Acc Share Class and shows a maximum of five previous calendar years and current year to date (computed on a NAV to NAV basis). Where share class inception begins prior to the five previous years the chart has been rebased to 100. Where the Fund has fewer than five full years of performance, returns are shown from the inception date. Source: EFG Asset Management, Bloomberg. As at 31 December 2019.

#### **Fund Details**

Tim Butler

Inception Date

09 December 2016

AUM (millions) USD 91.21

Base Currency

USD

Price Reporting Financial Times, Bloomberg,

Micropal, Lipper

Benchmark / Reference Index

Russell 2000 Growth Total Return Index

Investment Manager

EFG Asset Management (UK) Limited

Subscription/Redemption Daily 16:00 (Irish Time)

Accounting Period

30 June

#### Share Class Details

09 December 2016

USD 145.60

Ongoing Charge Figure (OCF) 1.11%

Minimum Investment Initial: USD 1,000,000 Subsequent: USD 100,000

Dividend (for income classes)

ISIN: IE00BYX8VM74 Bloomberg Code: NCSGUIA ID

## Performance Table

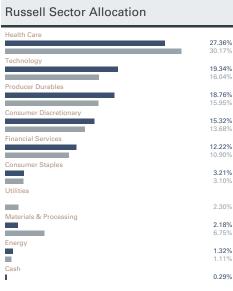
	Fund	Benchmark	Difference
1 Month	2.15%	2.29%	-0.15%
3 Months	9.85%	11.39%	-1.54%
6 Months	1.17%	6.75%	-5.58%
YTD	22.75%	28.48%	-5.73%
1 Year	22.75%	28.48%	-5.73%
3 Years Annualised	14.37%	12.49%	1.88%
Since Inception Annualised	13.07%	11.37%	1.70%
Since Inception	45.60%	39.00%	6.60%

# Top 10 Holdings

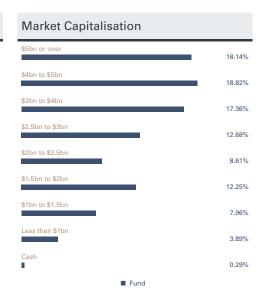
Holding	
Horizon Therapeutics PLC.	2.65%
Hamilton Lane, Inc. Class A	2.22%
WESTERN ALLIANCE BANCORP	2.10%
Teladoc Health, Inc.	2.10%
TriState Capital Holdings, Inc.	2.05%
Global Blood Therapeutics, Inc.	2.04%
Halozyme Therapeutics, Inc.	1.94%
Amedisys, Inc.	1.83%
Exponent, Inc.	1.82%
uniQure N.V.	1.80%

# **Financial Ratios**

% Active Share	86.30%	Forward Yield	0.79%
Total Number of Securities	80	Forward P/E	38.28
Price/book	4.11	Long Term Growth Portfolio Earnings Per	
Price Earnings	102.54	Share (LTG EPS)	
		Average Market Capitalisation (Million)	3,411







# Statistics

Risk Capital		US Small Cap Growth nd USD I Acc	Russell 2000	Growth Total Return Index
	3 Years	Since Inception	3 Years	Since Inception
Standard Deviation Annualised	17.59%	17.49%	16.60%	16.49%
Sharpe Ratio (2%) Annualised	0.74	0.67	0.67	0.61
Sortino Ratio (2%) Annualised	1.00	0.89	0.85	0.76
Comparison to Benchmark	3 Years	Since Inception		
Alpha	0.13	0.12		
Beta	1.02	1.02		
Correlation	0.96	0.96		
Tracking Error	4.70%	4.64%		
R-Squared	0.93	0.93		
Information Ratio	0.40	0.36		

## Fund Contacts

Investment Manager and Global Distributor EFG Asset Management (UK) Limited: Leconfield House Curzon Street London W1J 5JB

Tel: +44 (0) 207 412 3877 Fax: +44 (0) 207 872 3706

Email: enquiries@newcapitalfunds.com

#### Dealing

HSBC Securities Services (Ireland) DAC 1 Grand Canal Square, Grand Canal Harbour, Dublin 2. Ireland

Tel: +353 (0) 1 635 6790 Fax: +353 (0) 1 649 7560 For dealing enquiries email: newcapital@hsbc.com

All Sources: EFG Asset Management (UK) Limited ("EFGAM"), Bloomberg, Morningstar as at end of the month. This document does not constitute an offer to sell, solicit or buy any investment product or service, and is not intended to be a final representation of the terms and conditions of any product or service. The investments mentioned in this document may not be suitable for all recipients and you should seek professional advice if you are in doubt. Clients should obtain legal/taxation advice suitable to their particular circumstances. Investors should carefully read the Prospectus and the Key Investor Information Document (KIID) before investing. This information is only directed at persons residing in jurisdictions where the Fund is authorised for distribution. This document may not be reproduced or disclosed (in whole or in part) to any other person without our prior written permission. Although information in this document has been obtained from sources believed to be reliable, EFGAM does not represent or warrant its accuracy, and such information may be incomplete or condensed. All estimates and opinions in this document constitute our judgment as of the date of the document and may be subject to change without notice. EFGAM will not be responsible for the consequences of reliance upon any opinion or statement contained herein, and expressly disclaims any liability, including incidental or consequential damages, arising from any errors or omissions. The value of investments and the income derived from them can fall as well as rise, and you may not get back the amount originally invested. Past performance is no indicator of future performance. Investment products may be subject to investment risks, involving but not limited to, currency exchange and market risks, fluctuations in value, liquidity risk and, where applicable, possible loss of principal invested. The information contained in this fact sheet is merely a brief summary of key aspects of the New Capital UCITS Fund plc (the "Fund"). More complete in

Issued by EFGAM which is authorised and regulated by the Financial Conduct Authority. Registered number: 7389736. Registered address: EFG Asset Management (UK) Limited, Leconfield House, Curzon Street, London W1J 5JB, United Kingdom.

# Performance (%)

New Capita	al US Smal	II Cap Grov	wth Fund l	JSD O Acc	: (ISIN: IE0	0BYX8VL6	67)						
Year	Jan	Feb	Mar	Apr	May	Jun	Jul	Aug	Sep	Oct	Nov	Dec	YTD
2019	13.45%	4.55%	-1.79%	3.36%	-6.69%	7.65%	1.18%	-6.62%	-2.69%	1.91%	5.42%	2.09%	21.96%
2018	5.01%	-1.30%	0.53%	0.01%	7.37%	3.17%	0.16%	8.54%	-2.56%	-13.04%	-1.66%	-10.50%	-6.41%
2017				3.72%	-0.16%	2.36%	1.44%	2.45%	5.85%	1.68%	3.71%	0.22%	23.24%
Inception [	Date: 12 Ap	ril 2017											

New Capita	al US Smal	l Can Grov	wth Fund (	GBP Unhe	daed Acc (	ISIN: IF00	RYX8VY96	3)					
Year	Jan	Feb	Mar	Apr	May	Jun	Jul	Aug	Sep	Oct	Nov	Dec	YTD
2019	9.92%	3.47%	0.29%	3.37%	-3.42%	6.66%	5.22%	-6.04%	-3.79%	-2.90%	5.51%	-0.25%	18.08%
2018	0.05%	1.95%	-1.21%	1.91%	11.22%	4.04%	0.87%	9.59%	-2.84%	-11.23%	-1.46%	-10.29%	0.15%
2017			-2.62%	-2.13%	-0.05%	1.77%	-0.00%	4.88%	1.67%	2.77%	1.80%	0.34%	8.51%

Inception Date: 02 March 2017

New Capit	al US Smal	اا Cap Gro۱	wth Fund l	JSD I Acc	(ISIN: IE00	BYX8VM7	74)						
Year	Jan	Feb	Mar	Apr	May	Jun	Jul	Aug	Sep	Oct	Nov	Dec	YTD
2019	13.51%	4.60%	-1.74%	3.42%	-6.63%	7.70%	1.24%	-6.57%	-2.64%	1.97%	5.47%	2.15%	22.75%
2018	5.07%	-1.25%	0.58%	0.07%	7.43%	3.22%	0.22%	8.60%	-2.51%	-12.99%	-1.61%	-10.45%	-5.79%
2017	2.17%	4.44%	0.30%	1.28%	-0.10%	2.41%	1.50%	2.51%	5.91%	1.74%	3.76%	0.27%	29.37%
2016												-2.68%	-2.68%

Inception Date: 09 December 2016

# Specifications

	USD O Acc	GBP Unhedged Acc	USD I Acc		
Morningstar Rating™					
Minimum Initial Investment	USD 10,000	GBP 1,000,000	USD 1,000,000		
Minimum Subsequent Investment	USD 1,000	GBP 100,000	USD 100,000		
Ongoing Charge Figure (OCF)	1.76%	1.11%	1.11%		
Sedol Numbers	BYX8VL6	BYX8VY9	BYX8VM7		
ISIN	IE00BYX8VL67	IE00BYX8VY96	IE00BYX8VM74		
Bloomberg Code	NCSGUOA ID	NCSGGIA ID	NCSGUIA ID		
Currency Exposure	USD	GBP	USD		
Valuation Currency	USD	GBP	USD		
NAV as at 31 December 2019	USD 139.81	GBP 128.32	USD 145.60		

All Sources: EFG Asset Management (UK) Limited ("EFGAM"), Bloomberg, Morningstar as at end of the month. This document does not constitute an offer to sell, solicit or buy any investment product or service, and is not intended to be a final representation of the terms and conditions of any product or service. The investments mentioned in this document may not be suitable for all recipients and you should seek professional advice if you are in doubt. Clients should obtain legal/taxation advice suitable to their particular circumstances. Investors should carefully read the Prospectus and the Key Investor Information Document (KIID) before investing. This information is only directed at persons residing in jurisdictions where the Fund is authorised for distribution. This document may not be reproduced or disclosed (in whole or in part) to any other person without our prior written permission. Although information in this document has been obtained from sources believed to be reliable, EFGAM does not represent or warrant its accuracy, and such information may be incomplete or condensed. All estimates and opinions in this document constitute our judgment as of the date of the document and may be subject to change without notice. EFGAM will not be responsible for the consequences of reliance upon any opinion or statement contained herein, and expressly disclaims any liability, including incidental or consequential damages, arising from any errors or omissions. The value of investments and the income derived from them can fall as well as rise, and you may not get back the amount originally invested. Past performance is no indicator of future performance. Investment products may be subject to investment risks, involving but not limited to, currency exchange and market risks, fluctuations in value, liquidity risk and, where applicable, possible loss of principal invested. The information contained in this fact sheet is merely a brief summary of key aspects of the New Capital UCITS Fund plc (the "Fund"). More complete information on the Fund can be found in the prospectus or key investor information document, and the most recent audited annual report and the most recent semi-annual report. Some funds may have high volatility owing to portfolio composition or the portfolio management techniques utilised or be subject to various other risk factors. Such risks are set out in the Prospectus and KIID. These documents constitute the sole binding basis for the purchase of Fund units. Not all sub-funds will necessarily be registered or authorised for sales in all jurisdictions or be available to all investors. Copies of these documents are available free of charge and may be obtained at the registered office of the Fund at 5 George's Dock, IFSC, Dublin 1, Ireland; in Germany from the German information agent, HSBC Trinkaus & Burkhardt AG, Königsallee 21/23, 40212 Düsseldorf, Germany; in France from the French centralizing agent, Societe Generale, 29, boulevard Haussmann - 75009 Paris, France; in Luxembourg from the Luxembourg paying agent, HSBC Securities Services (Luxembourg) S.A., 16 boulevard d'Avranches, L-1160 Luxembourg, RCS Luxembourg, B28531; in Austria from the Austrian paying and information agent, Erste Bank der oesterreichischen Sparkasse AG Graben 21, 1010 Vienna, Austria; in Sweden from the Swedish paying agent, MFEX Mutual Funds Exchange AB, Linnégatan 9-11, 11 447 Stockholm, Sweden; and in Switzerland from the Swiss representative, CACEIS (Switzerland) SA, Route de Signy 35, CH-1260 Nyon 2 and the paying agent, EFG Bank SA, 24 Quai du Seujet, CH-1211, Geneva 2, Switzerland.

Issued by EFGAM which is authorised and regulated by the Financial Conduct Authority. Registered number: 7389736. Registered address: EFG Asset Management (UK) Limited, Leconfield House, Curzon Street, London W1J 5JB, United Kingdom.