BGF Strategic Global Bond Fund Class E2 Hedged

JUNE 2018 FACTSHEET

Performance, Portfolio Breakdowns and Net Asset information as at: 30-Jun-2018. All other data as at: 10-Jul-2018.

Investors should read the Key Investor Information Document and Prospectus prior to investing.

FUND OVERVIEW

The Fund aims to maximise the return on your investment through a combination of capital growth and income on the Fund's assets. The Fund invests at least 70% of its total assets in fixed income securities on a global basis. These include bonds and money market instruments (i.e. debt securities with short term maturities). The Fund may invest in the full range of fixed income securities which may include investments with a relatively low credit rating or which are unrated. The Fund may also invest in equity securities (i.e. shares) and cash.

GROWTH OF HYPOTHETICAL 10,000 10,500



Share Class and Benchmark performance displayed in EUR. Source: BlackRock. Performance is shown on a Net Asset Value (NAV) basis, with gross income reinvested. Past performance is not a guide to future

% CALENDAR YEAR RETURNS

| | 2017 | 2016 | 2015 | 2014 | 2013 |
|-------------|------|------|------|------|------|
| Share Class | 3.47 | N/A | N/A | N/A | N/A |
| Benchmark | 8.17 | N/A | N/A | N/A | N/A |

Share Class performance is calculated on a Net Asset Value (NAV) basis, net of fees in the dealing currency specified and do not include sales charge or taxes. Returns assume reinvestment of any distributions. Past performance is not a guide to future performance and should not be the sole factor of consideration when

CUMULATIVE & ANNUALIZED PERFORMANCE

| | Cumulative (%) | | | | Annualized (% p.a.) | | | |
|---------------|----------------|--------|--------|--------|---------------------|---------|---------|--------------------|
| | 1m | 3m | 6m | YTD | 1 Year | 3 Years | 5 Years | Since Inception |
| Share Class | -1.04% | -4.40% | -3.05% | -3.05% | -2.95% | N/A | N/A | -2.34% |
| Benchmark | -0.62% | -3.36% | -2.03% | -2.03% | 0.98% | N/A | N/A | 0.31% |
| Quartile Rank | 4 | 4 | 3 | 3 | 4 | N/A | N/A | N/A |

The figures shown relate to past performance. Past performance is not a reliable indicator of future results and should not be the sole factor of consideration when selecting a product or strategy. Share Class and Benchmark performance displayed in EUR, hedged fund benchmark performance is displayed in USD. Performance is shown on a Net Asset Value (NAV) basis, with gross income reinvested where applicable. The return of your investment may increase or decrease as a result of currency fluctuations if your investment is made in a currency other than that used in the past performance calculation. Source: BlackRock

Key Risks: All financial investments involve an element of risk. Therefore, the value of your investment and the income from it will vary and your initial investment amount cannot be guaranteed. Overseas investment will be affected by movements in currency exchange rates. The fund invests in fixed interest securities such as corporate or government bonds which pay a fixed or variable rate of interest (also known as the 'coupon') and behave similarly to a loan. These securities are therefore exposed to changes in interest rates which will affect the value of any securities held. The Fund invests in fixed interest securities issued by companies. There is a risk of default where the issuing company may not pay income or repay capital to the Fund when due. The Fund's investments may have low liquidity which often causes the value of these investments to be less predictable. In extreme cases, the Fund may not be able to realise the investment at the latest market price or at a price considered fair. The Fund uses derivatives as part of its investment strategy. Compared to a fund which only invests in traditional instruments such as stocks and bonds, derivatives are potentially subject to a higher level of risk. The insolvency of any institutions providing services such as safekeeping of assets or acting as counterparty to derivatives or other instruments, may expose the Fund to financial loss

(Continued on page 2)



Capital at risk. All financial investments involve an element of risk. Therefore, the value of your nvestment and the income from it will vary and our initial investment amount cannot be guaranteed.

KEY FACTS

Asset Class Fixed Income Morningstar Category Global Flexible Bond - EUR Hedged **Fund Launch Date** 21-Jul-2016 **Unit Class Launch Date** 21-Jul-2016 Fund Base Currency USD **Share Class Currency EUR** Fund Size (AUM) 51.73 USD Benchmark BBG Barc 80% Global Agg ex EM 20% EM ex Korea Index **Domicile** Luxembourg **Fund Type UCITS** ISIN LU1414096468 **Bloomberg Ticker** BGSGE2H **Distribution Type** Accumulating Minimum Initial Investment 5,000 USD³ or currency equivalent

PORTFOLIO MANAGEMENT

Rick Rieder (Since: 21 Jul 2016) Amer Bisat (Since: 22 Jul 2016) Bob Miller (Since: 22 Jul 2016) Scott Thiel (Since: 21 Jul 2016)

TOP HOLDINGS (%)

| TREASURY NOTE (OLD) 2.75 05/31/2023 | 10.58 |
|---|-------|
| TREASURY NOTE (OLD) 2.5 05/31/2020 | 5.89 |
| FNMA 30YR TBA(REG A) 4 07/12/2018 | 4.41 |
| TREASURY (CPI) NOTE 0.125 04/15/2021 | 4.01 |
| TREASURY NOTE 2.625 02/28/2023 | 2.91 |
| JAPAN (GOVERNMENT OF) 10YR #21 0.1 03/ | |
| 10/2026 | 2.87 |
| JAPAN (GOVERNMENT OF) 10YR #19 0.1 09/ | |
| 10/2024 | 2.61 |
| ITALY (REPUBLIC OF) RegS 0.5 04/20/2023 | 2.51 |
| FNMA 15YR TBA 3 07/17/2018 | 2.45 |
| TREASURY NOTE (20LD) 2.75 04/30/2023 | 2.33 |
| Total of Portfolio | 40.57 |
| | |

Holdings subject to change

Key Risks Continued: The Fund's investments may have low liquidity which often causes the value of these investments to be less predictable. In extreme cases, the Fund may not be able to realise the investment at the latest market price or at a price considered fair. The Fund uses derivatives as part of its investment strategy. Compared to a fund which only invests in traditional instruments such as stocks and bonds, derivatives are potentially subject to a higher level of risk. The insolvency of any institutions providing services such as safekeeping of assets or acting as counterparty to derivatives or other instruments, may expose the Fund to financial loss

| SECTOR BREAKDOWN (%) | | | | |
|----------------------|-------|-----------|-------|--|
| | Fund | Benchmark | +/- | |
| Global Government | 80.01 | 53.51 | 26.50 | |
| US Agency | 15.29 | 10.08 | 5.21 | |
| Emerging Market Debt | 11.68 | 20.15 | -8.47 | |
| Global IG Credit | 7.24 | 15.13 | -7.90 | |
| Securitized Assets | 5.42 | 0.87 | 4.54 | |
| US Municipals | 0.14 | 0.22 | -0.08 | |
| Cash | -0.97 | 0.00 | -0.97 | |

-0.97

-1 81

-16.06

0.02

0.00

0.00

-1.00

-1 81

-16.06

Other Global HY Credit

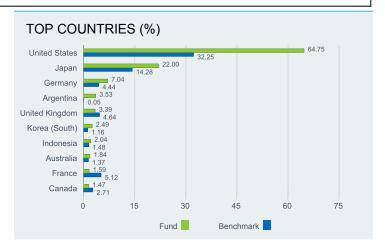
Net Derivatives

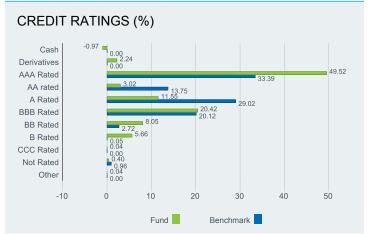
Negative weightings may result from specific circumstances (including timing differences between trade and settlement dates of securities purchased by the funds) and/or the use of certain financial instruments, including derivatives, which may be used to gain or reduce market exposure and/or risk management. Allocations are subject to change.


| PORTFOLIO CHARACTERISTICS | |
|-------------------------------------|------------|
| Effective Duration (years) | 5.20 |
| Nominal Weighted Average Life (WAL) | 6.94 Years |
| Yield to Worst (%) | 3.91 |
| Yield to Maturity | 4.12% |

| FEES AND EXPENSES | |
|--------------------|-------|
| Max Initial Charge | 3.00% |
| Max Exit Fee | 0.00% |
| Ongoing Charge | 1.74% |
| Performance Fee | 0.00% |









IMPORTANT INFORMATION:

This material has been produced by BlackRock® for educational purposes only and does not constitute investment advice, or an offer or solicitation to sell or a solicitation of an offer to buy any shares of any fund (nor shall any such shares be offered or sold to any person) in any jurisdiction in which an offer, solicitation, purchase or sale would be unlawful under the securities laws of that jurisdiction. Before investing, you should consider the investment objectives, charges and expenses and the variety of risks (in addition to those described in the risk sections) of any applicable issuance documents. Certain share classes of certain Fund(s) mentioned in this document are registered for public distribution only in Spain, Portugal and Chile alongside each Prospectus for the Fund. In Spain, Fund(s) are registered with the number 140 in the Comisión Nacional del Mercado de Valores de España (CNMV). In Portugal, Fund(s) are registered with the Comissão do Mercado de Valores Mobiliários (CMVM). In Chile, Fund(s) are registered with the Superintendencia de Valores y Seguros (SVS) and for Fund(s) that are not registered they are subject to General Rule No. 336 and will not be supervised by the SVS. In Colombia, the sale of a Fund is addressed to less than one hundred specifically identified investors, and therefore may only be promoted or marketed in Colombia or to Colombian residents in compliance with Decree 2555 of 2010 and other applicable rules. No securities regulator in any country within Latin America or Iberia has confirmed the accuracy of any information contained herein. BlackRock Global Funds (BGF) is an open-ended investment company established in Luxembourg which is available for sale in certain jurisdictions only. BGF is not available for sale in the U.S. or to U.S. persons. Product information concerning BGF should not be published in the U.S. It is recognized under Section 264 of the Financial Services and Markets Act 2000. BlackRock Investment Management (UK) Limited is the UK distributor of BGF. Most of the protections provided by the UK regulatory system, and the compensation under the Financial Services Compensation Scheme, will not be available. A limited range of BGF sub-funds have a reporting fund status A sterling share class that seeks to comply with UK Reporting Fund Status requirements. Subscriptions in BGF are valid only if made on the basis of the current Prospectus, the most recent financial reports and the Key Investor Information Document, which are available on our website. Prospectuses, Key Investor Information Documents and application forms may not be available to investors in certain jurisdictions where the Fund in question has not been authorized. Issued by BlackRock Investment Management (UK) Limited (authorized and regulated by the Financial Conduct Authority). Registered office: 12 Throgmorton Avenue, London, EC2N 2DL. Registered in England No. 2020394. Tel: +44 (0) 20 7743 3000. For your protection, telephone calls are usually recorded. BlackRock is a trading name of BlackRock Investment Management (UK) Limited. The Morningstar Analyst Rating is not a credit or risk rating. It is a subjective evaluation performed by the manager research analysts of Morningstar. Morningstar evaluates funds based on five key pillars, which are process, performance, people, parent, and price. Analysts use this five pillar evaluation to determine how they believe funds are likely to perform over the long term on a riskadjusted basis. They consider quantitative and qualitative factors in their research, and the weighting of each pillar may vary. The Analyst Rating scale is Gold, Silver, Bronze, Neutral, Negative. A Morningstar Analyst Rating of Gold, Silver, or Bronze reflect an Analyst's conviction in a fund's prospects for outperformance. Analyst Ratings are continuously monitored and reevaluated at least every 14 months. For more detailed information about Morningstar's Analyst Rating, including its methodology, please go to http://corporate.morningstar.com/us/documents/MethodologyDocuments/AnalystRatingforFundsMethodology.pdf. The Morningstar Analyst Rating should not be used as the sole basis in evaluating a mutual fund. Morningstar Analyst Ratings are based on Morningstar's current expectations about future events; therefore, in no way does Morningstar represent ratings as a guarantee nor should they be viewed by an investor as such. Morningstar Analyst Ratings involve unknown risks and uncertainties which may cause Morningstar's expectations not to occur or to differ significantly from what we expected Morningstar rates mutual funds from one to five stars based on how well they've performed (after adjusting for risk and accounting for all sales charges) in comparison to similar funds. Within each Morningstar Category, the top 10% of funds receive five stars, the next 22.5% four stars, the middle 35% three stars, the next 22.5% two stars, and the bottom 10% receive one star. Funds are rated for up to three time periods--three-, five-, and 10 years--and these ratings are combined to produce an overall rating. Funds with less than three years of history are not rated. Ratings are objective, based entirely on a mathematical evaluation of past performance. They're a useful tool for identifying funds worthy of further research, but shouldn't be considered buy or sell recommendations. Morningstar Rating metrics. Morningstar, Inc.® 2018. All rights reserved. The information contained herein; (1) is proprietary to Morningstar and/or its affiliates; (2) may not be copied or distributed; (3) is not warranted to be accurate, complete or timely. Neither Morningstar nor its content providers are responsible for any damages or losses arising from any use of this information. Past performance is no guarantee of future results. © 2018 BlackRock, Inc. All Rights reserved. BLACKROCK, BLACKROCK SOLUTIONS, iSHARES, iTHINKING, BUILD ON BLACKROCK, SO WHAT DO I DO WITH MY MONEY, BUILT FOR THESE TIMES and the stylized i logo are registered and unregistered trademarks of BlackRock, Inc. or its subsidiaries in the United States and elsewhere. All other trademarks are those of their respective owners. LA-0544

BLACKROCK®

GLOSSARY

Ongoing Charge: is a figure representing all annual charges and other payments taken from the fund.

 $\begin{tabular}{lll} \bf Quartile & \bf Rank: categorizes & a fund into four equal bands based on their performance over a specified period within the relevant Morningstar's sector. The top or first quartile contains the top 25% of funds, through to the bottom or 4th quartile which contains the bottom 25% of funds. \\ \end{tabular}$

SRRI: is a value based on the volatility of the fund, which gives an indication of the overall risk and reward profile of the Fund.

Performance Fee: is charged on any returns that, subject to a High Water Mark, the Fund achieves above it's performance fee benchmark. Please refer to the Prospectus for further information.