

**MONTHLY SUMMARY REPORT: 30 NOVEMBER 2023** 

REPORTING CLASS: Man GLG Global Emerging Markets Debt Total Return D USD

#### FUND DESCRIPTION

The Fund's investment objective is to achieve an attractive risk-adjusted return in all market conditions over the long term primarily through investment in a portfolio of fixed income securities denominated in local currency or in the currencies of OECD countries and/or derivatives. The fixed income securities will typically either be issued by companies which provide exposure to emerging markets or which have their registered office in emerging markets around the world, or be issued or guaranteed by governments, government agencies and supranational bodies in emerging markets. The Fund is actively managed.

A complete description of fund aims is set out in the fund's prospectus.

#### **FUND RISKS**

The value of your investment and the income from it may rise as well as fall and you may not get back the amount originally invested. Prior to investing in the Fund investors should carefully consider the risks associated with investing, whether the Fund suits their investment requirements and whether they have sufficient resources to bear any losses which may result from an investment in the Fund. Investors should only invest if they understand the terms on which the Fund is offered. Investors should consider the following risks and where appropriate seek professional advice before investing: Investment Objective Risk, Market Risk, Counterparty Risk, Currency Risk, Liquidity Risk, Financial Derivatives Instruments, Leverage Risk, Emerging Markets, Non-Investment Grade Securities. More details can be found in the risk glossary. Prior to making investments investors should read and consider the fund's offering documents.

# DISCRETE PERFORMANCE 30 Nov 18 - 30 Nov 19 - 30 Nov 20 - 30 Nov 21 - 30 Nov 22 - 30 Nov 19 30 Nov 20 30 Nov 21 30 Nov 22 30 Nov 23 Reporting Class -1.98% 2.52% -1.15% 0.23% -6.68%



Source: Man Group plc (30 November 2023)

PERFORMANCE RETURNS	
	Reporting
	Shareclass
1 Month	-1.23%
3 Months	-1.42%
6 Months	-5.68%
YTD	-6.77%
1 Year	-6.68%
3 Years	-7.54%
5 Years	-7.09%
Since Inception	-0.47%

# SYNTHETIC RISK & REWARD INDICATOR (SRRI) Lower Risk Typically Lower Rewards Typically Higher Rewards 1 2 3 4 5 6 7

See Glossary for an explanation of the SRRI Calculation

MORNINGSTAR RATING™

\*\*\*

FUND DETAILS	
Inception Date <sup>1</sup>	04 May 2016
Fund Size	USD 477,310,294
Portfolio Manager(s)	Guillermo Osses, Lisa Chua, Phil Yuhn
Structure	UCITS
Domicile	Ireland
Valuation Frequency	Daily
Dealing Frequency	Daily
Subscriptions	Before 13:00 (Dublin) on dealing date
Redemptions	Before 13:00 (Dublin) on dealing date
Investment Type	Accumulating
Ongoing Charge Figure (OCF)¹	1.72%

 $^{\mbox{\tiny 1}}$  Refers to the reporting share class only. Other classes may differ.

PERFORMANCE STATISTICS (SINCE INCEPTION)	
	Reporting
	Shareclass
Annualised Return	-0.06%
Annualised Volatility	4.36%

FUND STATISTICS	
	Fund
Yield to Maturity	1.95
External Duration	0.27
Local Duration	-0.23
Spread Duration	-4.53
Average Maturity	0.27
Average Rating of Long Positions (excluding FX)	AAA
Average Rating of Short Positions (excluding FX)	BB+
Number of Securities	13

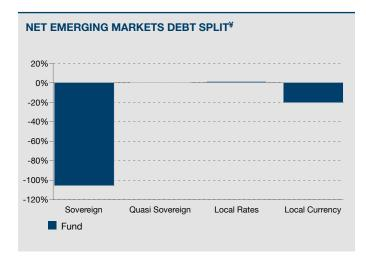
Past Performance is not indicative of future performance. Returns may increase or decrease as a result of currency fluctuations. Performance data is shown net of the reporting class Ongoing Charge Figure (or TER), performance fees and transaction costs and gross of taxes with gross dividend income reinvested, and does not take into account sales and redemption charges where such costs are applicable. Other share classes may charge different fees. This is a marketing communication.

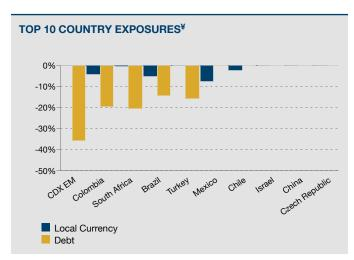


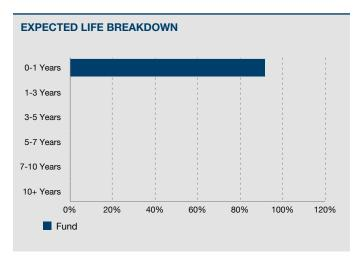
MONTHLY SUMMARY REPORT: 30 NOVEMBER 2023

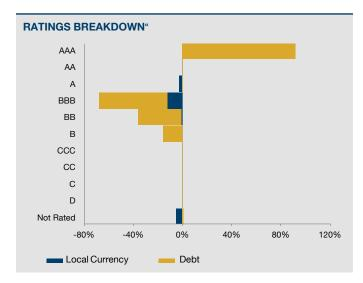
REPORTING CLASS: Man GLG Global Emerging Markets Debt Total Return D USD

#### **FUND ANALYSIS**§









TOP 10 CREDIT EXPOSURES^			
Holdings	Fund Exposure	Issuer Country	Risk Currency
CDS DOW JONES CDX.EM 100(20-Dec-2028)	-36.52%	Global	USD
CDS REPUBLIC OF SOUTH AFRICA GOVERNMENT INTERNATIONAL BOND 100(20-Dec-2028)	-20.47%	South Africa	USD
CDS REPUBLIC OF COLOMBIA 100(20-Dec-2028)	-19.47%	Colombia	USD
CDS THE REPUBLIC OF TURKIYE 100(20-Jun-2028)	-15.73%	Turkey	USD
CDS FEDERATIVE REPUBLIC OF BRAZIL 100(20-Dec-2028)	-14.41%	Brazil	USD
CDS DOW JONES CDX.EM 100(20-Dec-2028)	0.81%	Global	USD

For further information visit: www.man.com Page 2 of 7



**MONTHLY SUMMARY REPORT:** 30 NOVEMBER 2023

REPORTING CLASS: Man GLG Global Emerging Markets Debt Total Return D USD

HISTO	RICAL PER	RFORMAN	ICE										
	Jan	Feb	Mar	Apr	May	Jun	Jul	Aug	Sep	Oct	Nov	Dec	YTD
2016	-	-	-	-	-0.43%	1.73%	0.23%	1.22%	1.07%	0.77%	-0.51%	1.19%	5.37%
2017	1.37%	1.23%	0.20%	-0.02%	-0.08%	0.40%	-1.07%	-0.39%	-0.15%	0.75%	0.06%	-0.71%	1.57%
2018	-1.50%	0.31%	-0.35%	0.92%	1.83%	0.60%	-0.87%	0.13%	-1.16%	0.20%	0.02%	-0.14%	-0.05%
2019	-1.65%	-0.18%	-0.08%	-0.24%	0.47%	-0.47%	-0.64%	0.62%	-0.32%	-0.25%	0.90%	-1.70%	-3.51%
2020	0.71%	2.40%	6.56%	-0.20%	-0.39%	-0.28%	-0.29%	-0.77%	0.22%	-0.91%	-2.56%	-1.48%	2.75%
2021	0.62%	0.40%	0.33%	-1.21%	-0.81%	-0.36%	0.23%	-0.86%	0.75%	-0.03%	1.29%	-1.24%	-0.91%
2022	-0.10%	1.16%	-1.65%	2.51%	-0.78%	2.86%	-0.18%	-0.13%	0.63%	-0.48%	-2.25%	0.10%	1.59%
2023	-0.93%	0.35%	-1.38%	0.29%	0.51%	-2.94%	-2.00%	0.59%	0.83%	-1.01%	-1.23%	-	-6.77%

NAV TABLE											
Class	NAV	2020	2021	2022	ISIN	Minimum Initial	Minimum Additional	Entry Charge‡	Redemption Fee (Up to)	OCF	Performance Fee
D USD	99.53	2.75%	-0.91%	1.59%	IE00BD3B6K23	1,000	-	N/A	N/A	1.72%	N/A
D H CHF	78.59	1.21%	-1.91%	-0.47%	IE00BYXPSM70	1,000	-	N/A	N/A	1.72%	N/A
D H EUR	86.51	1.51%	-1.66%	0.06%	IE00BD3B9479	1,000	-	N/A	N/A	1.71%	N/A
D H GBP	94.80	2.61%	-0.93%	1.66%	IE00BD3B6H93	1,000	-	N/A	N/A	1.72%	N/A
D H NOK	93.00	3.10%	-0.52%	1.78%	IE00BZCGN561	5,000	-	N/A	N/A	1.71%	N/A
DL H EUR	86.51	1.68%	-1.42%	0.15%	IE00BD3B9586	1,000	-	N/A	N/A	1.47%	20.00%
DMF H EUR	83.94	1.74%	-1.41%	0.30%	IE00BD8GL969	1,000	-	N/A	N/A	1.47%	20.00%
DMF USD	96.93	3.01%	-0.67%	1.85%	IE00BD8GLB82	1,000	-	N/A	N/A	1.47%	20.00%
DR USD Net- Dist A	95.62	3.52%	-0.17%	2.34%	IE00BYXQ8195	1,000	-	N/A	N/A	0.97%	N/A
DY H EUR	80.81	1.27%	-1.87%	-0.18%	IE00BF20KP72	1,000	-	N/A	N/A	1.97%	N/A
I H AUD	95.86	3.58%	-0.26%	2.13%	IE00BYVW6714	1,000,000	-	N/A	N/A	0.97%	N/A
I H CHF	84.66	1.94%	-1.12%	0.30%	IE00BD37M355	1,000,000	-	N/A	N/A	0.98%	N/A
I H EUR	91.67	2.28%	-0.92%	0.80%	IE00BD3B6B32	1,000,000	-	N/A	N/A	0.97%	N/A
I H GBP	99.85	3.38%	-0.17%	2.35%	IE00BD3B6C49	1,000,000	-	N/A	N/A	0.97%	N/A
I H SEK	94.37	2.91%	-0.20%	1.73%	IE00BD3B6D55	5,000,000	-	N/A	N/A	0.98%	N/A
IUSD	105.23	3.53%	-0.16%	2.35%	IE00BD3B6F79	1,000,000	-	N/A	N/A	0.97%	N/A
I USD Net-Dist A	96.23	3.53%	-0.17%	2.36%	IE00BYWC7X35	1,000,000	-	N/A	N/A	0.97%	N/A
IL H EUR	91.20	1.29%	-0.62%	0.80%	IE00BD3B6G86	1,000,000	-	N/A	N/A	0.72%	20.00%
IL USD	106.06	3.82%	0.02%	2.60%	IE00BD3B9362	1,000,000	-	N/A	N/A	0.72%	20.00%
IMF H EUR	90.37	2.58%	-0.65%	1.06%	IE00BD6GFC99	1,000,000	-	N/A	N/A	0.72%	20.00%
IMF H EUR Net-Dist A	90.89	2.56%	-0.63%	1.06%	IE00BDB77768	1,000,000	-	N/A	N/A	0.72%	20.00%
IMF H GBP Net-Dist A	95.94	3.37%	0.06%	2.62%	IE00BD8GLC99	1,000,000	-	N/A	N/A	0.72%	20.00%
IMF USD	106.41	3.77%	0.07%	2.59%	IE00BYZJRM02	1,000,000	-	N/A	N/A	0.72%	20.00%
IMF USD Net- Dist A	97.89	3.79%	0.08%	2.80%	IE00BYXZ2Y79	1,000,000	-	N/A	N/A	0.72%	20.00%

Model calculation (net): an investor wishes to purchase shares for Euro 1,000. With a maximum issue surcharge of 5.00%, he has to spend a one-off amount of Euro 50.00 when making the purchase. In addition, there may be custodian costs that reduce performance. The custodian costs are decided by your bank's price list and service charges. ‡Entry Charge is up to the rate indicated.

Morningstar Medalist Rating™ & Morningstar Rating™ © Morningstar. All rights reserved. The information contained herein: (1) is proprietary to Morningstar and/or its content providers; (2) may not be copied or distributed; and (3) is not warranted to be accurate, complete or timely. Neither Morningstar nor its content providers are responsible for any damages or losses arising from any use of this information. Morningstar Rating past performance is no guarantee of future results. Where applicable, detailed information about Morningstar's Medalist Rating & the Morningstar Rating, including their methodology, is available upon request.

§ All exposure tables (except the Expected Life Breakdown) include CDS positions

¥ Includes FX forward positions and EM local currency denominated bonds

« Debt includes US Government Bonds

<sup>\*</sup>Awards and/or ratings should not be construed as an endorsement of any Man Group company nor or of their products or services. Please refer to the websites of the sponsors/issuers for information regarding the criteria on which the awards/ratings are determined.

<sup>^</sup>The organisations and/or financial instruments mentioned are for reference purposes only. The content of this material should not be construed as a recommendation for their purchase or sale.



#### **GLOSSARY**

An annualised total return is an average amount of money earned by an investment each year over a given time period. It is calculated to show Annualised Return what an investor would earn over a period of time if the annual return was compounded.

Volatility is the rate and extent at which the price of a portfolio, security or index, moves up and down. If the price swings up and down with large movements, it has high volatility. If the price moves more slowly and to a lesser extent, it has lower volatility. It is used as a measure of the riskiness Annualised Volatility

of an investment. Annualised volatility is an average annual amount of volatility over a given time period.

A measure of the interdependence or strength of the relationship between two investments. A correlation of 1 means that the two investments are perfectly synchronised, -1 implies that they move in symmetrically opposite directions and 0 means no relationship between them. Correlation

Credit Default Swap

(CDS)

Deht

A form of derivative between two parties, designed to transfer the credit risk of a bond. The buyer of the swap makes regular payments to the seller. In return, the seller agrees to pay off the underlying debt if there is a default on the bond (or reference bond). A CDS is considered insurance against non-payment and is also a tradable security. This allows a fund manager to take positions on a particular issuer or index, without owning the

underlying security or securities

**Credit Rating (quality)** 

A score awarded by an independent rating agency or group of agencies to indicate the financial strength of the issuer of a bond, and the potential for a default on interest and principal payments. For example, according to the S&P rating scheme the top credit rating is 'AAA'. The lowest rating to be considered 'investment grade' is 'BBB'. Below 'BBB', bonds are termed 'sub investment grade' or 'high yield'. Where a bond is not rated, the rating of the legal entity has been used. Local currency ratings are derived from the long term, local currency rating of the relevant EM government.

Includes securities used for cash management and duration hedging. Debt is inclusive of bonds, credit default swaps and interest rates swaps

Expressed in years and measures the sensitivity of a bond's price to a change in interest rates. There is an inverse relationship between bond prices and interest rates. Duration

**Entry Charge** The entry charge shown is a maximum figure and in some cases you might pay less. Please refer to your financial advisor or the distributor for the

**Expected Life** 

Bonds with embedded options may be exercised prior to maturity, therefore the term may be shorter than the maturity of the underlying bonds. The issuer / holder may choose to call or put the bond respectively during the market cycle as interest rates fluctuate. Issuers may wish to exercise callable bonds in order to lock in a lower rate of borrowing (reducing the cost of capital) or a holder of a puttable bond may exercise in order to invest in higher yielding issuance. Expected life takes account of bonds with embedded options and is the expected time before the embedded option is exercised. Includes only fixed income cash instruments and bond futures as well as securities used for cash management and duration

hedging.

This refers to the part of a portfolio that is subject to the price movements of a specific security, sector, market or economic variable. It is typically expressed as a percentage of the total portfolio, e.g. the portfolio has 10% exposure to the mining sector. Exposure

**External Debt** Debt priced in a hard currency e.g. USD (not the currency of the issuer).

External/Local Duration The duration of external/local debt.

**FX Forward** An FX forward contract is an agreement to purchase or sell a set amount of a foreign currency at a specified price for settlement at a predetermined

**Hard Currency** Hard currency is a currency widely accepted around the world as a form of payment for goods and services. A hard currency is expected to remain relatively stable through a short period of time, and to be highly liquid in foreign exchange markets. E.g. USD, EUR, GBP.

A ratio of portfolio returns above the excess returns of a benchmark (usually an index) to the volatility of those returns. The ratio measures a portfolio manager's ability to generate excess returns relative to a benchmark. Volatility is measured using tracking error.

**Local Currency** Debt priced in the currency of the emerging market issuing country. Also includes currency exposure obtained through FX forwards.

**Local Rates** Debt priced in the currency of the emerging market issuing country. This excludes currency exposure from FX forwards.

Maturity Maturity is the length of time before a financial instrument ends, after which it must either be renewed or it will cease to exist.

NAV The Net Asset Value (NAV) represents the value per share. It is calculated by dividing the total net asset value of the fund (the value of the fund's

assets less its liabilities) by the number of shares outstanding.

Ongoing Charge Figure

Information Ratio

The OCF is estimated and based on expenses and may vary from year to year. It includes management fees but excludes performance fees (where applicable) and portfolio transaction costs, except in the case of an entry/exit charge paid by the Fund when buying or selling units in another subfund. The charges you pay are used to pay the costs of running the Fund, including the costs of marketing and distributing it. These charges reduce the potential growth of your investment.

The payment made to an Investment Manager if certain performance levels are achieved (often over and above any levels set out in the investment objective) within a set time period. Please refer to the fund's prospectus for a complete description. Performance Fee

Bonds issued by companies with implicit or explicit government backing. These bonds tend to be associated with state-backed commodity producers and are typically seen as a way to get exposure to the governments themselves. Quasi-sovereign Debt

The Sharpe Ratio is a measure for calculating risk-adjusted return, and has become the industry standard for such calculations. The Sharpe Ratio is the average return earned in excess of the risk-free rate per unit of volatility or total risk. The higher the ratio the better, with a number greater Sharpe Ratio

than 1 usually considered good, a number greater than 2 considered very good and a ratio of 3 or higher considered excellent. As it is an absolute measure of risk-adjusted return, negative Sharpe Ratios can be misleading and are therefore shown as N/A.

Sovereign Debt Bonds issued by a national government in order to finance the growth and development of the issuing country.

The sensitivity of a security against changes in the credit spread. Credit spread is the difference between a particular rating and the reference government security. When there is a narrowing or widening in the credit spread the resultant price of the security changes. Spread Duration

Synthetic Risk & Reward

Indicator (SRRI)

Featured on the Key Investor Information Document (KIID), the SRRI is a measure of the overall risk and reward profile of a fund. Funds are categorised on a scale from 1 to 7 where 1 is the lowest risk and 7 is the highest. Typically, the SRRI is derived from the volatility of past returns over a 5-year period. Investors should be aware the indicator is based on historical data and may not be a reliable indication of the future risk profile of the Fund. The lowest category does not mean risk free.

**Tracking Error** Tracking error is a measure of the divergence between a portfolio's returns and the benchmark or index against which it is managed.

Yield to maturity (YTM) is the total return anticipated on a bond if the bond is held until the end of its lifetime. Yield to maturity is considered a long-Yield to Maturity

term bond yield expressed as an annual rate, coupons are assumed to be reinvested at the same rate. This takes into account the change in yield should the issuer have the desire and the ability to retire the debt prior to maturity.

YTD Year-to-date.

#### **RISK GLOSSARY**

Investment Objective Risk - There is no guarantee that the Fund will achieve its investment objective.

Market Risk - The Fund is subject to normal market fluctuations and the risks associated with investing in international securities markets. Therefore, the value of your investment and the income from it may rise as well as fall and you may not get back the amount originally invested.



Counterparty Risk - The Fund will be exposed to credit risk on counterparties with which it trades in relation to on-exchange traded instruments such as futures and options and where applicable, 'over-the-counter' ("OTC", "non-exchange") transactions. OTC instruments may also be less liquid and are not afforded the same protections that may apply to participants trading instruments on an organised exchange.

Currency Risk - The value of investments designated in another currency may rise and fall due to exchange rate fluctuations. Adverse movements in currency exchange rates may result in a decrease in return and a loss of capital. It may not be possible or practicable to successfully hedge against the currency risk exposure

Liquidity Risk - The Fund may make investments or hold trading positions in markets that are volatile and which may become illiquid. Timely and cost efficient sale of trading positions can be impaired by decreased trading volume and/or increased price volatility.

Financial Derivatives Instruments - The Fund will invest financial derivative instruments ("FDI") (instruments whose prices are dependent on one or more underlying asset) to achieve its investment objective. The use of FDI involves additional risks such as high sensitivity to price movements of the asset on which it is based. The extensive use of FDI may significantly multiply the gains or losses. **Leverage Risk** - The Fund's use of FDI may result in increased leverage which may lead to significant losses.

Emerging Markets - The Fund may invest a significant proportion of its assets in securities with exposure to emerging markets which involve additional risks relating to matters such as the illiquidity of securities and the potentially volatile nature of markets not typically associated with investing in other more established

Non-Investment Grade Securities - The Fund may invest a significant proportion of its assets in non-investment grade securities (such as "high yield" securities) are considered higher risk investments that may cause income and principal losses for the Fund. They are instruments which credit agencies have given a rating which indicates a higher risk of default. The market values for high yield bonds and other instruments tend to be volatile and they are less liquid than investment grade securities.

A complete description of risks is set out in the Fund's prospectus.



#### Important information

#### This material is of a promotional nature.

The Fund is a sub-fund of Man Funds VI plc, domiciled in Ireland and registered with the Central Bank of Ireland. Full details of the Fund's objectives, investment policy and risks are located in the Prospectus which with the Key Investor Information Document (KIID), and the Report and Accounts of the UCITS, are accessible free of charge from the local information/paying agent, from authorised distributors and from www.man.com/documents. The KIID is available in English and in an official language of the jurisdictions in which the Fund is registered for public sale. The Prospectus and the Reports and Accounts of the UCITS can be obtained in English. In Switzerland, the Prospectus is also available in German.

In Spain: Full prospectuses, KIIDs, statutes and annual and semi-annual accounts of the investment products are available free of charge at the offices of the Spanish distributors authorised in Spain. A list of the Spanish distributors authorised and their contact details can be obtained on the Comisión Nacional del Mercado de Valores ("CNMV") website: www.cnmv.es. Man Funds VI plc: The sub-funds mentioned herein are authorised to be marketed to the public in Spain and belong to the Man Funds VI plc that is registered in the Comisión Nacional del Mercado de Valores (hereinafter the "CNMV") with the number 882.

In order to fulfil the fund's objectives the Prospectus allows the manager the ability to invest principally in units of other collective investment schemes, bank deposits, derivatives contracts designed with the aim of gaining short term exposure to an underlying stock or index at a lower cost than owning the asset, or assets aiming to replicate a stock or debt securities index.

More than 35% of the Fund's total holdings in bonds may be issued by or guaranteed by:

EU and OECD Governments

European Investment Bank

International Financing Corp

World Bank

The value of an investment and any income derived from it can go down as well as up and investors may not get back their original amount invested. Alternative investments can involve significant additional risks.

This material is for information purposes only and does not constitute an offer or invitation to invest in any product for which any Man Group plc affiliate provides investment advisory or any other services. It is not contractually binding nor does it represent any information required by any legislative provision. Prior to making any investment decisions, investors should read and consider the fund's offering documents.

Opinions expressed are those of the author as of the date of their publication, and are subject to change.

Some statements contained in these materials concerning goals, strategies, outlook or other non-historical matters may be "forward-looking statements" and are based on current indicators and expectations at the date of their publication. We undertake no obligation to update or revise them. Forward-looking statements are subject to risks and uncertainties that may cause actual results to differ materially from those implied in the statements.

Distribution of this material and the offer of shares may be restricted and the minimum subscription amount may be higher in certain jurisdictions. The product(s) mentioned within this material (i) may not be registered for distribution in your jurisdiction, and (ii) may only be available to professional or otherwise qualified investors or entities. It is important that distributors and/or potential investors are able to ensure compliance with local regulations prior to making a subscription. Please refer to the offering documentation for additional information.

Unless stated otherwise the source of all information is Man Group plc and its affiliates as of the date on the first page of this material.

This material was prepared by GLG LLC ("GLG"), an investment adviser registered with the United States Securities and Exchange Commission ("SEC"). GLG is registered with the SEC as an investment adviser and as a commodity pool operator with the U.S. Commodity Futures Trading Commission ("CFTC") and a member of the National Futures Association ("NFA"). The registrations and membership described above in no way imply a certain level of skill or training, or that the SEC, CFTC, or NFA have endorsed GLG LLC. This material is distributed pursuant to global distribution and advisory agreements by subsidiaries and consultants of Man Group plc ("Marketing Entities"). Specifically, in the following jurisdictions: Australia: To the extent this material is distributed in Australia it is communicated by Man Investments Australia Limited ABN 47 002 747 480 AFSL 240581, which is regulated by the Australian Securities & Investments Commission (ASIC). This information has been prepared without taking into account anyone's objectives, financial situation or needs.

Austria/Germany/Liechtenstein: To the extent this material is used in Austria/Germany/Liechtenstein, the communicating entity is Man (Europe) AG, which is authorised and regulated by the Liechtenstein Financial Market Authority (FMA). Man (Europe) AG is registered in the Principality of Liechtenstein no. FL-0002.420.371-2. Man (Europe) AG is an associated participant in the investor compensation scheme, which is operated by the Deposit Guarantee and Investor Compensation Foundation PCC (FL-0002.039.614-1) and corresponds with EU law. Further information is available on the Foundation's website under www.eas-liechtenstein.li. A number of the Fund's share classes are registered for distribution to professional and non-professional investors in Austria/Germany/Liechtenstein. The Fund's documentation can be obtained in German free of charge from the relevant paying agent. In Austria: Raiffeisen Bank International AG, Am Stadtpark 9, 1030 Wien. In Germany: BHF-BANK Aktiengesellschaft, Bockenheimer Landstrasse 10, 60323 Frankfurt am Main. In Liechtenstein: LGT Bank AG. Herrengasse 12, FL-9460 Vaduz.

Chile: In Chile this material is distributed by HMC SA to selected institutional investors pursuant to an agreement under which HMC SA may be compensated by a subsidiary of Man Group for referring investors to the relevant investment product and for the provision of marketing and administrative support.

European Economic Area: Unless indicated otherwise this material is communicated in the European Economic Area by Man Asset Management (Ireland) Limited ('MAMIL') which is registered in Ireland under company number 250493 and has its registered office at 70 Sir John Rogerson's Quay, Grand Canal Dock, Dublin 2, Ireland. MAMIL is authorised and regulated by the Central Bank of Ireland under number C22513.

Hong Kong SAR: To the extent this material is distributed in Hong Kong SAR, this material is communicated by Man Investments (Hong Kong) Limited and has not been reviewed by the Securities and Futures Commission in Hong Kong.

Switzerland: To the extent the material is made available in Switzerland the communicating entity is:

- For Clients (as such term is defined in the Swiss Financial Services Act): Man Investments (CH) AG, Huobstrasse 3, 8808 Pfäffikon SZ, Switzerland. Man Investment (CH) AG is regulated by the Swiss Financial Market Supervisory Authority ('FINMA'); and
- For Financial Service Providers (as defined in Art. 3 d. of FINSA, which are not Clients): Man Investments AG, Huobstrasse 3, 8808 Pfäffikon SZ, Switzerland, which is regulated by FINMA.

The Fund has been registered for offering to non-qualified investors with FINMA. The Swiss representative is Man Investments AG. The Swiss paying agent is RBC Investor Services Bank S.A., Esch-sur Alzette, Zurich Branch, Badenerstrasse 567, P.O. Box 1292, CH-8048 Zurich, Switzerland. The Prospectus / Offering Memorandum, the Key Investor Information Document, the Articles of the Fund and the annual financial statements of the Fund may be obtained free of charge from the Swiss Representative. In respect of the Shares distributed / offered in or from Switzerland, the place of performance and the place of jurisdiction are at the registered office of the Swiss Representative in Switzerland.

United Kingdom: Unless indicated otherwise this material is communicated in the United Kingdom by Man Solutions Limited ('MSL') which is an investment company as defined in section 833 of the Companies Act 2006. MSL is registered in England and Wales under number 3385362 and has its registered office at Riverbank House, 2 Swan Lane, London, EC4R 3AD, United Kingdom. MSL is authorised and regulated by the UK Financial Conduct Authority (the 'FCA') under number 185637.

If you wish to complain please contact MAMIL ('The Manager') to obtain a copy of the complaints procedure which is available in English. If you are not satisfied with the final response resolution you may be able to refer your complaint to an Alternative Dispute Resolution Authority (ADR). For more information please refer to man.com/contact. Alternatively, in the EEA, you can find more information about local ADRs and find a complaint form in your local language on the Financial Dispute Resolution network (FIN-NET) section of the European Commission website (https://ec.europa.eu/info/business-economy-euro/banking-and-finance/consumer-finance-and-payments/retail-financial-dispute-resolution-network-fin-net\_en).

Please note that at any time the Manager or the Management company retains the right to terminate arrangements for the marketing of the Fund.

This material is not suitable for US persons

This material is proprietary information and may not be reproduced or otherwise disseminated in whole or in part without prior written consent. Any data services and information available from public sources used in the creation of this material are believed to be reliable. However accuracy is not warranted or guaranteed. © Man 2022

Benchmarks disclaimers:

**SONIA** - The term adjusted (3 month) SONIA plus the applicable industry fallback spread are calculated by Bloomberg Index Services Limited (or a duly appointed successor) and as may be published by authorised distributors.

See https://www.man.com/indices-disclaimer for the full list of data providers' benchmarks disclaimers.

For further information visit: www.man.com Page 6 of



#### SHAREHOLDER SERVICES

Name	BNY Mellon Fund Services (Ireland) Designated Activity Company
Address	Cork Airport Business Park, Unit 6100, Avenue 6000,
	Cork Ireland
Telephone	353-21-438-0000
Fax	-
Email	man.shareholderservicing@bnymellon.com

Investment Mana	ger	GLG LLC
Custodian		BNY Mellon Trust Company (Ireland) Limited
Administrator	BNY Mellon Fund S	ervices (Ireland) Designated Activity Company
Management Company		Man Asset Management (Ireland) Limited