GAM Health Innovation Equity Eh EUR Hdg Acc

Marketing Material - Data as of 30.04.2022

NAV per share EUR 118.10

Fund description

Investment objective and overview

The fund seeks to achieve long-term capital growth by investing globally in innovation-driven companies active in all health-care sub-sectors (pharmaceuticals, biotechnology, health-care services & supplies, medical technology, specialty pharmaceuticals and generics). The actively managed fund is suitable for equity investors with a long-term horizon and appropriate risk awareness who wish to complement their portfolio with a concentrated investment in the health-care sector.

Opportunities

The Fund invests in a broadly diversified equity universe and seeks opportunities for returns wherever they exist.

The Fund gives investors easy access to the emerging markets. Many of these countries may offer attractive potential returns in various asset

The Fund gives access to an actively managed portfolio of equities in the health-care sector

The objective is to identify the potential investments that, in the Investment manager's opinion, are most attractive and to generate interesting and profitable opportunities for investors.

A highly qualified and experienced management team actively manages the Fund on the basis of a fundamental valuation approach.

Capital at Risk: all financial investments involve an element of risk. Therefore, the value of the investment and the income from it will vary and the initial investment amount cannot be guaranteed.

Concentration Risk: concentration in a limited number of securities and industry sectors may result in more volatility than investing in broadly

Currency Risk - Non Base Currency Share Class: non-base currency share classes may or may not be hedged to the base currency of the Fund. Changes in exchange rates will have an impact on the value of shares in the Fund which are not denominated in the base currency. Where hedging strategies are employed, they may not be fully effective.

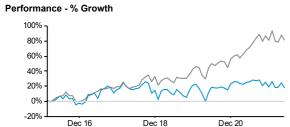
Equity: investments in equities (directly or indirectly via derivatives) may be subject to significant fluctuations in value

Liquidity Risk: some investments can be difficult to sell quickly which may affect the value of the Fund and, in extreme market conditions, its ability to meet redemption requests

Market Risk / Emerging Markets: emerging markets will generally be subject to greater political, market, counterparty and operational risks. Single Country Risk: investment in companies of a single country may be subject to greater political, social, economic and tax risks and may be more volatile than investments in more broadly diversified funds. Local tax law may change retrospectively and without notice.

Fund performance Performance in %

r enormance in 70	Cumulative							Annualised		
	YTD	1M	3M	1Y	3Y	5Y	Since launch	3Y	5Y	Since launch
Fund	-6.57	-5.19	-0.19	-5.66	6.29	6.56	18.10	2.05	1.28	2.70
Benchmark	-6.40	-3.47	0.78	7.76	41.67	62.60	81.17	12.31	10.20	9.97
Rolling performance										
Apr - Apr (%)		2017 - 2018		2018 - 2019		2019 - 2020		2020 - 2021	2021 - 2022	
Fund		4.33		-3.91		0.81		11.77	-5.66	
Benchmark	6.69		7.58		12.92		16.42		7.76	



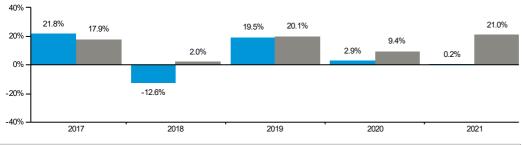


Fund statistics*

**Risk free rate is Average EUR 1 Month Deposit Rate

Calendar year performance

Dec 16





Fund: GAM Health Innovation Equity Eh EUR Hdg Acc

Benchmark: MSCI World/HealthCare in EUR Net Total Return

Past performance is not an indicator of future performance and current or future trends. The performance values refer to the net asset value and are calculated without the commission and costs incurred on issue, redemption or swapping (e.g. transaction and custody costs of the investor). The fund does not include the security of capital which is characteristic of a deposit with a bank or building society. The indications are based on figures denominated in EUR. If this currency is different from the currency of the country in which the investor is resident, the return may increase or decrease

Before subscribing, please read the prospectus and the KIID which are available at www.gam.com or from your distributor.

Dec 20

Benchmark: Until 28.02.2018 Cust. MSCI World Health Care ND Hedged EUR.



Risk profile



Fund facts

Fund management company: GAM (Luxembourg)

Investment management company: GAM Investment Management (Switzerland) AG Fund managed by: Christophe Eggmann Legal structure: SICAV (LU) - Partie I

Domicile: Luxembourg
Benchmark: MSCI World/HealthCare in EUR Net

Total Return

IA Sector: North America

Inception date of the fund: 31.01.2008 Inception date of the class: 28.01.2016 Total fund assets: EUR 69.65 m Base currency of the class: EUR

Currency hedging: hedged against base currency Dealing day: Daily

Subscriptions (Cut off): Daily (15:00 CET) Redemptions (Cut off): Daily (15:00 CET)

Management fee: 1.60% Please see the current fund prospectus for

further details on fees and charges. Ongoing charge: 2.55%, 31.12.2021 ISIN: LU1329706029

Bloomberg: JBHIEEH LX SEDOL: BYXZ5J3 Valoren: 30617352 WKN: A2ABRZ Data sources: RIMES

Contact details

GAM (Luxembourg) S.A.

Grand-Rue 25 1661 Luxembourg Tel: +352 26 48 44 01

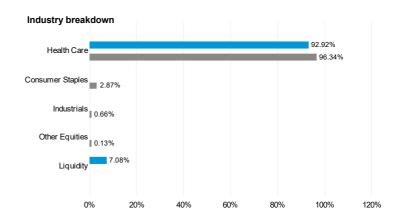
For updates on this fund see www.gam.com, Access may be subject to certain restrictions.



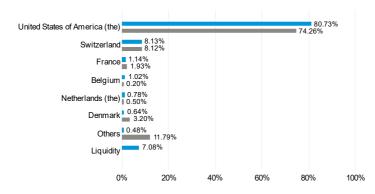
Asset allocation

Top 10 holdings

Name	% of Fund
UnitedHealth Group Inc	8.23
Bristol-Myers Squibb Co	7.83
Johnson & Johnson	6.16
Roche Holding AG	4.57
Anthem Inc	4.40
Medtronic PLC	4.20
AbbVie Inc	3.82
Cigna Corp	3.75
Abbott Laboratories	3.41
Thermo Fisher Scientific Inc	3.12
Total	49.49



Geographic breakdown



Key to charts and tables:

Fund: GAM Health Innovation Equity Eh EUR Hdg Acc

Benchmark: MSCI World/HealthCare in EUR Net Total Return

Allocations and holdings are subject to change. Past performance is not an indicator of future performance and current or future trends.

Glossary

Risk rating: the risk indicator is based on the volatility of the Fund's performance over the last 5 years. Where 5 years' performance history is not available the data is supplemented by proxy fund, benchmark data or a simulated historical series as appropriate. This profile is determined using historical data, as such may not be a reliable indication for the future risk profile. It is not guaranteed and may shift over time. The lowest category does not mean 'risk free'.

Ongoing charge: the ongoing charge is a measure of the annual expenses incurred by a fund and is expressed as a percentage. It allows an accurate comparison of the costs of funds from different companies to be made.

Important legal information

Source: GAM, unless otherwise stated, (Where applicable and, unless otherwise noted, performance is shown net of fees, on a NAV to NAV basis). GAM has not independently verified the information from other sources and GAM, gives no assurance, expressed or implied, as to whether such information is accurate, true or complete. This document is not intended for distribution, but in the contract of t



prospectus and the Norwegian version of the KIID can be obtained, free of charge, on the internet at www.gam.com.PORTUGAL: The English version of the prospectus and the Portuguese version of the KIID can be obtained, free of charge, on the internet at www.gam.com.SPAIN: The legal documents can be obtained in English, respectively for the KIID in Spanish, free of charge, from the Paying Agent in Spain, ATL 12 Capital Inversiones A.V., S.A., Montalbán 9, 28014 Madrid or on the internet at www.gam.com. SWEDEN: The English version of the prospectus and the Swedish version of the KIID can be obtained free of charge from the Paying Agent, MFEX Mutual Funds Exchange AB, Linnégatan 9-11, SE-114 47 Stockholm or on the internet at www.gam.com.SWITZERLAND: The legal documents can be obtained in German, free of charge, from the Swiss Representative: GAM Investment Management (Switzerland) Ltd., Hardstrasses 201, Postfatan, CH-8037 Zurich or on the internet at www.gam.com. Paying Agent is State Street Bank International GmbH, Munich, Zurich Branch, Beethovenstrasses 19, CH-8027 Zurich UNITED KINGDOM: As far as UCITS described herein are recognised schemes under section 264 of the Financial Services and Markets Act 2000: Copies of the legal documents can be obtained in English, free of charge, from the Facilities Agent GAM Sterling Management Limited, 8 Finsbury Circus, London EC2M 7GB (authorised and regulated by the FCA) or on the internet at www.gam.com. Investments in the funds are not protected by the Financial Services Compensation Scheme. HONG KONG: In Hong Kong, this material is restricted to professional investors (as defined in the Securities and Futures Ordinance (Cap 571)) only. JAPAN: In Japan, the funds mentioned herein are not registered for public sale or private placement (except for some of the funds, if applicable) pursuant to the Law on Investment Trusts and Investment Companies and shall not be disclosed publicly pursuant to the Financial Instruments and Exchange Law (the "FIEL"). Therefore, none of the