Please refer to the prospectus/information document of the fund and to the KIID/KID (as applicable) before making any final investment decisions.

For professional investors only.

For information purposes only, this presentation should not be used as a basis for investment decision.



Asset Management April 30, 2023

# CSIF (Lux) Equity EMU DB CHF

Fund information Equity		
1'390'90: Fund total net assets in EUF		
Share class TNA, CHF 2'174'586	Share class NAV, CHF 1'398.21	Ongoing charges¹ 0.02%
MTD (net) return 0.54% Bench. 0.46%	QTD (net) return 0.54% Bench. 0.46%	YTD (net) return 13.47% Bench. 13.32%

Fund details	
Morningstar rating	★★★★☆ (30.04.2023)
Investment Manager	Credit Suisse Asset Management (Schweiz)  AG, Index Solutions Team
Fund launch date	23.10.2015
Share class launch date	05.11.2015
Share class	DB
Share class currency	CHF
Distribution policy	Accumulating
Fund domicile	Luxembourg
Benchmark	MSCI EMU (NR)

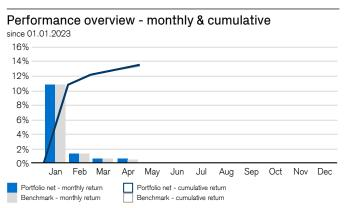
#### **Investment Policy**

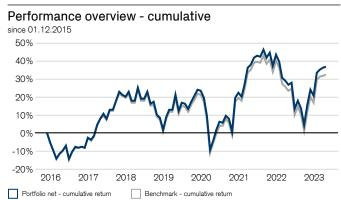
The fund is managed with an indexed method and is distinguished by broad diversification, low tracking errors, and low-cost management. The investment objective is to replicate the reference index as closely as possible and to minimize performance deviations from the benchmark. The MSCI EMU Index captures large and mid cap representation across the Developed Markets countries in the EMU (European Economic and Monetary Union). The index covers approximately 85% of the free float-adjusted market capitalization in the EMU equity universe.

The fund follows the exclusion recommendations of the Swiss Association for Responsible Investments (www.swk-asir.ch). The recommendations affect issuers whose conduct or products violate the normative criteria of SVVK-ASIR, e.g. violations of international conventions or production of controversial weapons. This fund is not a sustainable fund and it does not integrate any environmental, social and governance (ESG) considerations into its investment process. The fund does not meet Credit Suisse Asset Management (CSAM) Sustainable Investing Policy, nor any specific client or investor sustainability preferences.

Investing involves risk including the risk of loss of capital.

Past performance does not predict future returns. Neither simulated nor historical performance is a reliable indicator for current or future performance.





#### Performance overview - monthly & YTD

since 01.01.2023, in %

	Jan	Feb	Mar	Apr	May	Jun	Jul	Aug	Sep	Oct	Nov	Dec	YTD
Portfolio net	10.79	1.26	0.59	0.54									13.47
Benchmark	10.78	1.26	0.56	0.46									13.32
Relative net	0.02	0.01	0.03	0.08									0.15

1/5

<sup>&</sup>lt;sup>1</sup> If the currency of a financial product and/or its costs is different from your reference currency, the return and cost may increase or decrease as a result of currency fluctuations. Benchmark: MSCI EMU (NR)

Factsheet as of 30.04.2023 CSIF (Lux) Equity EMU DB CHF

#### Performance overview

since 01.12.2015, in %

		Annualized	Returns			
	1 months	3 months	1 year	3 years	5 years	ITD
Portfolio net	0.54	2.41	8.01	12.54	1.74	4.29
Benchmark	0.46	2.29	7.38	11.98	1.25	3.84
Relative net	0.08	0.12	0.63	0.56	0.50	0.45

#### Risk overview - ex post

since 01.12.2015, in %

			Allitualize	u lisk, iii 70
	1 year	3 years	5 years	ITD
Portfolio volatility	23.77	19.97	20.14	18.14
Benchmark volatility	23.79	19.98	20.17	18.16
Tracking error	0.24	0.17	0.19	0.18

nuclized rick in 0/

#### Performance overview - yearly

since 01.12.2015, in %

	2015	2016	2017	2018	2019	2020	2021	2022	2023	ITD
Portfolio net	-5.60	3.26	23.23	-15.53	21.64	-1.21	17.60	-16.07	13.47	36.59
Benchmark	-5.59	2.91	22.78	-15.93	21.02	-1.51	17.03	-16.59	13.32	32.23
Relative net	-0.01	0.36	0.45	0.40	0.62	0.30	0.57	0.52	0.15	4.35

#### Asset breakdown by instrument currency

In % of total economic exposure

	Portfolio	Benchmark	Portfolio Benchmark
EUR	99.58	99.58	
USD	0.42	0.42	
CHF	0.00	-	

#### Asset breakdown by MSCI country

In % of total economic exposure

	Portfolio	Benchmark	Portfolio Benchmark
France	37.42	37.42	
Germany	25.54	25.53	
Netherlands	12.88	12.89	
Spain	7.59	7.59	
Italy	7.33	7.33	
Others	9.24	9.23	

#### Asset breakdown by GICS sector

In % of total economic exposure



#### Asset breakdown by market capitalization

In % of total economic exposure (in EUR)

/0 01 10101 0001101		,	
	Portfolio	Benchmark	Port Benchr
<5B	0.50	0.51	
5B-10B	4.75	4.76	
10B-20B	13.65	13.67	
20B-30B	9.07	9.10	
30B-50B	16.54	16.54	
50B-100B	24.14	24.11	
>100B	31.35	31.31	
Others	0.00	-	

#### Potential Risks

The Fund's risk and reward profile does not reflect the risk inherent in future circumstances that differ from what the Fund has experienced in the recent past. This includes the following events which are rare but can have a large impact.

- Liquidity risk: Assets cannot necessarily be sold at limited cost in an adequately short timeframe. The Fund's investments may be
  prone to limited liquidity. The Fund will endeavor to mitigate this risk by various measures.
- Operational risk: Deficient processes, technical failures or catastrophic events may cause losses.
- Political and Legal risks: Investments are exposed to changes of rules and standards applied by a specific country. This includes
  restrictions on currency convertibility, the imposing of taxes or controls on transactions, the limitations of property rights or other
  legal risks.
- Sustainability risks: Sustainability risks are environmental, social or governance events or conditions can have a material negative
  effect on the return, depending on the relevant sector, industry and company exposure.

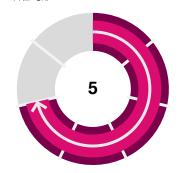
The product's investment objectives, risks, charges and expenses, as well as more complete information about the product, are provided in the prospectus (or relevant offering document), which should be read carefully before investing.

#### Investors may lose part or all of their invested amount.

The full offering documentation including complete information on risks may be obtained free of charge from a Credit Suisse client advisor, representative, or, where applicable, via Fundsearch (credit-suisse.com/fundsearch).

The investment promoted in this marketing material concerns the acquisition of units or shares in a fund and not of any underlying assets. The underlying assets are owned by the fund only.

#### Risk profile<sup>2</sup> PRIIP SRI



<sup>&</sup>lt;sup>2</sup> The actual risk can vary significantly if you redeem at an early stage and you may get back less. The Summary Risk Indicator is a guide to the level of risk of this Product compared to other products. It shows how likely it is that the Product will lose money because of movements in the markets. Be aware of currency risk if your reference currency differs from the currency of the Product. You may receive payments in a different currency, so the final return you will get depends on the exchange rate between the two currencies. Investors shall note that the Product may be exposed to further risks such as operational, counterparty, political, sustainability and legal risks that are not included in the Summary Risk Indicator. This Product does not include any protection from future market performance so you could lose some or all of your investment.

		In 0/ of total appropria company
		In % of total economic exposure
GICS sector	Weight	Instrument Name <sup>3</sup>
Consumer Discretionary	4.98%	LVMH
Information Technology	4.78%	ASML HOLDING NV
Energy	2.98%	TOTALENERGIES
Information Technology	2.65%	SAP
Health Care	2.36%	SANOFI SA
Industrials	2.35%	SIEMENS N AG
Consumer Staples	2.16%	LOREAL SA
Financials	1.90%	ALLIANZ
Industrials	1.77%	SCHNEIDER ELECTRIC
Materials	1.77%	LAIR LIQUIDE SOCIETE ANONYME POUR

#### Top 10 issuers

In % of total economic exposure

Issuer name <sup>3</sup>	Weight
LVMH MOET HENNESSY LOUIS VUITTON	4.98%
ASML HOLDING NV	4.78%
TOTALENERGIES SE	2.98%
SAP SE	2.65%
SANOFI SA	2.36%
SIEMENS AG	2.35%
LOREAL SA	2.16%
ALLIANZ SE	1.90%
SCHNEIDER ELECTRIC SE	1.77%
L AIR LIQUIDE SA POUR L ETUDE ET L EXPLO DES PROCEDES GEORGES CL	1.77%

Key risk figures		
	Portfolio	Benchmark
Number of securities	228	228

# Risk overview - ex post 3 years 5 years Portfolio Portfolio Beta 1.00 1.00

### Key identifiers

Instrument Name	CSIF (Lux) Equity EMU DB CHF
ISIN	LU1311100736
Valor no.	30169215
Bloomberg ticker	CSEMUDC LX
Benchmark	MSCI EMU (NR)
Benchmark Bloomberg ticker	MSDEEMUN / M7EM
Other share classes	LU1419770166, LU1668163600, LU1390074414, LU1270843359, LU1419770240, LU1311100736, LU2049550184, LU2054450130

## Key facts

Fund management company	Credit Suisse Fund Management S.A.
UCITS	Yes
SFDR Classification	Article 6
Accounting year end	31. December
Securities lending	Yes
Subscription notice period	daily
Subscription settlement period	T + 2
Redemption notice period	daily
Redemption settlement period	T + 2
Subscription spread (remains within the fund)	0.19%
Redemption spread (remains within the fund)	0.03%
Cut-off time	14:00 CET

<sup>&</sup>lt;sup>3</sup> The individual entities and/or instruments mentioned on this page are meant for illustration purposes only and are not intended as a solicitation or an offer to buy or sell any interest or any investment.

Factsheet as of 30.04.2023 CSIF (Lux) Equity EMU DB CHF

Glossary	/
----------	---

Accumulating	Indicates a regular reinvestment of the dividends received in the portfolio itself
Beta	A measure of the volatility, or systematic risk, of a single security or fund in comparison to the market as a whole.
GICS	Global Industry Classification Standard
ITD	Inception-to-date
NAV	Net Asset Value
Ongoing Charges	The calculation of the ongoing charge is based on the Committee of European Securities Regulators/10-674 Directive. For a maximum of 12 months from fund fiscal year end and since inception, the ongoing charges figure is based on estimated expenses. After that, the ongoing charges correspond to the TER of the last annual report. It excludes performance fees and portfolio transaction costs, except in the case of an entry/exit charge paid by the fund when buying or selling shares/units in another collective investment undertaking.
TNA	Total Net Assets
Use of income	Indicates whether the fund distributes or reinvests the dividends received from underlying securities (Accumulating)

# Warning statements

Asset breakdown	Indicative allocation may change over time. All holdings are shown strictly for information purposes only and do not constitute investment recommendations of Credit Suisse. Please note that this does not constitute an offer or a solicitation to buy or sell any interest or any investment.
Performance start date	Performance calculation and presentation start with the first full month of an invested strategy. This can lead to a difference in launch and performance start dates.
PRIIP SRI	The Summary Risk Indicator is a guide to the level of risk of this Product compared to other products. It shows how likely it is that the Product will lose money because of movements in the markets.

Factsheet as of 30.04.2023 CSIF (Lux) Equity EMU DB CHF



Want to learn more?

Visit: https://credit-suisse.com/fundsearch

#### Important information

Source: Credit Suisse, unless otherwise specified

© 2023 Morningstar. All Rights Reserved. The information contained herein: (1) is proprietary to Morningstar and/or its content providers; (2) may not be copied or distributed; and (3) is not warranted to be accurate, complete or timely. Neither Morningstar nor its content providers are responsible for any damages or losses arising from any use of this information. Past performance is no guarantee of future results. For more information about the rating methodology, time frame, and the number of funds included in the analysis, please visit www.morningstar.com.

This material constitutes marketing material of Credit Suisse Group AG and/or its affiliates (hereafter "CS").

This material does not constitute or form part of an offer or invitation to issue or sell, or of a solicitation of an offer to subscribe or buy, any securities or other financial instruments, or enter into any other financial transaction, nor does it constitute an inducement or incitement to participate in any product, offering or investment.

This marketing material is not a contractually binding document or an information document required by any legislative provision.

Nothing in this material constitutes investment research or investment advice and may not be relied upon. It is not tailored to your individual circumstances, or otherwise constitutes a personal recommendation, and is not sufficient to take an investment decision.

The information and views expressed herein are those of CS at the time of writing and are subject to change at any time without notice. They are derived from sources believed to be reliable. CS provides no guarantee with regard to the content and completeness of the information and where legally possible does not accept any liability for losses that might arise from making use of the information. If nothing is indicated to the contrary, all figures are unaudited. The information provided herein is for the exclusive use of the recipient.

The information provided in this material may change after the date of this material without notice and CS has no obligation to update the information.

This material may contain information that is licensed and/or protected under intellectual property rights of the licensors and property right holders. Nothing in this material shall be construed to impose any liability on the licensors or property right holders is strictly prohibited.

impose any liability on the licensors or property right holders. Unauthorised copying of the information of the licensors or property right holders is strictly prohibited. The full offering documentation including, the prospectus or offering memorandum, the Key Investor Information Document (KIID), the Key Information Document (KID), the fund rules, as well as the annual and bi-annual reports ("Full offering documentation"), as the case may be, may be obtained free of charge in one of the languages listed below from the legal entity/entities indicated below and where available via FundSearch (credit-suisse.com/fundsearch).

Information on your local distributors, representatives, information agent, paying agent, if any, and your local contacts in respect of the investment product(s) can be found below.

The only legally binding terms of any investment product described in this material, including risk considerations, objectives, charges and expenses are set forth in the prospectus, offering memorandum, subscription documents, fund contract and/or any other fund governing documents.

For a full description of the features of the products mentioned in this material as well as a full description of the opportunities, risks, and costs associated with the respective products, please refer to the relevant underlying securities prospectuses, sales prospectuses, or other additional product documents, which we will be pleased to provide to you at any time upon request.

The investment promoted in this marketing material concerns the acquisition of units or shares in a fund and not of any underlying assets. The underlying assets are owned by the fund only.

This material may not be forwarded or distributed to any other person and may not be reproduced. Any forwarding, distribution or reproduction is unauthorized and may result in a violation of the U.S. Securities Act of 1933, as amended (the "Securities Act"). The securities referred to herein have not been, and will not be, registered under the Securities Act, or the securities laws of any states of the United States and, subject to certain exceptions, the securities may not be offered, pledged, sold or otherwise transferred within the United States or to, or for the benefit or account of, U.S. persons.

In addition, there may be conflicts of interest with regard to the investment.

In connection with the provision of services, Credit Suisse AG and/or its affiliates may pay third parties or receive from third parties, as part of their fee or otherwise, a one-time or recurring fee (e.g., issuing commissions, placement commissions or trailer fees).

Prospective investors should independently and carefully assess (with their tax, legal and financial advisers) the specific risks described in available materials, and applicable legal, regulatory, credit, tax and accounting consequences prior to making any investment decision.

The alternative investment fund manager or the (ÜCITS) management company, as applicable, may decide to terminate local arrangements for the marketing of the shares/units of a fund, including terminating registrations or notifications with the local supervisory authority.

A summary of investor rights for investing into European Economic Area domiciled investment funds managed or sponsored by Credit Suisse Asset Management can be obtained in English via www.credit-suisse.com/am/regulatory-information, local laws relating to investor rights may apply.

#### Spain

Regulator / Supervisor legal entity: Comisión Nacional del Mercado de Valores ("CNMV"), Edison, 4, 28006 Madrid Spain, Tel: 34 91 585 15 00, Website: www.cnmv.es Distributor - if this material is distributed by: Credit Suisse AG, Sucursal en España\*, Calle Ayala 42, 28001 Madrid, España

\* Legal entity, from which the full offering documentation, the key investor information document (KIID), the fund rules, as well as the annual and bi-annual reports, if any, may be obtained free of charge.

Language versions available: English, German, French or Italian

Copyright © 2023 CREDIT SUISSE GROUP AG and/or its affiliates. All rights reserved.