

Summary of fund objective

The Fund is actively managed. The Fund aims to achieve a positive total return in all market conditions over a rolling 3 year period. The Fund targets a gross return of 5% p.a. above 3 month EURIBOR (or an equivalent reference rate) and aims to achieve this with less than half the volatility of global equities, over the same rolling 3 year period. There is no guarantee that the Fund will achieve a positive return or its volatility target. For the full objectives and investment policy please consult the current prospectus.

Key facts



Georgina Taylor, Richard Batty, Sebastian Mackay, Gwilym Satchell Henley-on-Thames Managed fund since December 2013

Share class launch 20 May 2015

Original fund launch 18 December 2013

Legal status

Luxembourg SICAV with UCITS status

Share class currency

CHF

Share class type

Accumulation

Fund size

EUR 863.06 mn

Ongoing charges 1

1.08%

ISIN code

LU1218207063

Current NAV CHF 8.64

12 month price high

CHF 9.27 (16/04/2021)

12 month price low CHF 8.62 (24/02/2022)

Minimum investment ²

CHF 1,000,000

Entry charge

Up to 5.00%

Annual management fee

0.9%

Invesco Global Targeted Returns Fund

C (CHF Hgd)-Acc Shares

28 February 2022

This marketing communication is for Professional investors in Continental European countries as defined in the important information section. Investors should read the legal documents prior to investing. This document may also be used by financial intermediaries in the United States as defined in the important information section.

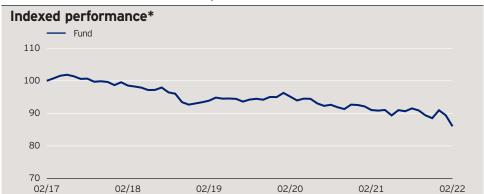
Risk Warnings

For complete information on risks, refer to the legal documents. The value of investments and any income will fluctuate (this may partly be the result of exchange rate fluctuations) and investors may not get back the full amount invested. Debt instruments are exposed to credit risk which is the ability of the borrower to repay the interest and capital on the redemption date. Changes in interest rates will result in fluctuations in the value of the fund. The fund uses derivatives (complex instruments) for investment purposes, which may result in the fund being significantly leveraged and may result in large fluctuations in the value of the fund. The fund may invest in distressed securities which carry a significant risk of capital loss. The fund may invest in certain securities listed in China which can involve significant regulatory constraints that may affect the liquidity and/or the investment performance of the fund. Investment in instruments providing exposure to commodities is generally considered to be high risk which may result in large fluctuations in the value of the fund. As a portion of the Fund may be exposed to less developed countries, you should be prepared to accept large fluctuations in the value of the Fund.

Fund Strategy

The strategy aims to achieve a positive total return in all market conditions over a rolling three-year period. We take a conviction-led approach to sourcing good, long-term thematic investment ideas, using both traditional asset types and derivatives before applying robust risk management to blend these ideas into a truly diversified portfolio, with a clearly defined return and volatility target.

Past performance does not predict future returns. The performance period shown here starts on the last day of the first indicated month and ends on the last day of the last indicated month.



| Cumulative performance* | | | | | | | |
|-------------------------|------------------|------------|--------|---------|---------|--|--|
| in % | YTD | 1 month | 1 year | 3 years | 5 years | | |
| Fund | -5.43 | -3.80 | -5.50 | -8.39 | -13.99 | | |
| Calendar year pe | erformance* | | | | | | |
| in % | 2017 | 2018 | 2019 | 2020 | 2021 | | |
| Fund | -0.88 | -5.71 | 2.10 | -2.57 | -1.74 | | |
| Standardised rol | ling 12 month pe | rformance* | | | | | |

| Standardisca rolling 12 month performance | | | | | | | | | | | |
|-------------------------------------------|------|-------|-------|-------|-------|-------|---------------|-------|-------|-------|-------|
| | | 02.12 | 02.13 | 02.14 | 02.15 | 02.16 | 02.17 | 02.18 | 02.19 | 02.20 | 02.21 |
| | in % | 02.13 | 02.14 | 02.15 | 02.16 | 02.17 | 02.18 | 02.19 | 02.20 | 02.21 | 02.22 |
| | Fund | _ | _ | _ | _ | 1 55 | -1 <i>4</i> 7 | -4 71 | 1 33 | -4 34 | -5 50 |

The performance data shown does not take account of the commissions and costs incurred on the issue and redemption of units. Returns may increase or decrease as a result of currency fluctuations. The investment concerns the acquisition of units in a fund and not in a given underlying asset.

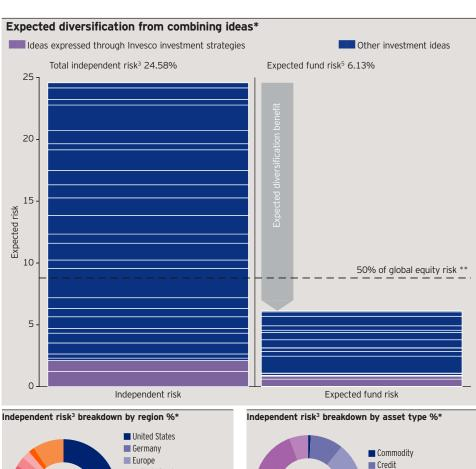
The holdings date for risk purposes may be moved by one business day to the closest day that is not distorted by fund flows or trading and may therefore differ from the date used for showing performance or other fund data.

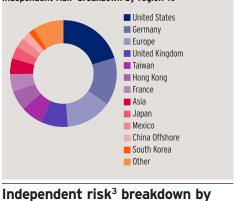
Invesco Global Targeted Returns Fund

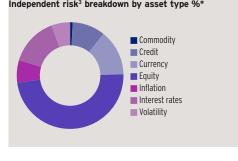
C (CHF Hgd)-Acc Shares

28 February 2022

| Independent risk³ per idea* | |
|---------------------------------------------|-------|
| Commodity - Commodity Carry | 0.19 |
| Credit - Selective Credit | 1.22 |
| Credit - US High Yield | 0.89 |
| Credit - US Investment Grade | 0.34 |
| Currency - Japanese Yen vs US Dollar | 0.89 |
| Currency - US Dollar vs Asia | 0.79 |
| Currency - US Dollar vs Euro | 0.39 |
| Currency - US Dollar vs UK Pound | 0.94 |
| Equity - China | 0.68 |
| Equity - Diversified Alpha | 0.86 |
| Equity - Energy | 2.38 |
| Equity - Equity Optionality | 0.67 |
| Equity - European Banks vs Market | 1.36 |
| Equity - Germany vs France | 0.74 |
| Equity - Strong Balance Sheets vs Market | 1.51 |
| Equity - Taiwan Carry | 1.42 |
| Equity - UK Large vs Mid Caps | 1.06 |
| Equity - US | 1.16 |
| Inflation - Short UK | 1.67 |
| Interest Rates - Germany vs France | 0.49 |
| Interest Rates - Selective EM Debt | 1.06 |
| Interest Rates - Yield Compression | 2.07 |
| Volatility - Global FX Volatility | 0.45 |
| Volatility - US Variance | 0.94 |
| Cash & Residual FX ⁴ | 0.41 |
| Total independent risk | 24.58 |
| Expected fund risk ⁵ | 6.13 |







| region 70 | |
|----------------|-------|
| United States | 20.24 |
| Germany | 14.51 |
| Europe | 13.91 |
| United Kingdom | 8.24 |
| Taiwan | 6.60 |
| Hong Kong | 5.99 |
| France | 5.37 |
| Asia | 4.76 |
| Japan | 3.76 |
| Mexico | 2.99 |

2.49

1.82

9.32

region %*

China Offshore

South Korea

Other

| asset type %" | |
|----------------|-------|
| Commodity | 0.78 |
| Credit | 9.98 |
| Currency | 13.90 |
| Equity | 48.18 |
| Inflation | 6.79 |
| Interest rates | 14.70 |
| Volatility | 5.67 |
| | |

Independent risk³ breakdown by

Invesco Global Targeted Returns Fund

C (CHF Hgd)-Acc Shares

28 February 2022

Important Information

¹The ongoing charges figure is based on annualised expenses for the period ending August 2021. This figure may vary from year to year. It excludes portfolio transaction costs except in the case of an entry or exit charge paid by the Fund when buying or selling shares/units in another fund.

²The minimum investment amounts are: USD 1,000,000 / EUR 800,000 / GBP 600,000 / CHF 1,000,000 / SEK 7,000,000. Please contact us or refer to the most up to date Prospectus for details of minimum investment amounts in other currencies.

³Total independent risk - the sum of the expected volatility of the individual ideas as measured by their standard deviation over the last three and a half years.

⁴Residual FX refers to risk arising from unhedged currency exposure rather than an individual investment idea.

⁵Expected fund risk - the expected volatility of the fund as measured by the standard deviation of the current portfolio of ideas over the last three and a half years.

This marketing communication is for discussion purposes only and is exclusively for use by Professional investors in Continental Europe. For the purpose of the distribution of this document, Continental Europe is defined as Austria, Switzerland, Germany, Spain, France, Italy, Liechtenstein, Luxembourg. It is not intended for and should not be distributed to, or relied upon, by the public. This is marketing material and not intended as a recommendation to buy or sell any particular asset class, security or strategy. Regulatory requirements that require impartiality of investment/investment strategy recommendations are therefore not applicable nor are any prohibitions to trade before publication. By accepting this document, you consent to communicate with us in English, unless you inform us otherwise. Data as at 28 February 2022, unless otherwise stated.

All fund portfolio figures within this leaflet are as at 28 February 2022 (Source: Invesco). Where individuals or the business have expressed opinions, they are based on current market conditions, they may differ from those of other investment professionals and are subject to change without notice. This marketing communication is not an invitation to subscribe for shares in the fund and is by way of information only, it should not be considered financial advice. Persons interested in acquiring the fund should inform themselves as to (i) the legal requirements in the countries of their nationality, residence, ordinary residence or domicile; (ii) any foreign exchange controls and (iii) any relevant tax consequences. This does not constitute an offer or solicitation by anyone in any jurisdiction in which such an offer is not authorised or to any person to whom it is unlawful to make such an offer or solicitation. As with all investments, there are associated risks. This document is by way of information only. Asset management services are provided by Invesco in accordance with appropriate local legislation and regulations. The fund is available only in jurisdictions where its promotion and sale is permitted. Not all share classes of this fund may be available for public sale in all jurisdictions and not all share classes are the same nor do they necessarily suit every investor. Fee structure and minimum investment levels may vary dependent on share classes chosen. Please check the most recent version of the fund prospectus in relation to the criteria for the individual share classes and contact your local Invesco office for full details of the fund registration status in your jurisdiction. Forecasts are not reliable indicators of future performance. For more information on our funds and the relevant risks, please refer to the share class-specific Key Investor Information Documents (available in local language), the Annual or Interim Reports, the Prospectus, and constituent documents, available from www.invesco.eu.

© 2022 Morningstar. All rights reserved. The information contained herein: (1) is proprietary to Morningstar and/or its content providers; (2) may not be copied or distributed; and (3) is not warranted to be accurate, complete or timely. Neither Morningstar nor its content providers are responsible for any damages or losses arising from any use of this information.

Additional information for Continental Europe: Issued by Invesco Management S.A., President Building, 37A Avenue JF Kennedy, L-1855 Luxembourg, regulated by the Commission de Surveillance du Secteur Financier, Luxembourg. Italy: The fund's share class is registered in Italy for Professional Investors only and not for public distribution. The marketing of the fund to Retail Clients is therefore currently forbidden. Liechtenstein: Paying agent in Liechtenstein: LGT Bank AG, Herrengasse 12, 9490 Vaduz, Principality of Liechtenstein. Switzerland: Issued in Switzerland by Invesco Asset Management (Schweiz) AG, Talacker 34, 8001 Zurich, Switzerland, who acts as representative for the funds distributed in Switzerland: BNP PARIBAS SECURITIES SERVICES, Paris, succursale de Zurich, Selnaustrasse 16, CH-8002 Zürich.

Additional information for Financial Intermediaries in the United States: This document is intended for distribution to US financial intermediaries for informational purposes and in relation to their activities with offshore clients only. The Funds are not registered under any US securities law, and may not be offered or sold directly or indirectly in the US, its territories or possessions, nor to any US persons, citizens or residents. The Fund must not be marketed on US soil. This does not constitute a recommendation of any investment strategy or product for a particular investor. Investors should consult a financial professional before making any investment decisions. Issued in the US by Invesco Distributors, Inc., 11 Greenway Plaza, Suite 1000, Houston, Texas 77046, USA. Invesco Distributors, Inc. is the appointed US sub-distributor of the Invesco Funds, SICAV. All entities are indirect, wholly owned subsidiaries of Invesco Ltd.