

# CS (Lux) Global ILC Equity Fund

a subfund of CS Investment Funds 2 -

Class UB USD

#### Investment policy

The aim of the Fund is to achieve the highest possible risk adjusted return in USD whilst investing in companies domiciled worldwide.

# Fund facts

Fund manager	HOLT Active Equity Group
Fund manager since	27.12.2013
Location	Zurich
Fund domicile	Luxembourg
Fund currency	USE
Close of financial year	31. May
Total net assets (in millions	<b>;)</b> 22.79
Inception date	30.01.2015
Management fee in % p.a.	0.95
TER (as of 31.05.2017) in 9	6 1.36
Benchmark (BM)	MSCI World (NR
Swinging single pricing (SS	SP) <sup>3)</sup> Yes
Securities lending	No

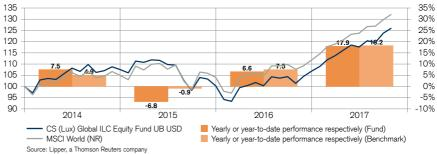
Unit Class	Category UB (capital growth)
Unit class currency	USD
ISIN number	LU1138699415
Bloomberg ticker	CGILUBU LX
Net Asset Value	118.79
Redemptions	N/A
3) For more details, please refer t	to the relevant chapter "Net

Asset Value" of the Fund's prospectus.

#### **Fund Statistics**

	1 year	3 years
Annualized volatility in %	4.46	10.05
Tracking Error (Ex post)	2.68	2.80
Beta	1.24	0.93

# Net performance in USD (rebased to 100) and yearly performance 2)



The document reflects performance of the shareclass CS (Lux) Global ILC Equity Fund UB USD extended with track record of already existing, equivalent by distribution type and valuation currency retail shareclass.

#### Net performance in USD 2)

	1 month	3 months	YTD	1 year	3 years	5 years
Fund	1.83	4.67	17.91	24.27	17.72	-
Benchmark	1.89	4.32	18.21	22.77	26.43	-

# Sectors in %

	Fund	Benchmark	Compared with benchmark
Information Technology	19.77	17.08	2.69
Financials	16.63	18.06	-1.43
Consumer Discretionary	14.39	12.09	2.30
Health Care	11.15	11.95	-0.80
Industrials	9.94	11.50	-1.56
Consumer Staples	9.62	8.90	0.72
Energy	6.49	6.22	0.27
Utilities	3.74	3.16	0.58
Cash/Cash Equivalents	1.65	-	1.65
Others	6.63	11.02	-4.39

62.39

10.76

8.31

5.88

4.69

4.22

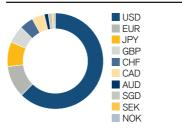
1.36

1.28

0.58

0.51

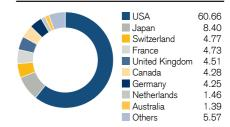
## Currencies in %



#### **Significant Transactions**

Purchases	Sales
CDK GLOBAL - WHEN ISSUED	LEAR
HASBRO	ALPHABET A
NORWEGIAN CRUISE LINE HOLD	DINGS
	BRIDGESTONE
ROYAL CARIBBEAN CRUISES	MASTERCARD
-	LAM RESEARCH

### Countries in %



### Top 10 holdings in %

Total	21.39
Verizon Communications Inc.	1.83
United Health	1.92
Intel	1.95
Citigroup	1.96
Apple Inc	1.96
Lam Research	2.00
JPMorgan Chase	2.01
Johnson & Johnson	2.54
Microsoft Corp	2.56
Facebook	2.66

# 1) The calculation of the risk indicator is based on the CESR/10-673 Directive. The risk indicator is based on historic and partly simulated data; it cannot be used to predict future developments. The classification of the Fund may change in future and does not represent a guarantee. A classification into category 1 is not a risk-free investment either.

2) Historical performance indications and financial market scenarios are not reliable indicators of future performance. The performance data do not take into account the commissions and costs incurred on the issue and redemption of fund units.

#### Contact

CREDIT SUISSE AG Sucursal en España Calle Ayala 42 28001 Madrid/Spain Tel +34 91 791 60 00 Fax +34 91 791 60 10

This document has been prepared by Credit Suisse AG and/or one of its affiliates (hereafter "CS") with the greatest of care and to the best of its knowledge and belief. However, CS provides no guarantee with regard to its content and completeness, and does not accept any liability for losses which might arise from making use of this information. The opinions expressed in this document are those of CS at the the recipient. It does not constitute an offer or recommendation to buy or sell financial instruments or banking services and does not release the recipient from exercising his/her own judgment. In particular, the recipient is advised to check that the information provided is in line with his/her own circumstances with regard to any legal, regulatory, tax or other consequence, with the help of a professional advisor if necessary. This document may not be reproduced in part or in full without the written permission of CS. Neither this document nor any copy thereof may be sent, taken into or distributed in the United States or to any US person (within the meaning of Regulation S of the US Securities Act of 1993) in ts current form). It is not intended for persons who, due to their nationality or place of residence, are not permitted access to such information under local law. Every investment involves risk, especially with regard to fluctuations in value and return. Investments in foreign currency might lose value against the investor's reference currency. Neither historical nor future performance indicators do not take account of commissions levied at subscription and/or redemption. Furthermore, no guarantee can be given that he has been published for advertising purposes. It should not be read as an independent financial advisor. Potential conflicts of interest cannot be excluded. This document qualifies as marketing material that has been published for advertising purposes. It should not be read as an independent financial or investment analysis. It does not constitute financial advising or any other regula

Copyright © 2017 Credit Suisse Group AG and/or its affiliates. All rights reserved.