GAM Emerging Markets Equity C USD Acc

Marketing Material - Data as of 29.02.2024 NAV per share USD 125.46

Fund description

Investment objective and overview

The fund seeks to achieve long-term capital appreciation by investing in a diversified portfolio of emerging market equities. The approach is a consistent and repeatable blend of bottom-up and top-down fundamental analysis to identify the most mispriced stocks and best risk/return opportunities. Currency hedging may be employed to protect against exchange rate risk.

The Fund invests in a broadly diversified equity universe and seeks opportunities for returns wherever they exist

The Fund gives investors easy access to the emerging markets. Many of these countries may offer attractive potential returns in various asset

A highly qualified and experienced management team actively manages the Fund on the basis of a fundamental valuation approach.

Capital at Risk: all financial investments involve an element of risk. Therefore, the value of the investment and the income from it will vary and the Counterparty / Derivatives Risk: if a counterparty to a financial derivative contract were to default, the value of the contract, the cost to replace it

and any cash or securities held by the counterparty to facilitate it, may be lost.

Credit Risk / Structured Products: Should the counterparty to a structured note default, the value of those structured notes may be nil.

Currency Risk: the value of investments in assets that are denominated in currencies other than the base currency will be affected by changes in the relevant exchange rates which may cause a decline.

Currency Risk - Non Base Currency Share Class: non-base currency share classes may or may not be hedged to the base currency of the Fund. Changes in exchange rates will have an impact on the value of shares in the Fund which are not denominated in the base currency. Where hedging

strategies are employed, they may not be fully effective. **Equity:** investments in equities (directly or indirectly via derivatives) may be subject to significant fluctuations in value

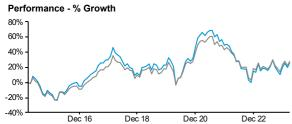
Leverage Risk: derivatives may multiply the exposure to underlying assets and expose the Fund to the risk of substantial losses Market Risk / Emerging Markets: emerging markets will generally be subject to greater political, market, counterparty and operational risks.

Shanghai-Hong Kong Stock Connect / Shenzhen Connect Risk: The Fund may be investing in China A Shares via the Shanghai - Hong Kong Stock Connect or Shenzhen Connect which may entail additional clearing and settlement, regulatory, operational and counterparty risks.

List Not Exhaustive: This list of risk factors is not exhaustive. Please refer to the relevant Fund's Prospectus.

Fund performance

Performance in %	Cumulative						Annualised			
	YTD	1M	3M	1Y	3Y	5Y	Since launch	3Y	5Y	Since launch
Fund	0.38	4.90	4.76	8.94	-24.37	4.33	25.46	-8.87	0.85	2.55
Benchmark	-0.11	4.76	3.80	8.73	-17.73	9.82	27.73	-6.28	1.89	2.75
Rolling performance										
Feb - Feb (%)		2019 - 2020		2020 - 2021		2021 - 2022		2022 - 2023	2023 - 2024	
Fund		0.46		37.33		-15.18		-18.15	8.94	
Benchmark			1.88	3	6.05	-10	.69	-15.28		8.73



Fund statistics* Statistic

Annualised standard deviation (%)	18.90	17.58
Beta	1.06	n.a.
Correlation	0.99	n.a.
Sharpe ratio**	-0.63	-0.52
Tracking error (%)	2.88	n.a.
* Computed over 3 years		

Fund Benchmark

**Risk free rate is Average USD 1 Month

Risk profile

Lower ri	sk			Higher risk				
Typically	y lower	rewards		Typically higher rewards				
1	2	3	4	5	6	7		
ان	ىت	ت		ت	ٽ	ب		

Investments

Fund facts

Fund management company: GAM (Luxembourg)

Investment management company: GAM International Management Limited, GAM Hong Kong Limited

Fund managed by: Tim Love, Joaquim Nogueira Legal structure: SICAV (LU) - Partie I

Domicile: Luxembourg
Benchmark: MSCI EM (Emerging Markets) in USD

Net Total Return

IA Sector: Global Emerging Markets Inception date of the fund: 25.02.2015 Inception date of the class: 25.02.2015 Total fund assets: USD 74.08 m Base currency of the class: USD Currency hedging: not hedged against base

currency Min investment of the class: USD 500,000

Dealing day: Daily

Subscriptions (Cut off): Daily (15:00 CET) Redemptions (Cut off): Daily (15:00 CET)

Management fee: 0.75% Please see the current fund prospectus for

further details on fees and charges Ongoing charge: 1.12%, 31.12.2023 ISIN: LU1112790479

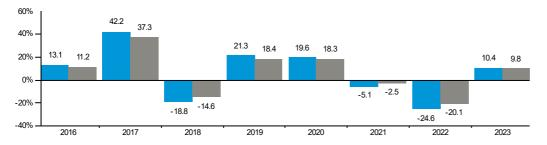
Bloomberg: JBEMEUC LX SEDOL: BQXX461 Valoren: 25486788 WKN: A14NK4 Data sources: RIMES

Contact details

GAM (Luxembourg) S.A. Grand-Rue 25 1661 Luxembourg Tel: +352 26 48 44 01

For updates on this fund see www.gam.com. Access may be subject to certain restrictions

Calendar year performance in %



Key to charts and tables:

Fund: GAM Emerging Markets Equity C USD Acc Benchmark: MSCI EM (Emerging Markets) in USD Net Total Return

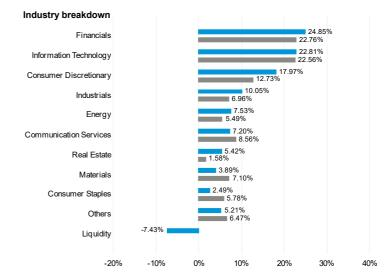
Past performance is not an indicator of future performance and current or future trends. The performance values refer to the net asset value and are calculated without the commission and costs incurred on issue, redemption or swapping (e.g. transaction and custody costs of the investor). The fund does not include the security of capital which is characteristic of a deposit with a bank or building society. The indications are based on figures denominated in USD. If this currency is different from the currency of the country in which the investor is resident, the return may increase or decrease as a result of currency fluctuations. Indices cannot be purchased directly

Before subscribing, please read the prospectus and the KIID which are available at www.gam.com or from your distributor.

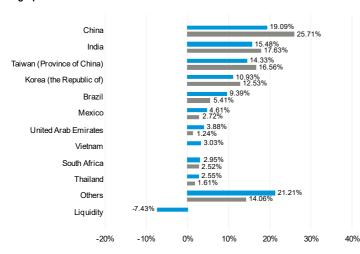


Asset allocation

Top 10 holdings Name % of Fund Taiwan Semiconductor Manufacturing Co Ltd (CFD) 7.90 Samsung Electronics Co Ltd (PFD) 5 17 MSCI Emerging Markets FUT MAR24 3.34 Reliance Industries Ltd 2.33 Alibaba Group Holding Ltd 2 13 Bharti Airtel Ltd 2.04 1.96 SK Hynix Inc ADNOC Drilling Co PJSC 1 79 Bank Rakyat Indonesia Persero Tbk PT 1.68 Tencent Holdings Ltd 1.65 Total 29.99



Geographic breakdown



Key to charts and tables:

Fund: GAM Emerging Markets Equity C USD Acc Benchmark: MSCI EM (Emerging Markets) in USD Net Total Return

Allocations and holdings are subject to change. Geographic breakdown is classified using country of risk. Past performance is not an indicator of future performance and current or future frends

Glossary

Ongoing charge: the ongoing charge is a measure of the annual expenses incurred by a fund and is expressed as a percentage. It allows an accurate comparison of the costs of funds from different companies to be made.

companies to be made.

Risk rating: The summary risk indicator is a combination of a market risk measure and credit risk measure. The market risk measure is based on an annualized volatility measure, calculated over the last 5 years of history if available. Where 5 years' performance history is not available the data is supplemented by proxy fund, benchmark data or a simulated historical series as appropriate. This profile is determined using historical data, as such may not be a reliable indication for the future risk profile. The credit risk measure is assessing credit and concentration risk within the portfolio. The indicators are not guaranteed and may shift over time. The lowest category does not mean 'risk free'.

Important legal information

Source: GAM, unless otherwise stated. (Where applicable and, unless otherwise noted, performance is shown net of fees, on a NAV to NAV basis). GAM has not independently verified the information from other sources and GAM gives no assurance, expressed or implied, as to whether such information is accurate, true or complete. This material is confidential and intended so solely for the use of the person, persons or entities with nationality of or respectively with their residence, domical or registered office in a State or Country in which such distribution, publication, making available or use is not contrary to laws or other regulations, and may not be reproduced, copied or given, in whole or in part, to any other person. It it is almed at sophisticated, professional, eligible, institutional and/or qualified investors' intermediaries appointed by GAM who have the knowledge and financial sophistication to understand and bear the risks associated with the investments described. Nothing contained herein constitutions investigate the intermediaries appointed by GAM with the provided of the provided on in making an investment or other decision. This document qualifies as marketing material. The views expressed herein are those of the making an investment or other decision. This document qualifies as marketing material. The views expressed herein are those of the making an investment or the provided of the



Swedbank AS, Balasta dambis 1a, LV-1048 Riga or at www.gam.com.LIECHTENSTEIN: The legal documents in English and the KIID in German, can be obtained free of charge from the paying agent Liechtenstein LGT Bank AG, Herrengasse 12, FL-9490 Vaduz or on the internet at www.gam.com.LITHUANIA: The English version of the prospectus and the Lithuanian version of the KIID can be obtained free of charge, from GAM (Luxembourg) SA or on the internet at www.gam.com.NETHERLANDS: The English version of the prospectus and the Dutch version of the KIID can be obtained free of charge, from GAM (Luxembourg) SA or on the internet at www.gam.com.NETHERLANDS: The English version of the prospectus and the Dutch version of the KIID can be obtained free of charge, from the Internet at www.gam.com.PORTUGAL: The English version of the prospectus and the Portuguese version of the KIID can be obtained, free of charge, from the Paying Agent in Spain, ATI: 12 Capital Inversiones AV. S.A. Montaid or on the internet at www.gam.com.PORTUGAL: The English version of the prospectus and the Portuguese version of the KIID can be obtained in love since the prospectus of the KIID can be obtained in English, respectively for the KIID in Spaints, free of charge, from the Paying Agent in Spain, ATI: 12 Capital Inversiones AV. S.A. Montaid or on the internet at www.gam.com.PORTUGAL. The English version of the prospectus and the Swedish version of the KIID can be obtained in German, free of charge, from the Paying Agent in Spain, ATI: 12 Capital Inversiones AV. S.A. Montaid or on the internet at www.gam.com. Paying Agent in Spain, ATI: 12 Capital Inversiones AV. S.A. Montaid or on the internet at www.gam.com. Paying Agent in Spain, Agent is State Street Bank International GmbH, Munich, Zurich Branch, Beethovenstrasse 19, CH-8027 Zurich UNITED KINGDOM: As far as UCITS described herein are recognised schemes under section 284 of the Financial Services Compensation Scheme.HONG KONG: in Hong Kong, this material is in terminated and in the Financial Instruments