# Marketing Material - Data as of 31.03.2024

NAV per share EUR 187.74

#### **Fund description**

#### Investment objective and overview

The Fund actively invests in Japanese equities and in implementing its investment policy pursues a strategy which seeks to invest in leading Japanese companies which the Investment Managers believe have long-term growth potential, a high return on equity, low gearing and a discount to calculated market value at the time of purchase. The Fund is suitable for long-term equity investors who are convinced of the potential of the Japanese market and wish to benefit from its development.

#### Opportunities

The Fund invests in a broadly diversified equity universe and seeks opportunities for returns wherever they exist.

The objective is to identify the potential investments that, in the Investment manager's opinion, are attractive and could generate positive opportunities for investors.

The Fund gives access to an actively managed portfolio of Japanese equities

A highly qualified and experienced management team actively manages the Fund on the basis of a fundamental valuation approach.

#### **Risk factors**

Capital at Risk: all financial investments involve an element of risk. Therefore, the value of the investment and the income from it will vary and the

# initial investment amount cannot be guaranteed.

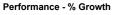
Currency Risk - Non Base Currency Share Class: non-base currency share classes may or may not be hedged to the base currency of the Fund. Changes in exchange rates will have an impact on the value of shares in the Fund which are not denominated in the base currency. Where hedging strategies are employed, they may not be fully effective.

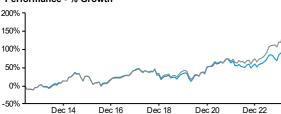
Equity: investments in equities (directly or indirectly via derivatives) may be subject to significant fluctuations in value. Liquidity Risk: some investments can be difficult to sell quickly which may affect the value of the Fund and, in extreme market conditions, its ability to meet redemption requests

Single Country Risk: investment in companies of a single country may be subject to greater political, social, economic and tax risks and may be more volatile than investments in more broadly diversified funds. Local tax law may change retrospectively and without notice. List Not Exhaustive: This list of risk factors is not exhaustive. Please refer to the relevant Fund's Prospectus.

Fund performance Performance in %	Cumulative							Annualised		
	YTD	1M	3M	1Y	3Y	5Y	Since launch	3Y	5Y	Since launch
Fund	8.61	1.74	8.61	26.84	26.09	63.15	106.47	8.05	10.28	6.90
Benchmark	19.50	4.03	19.50	47.25	57.59	101.99	163.22	16.40	15.09	9.31
Rolling performance										

Mar - Mar (%)	2019 - 2020	2020 - 2021	2021 - 2022	2022 - 2023
Fund	-11.24	45.78	-2.82	2.29
Benchmark	-9.71	41.96	1.88	5.05







\*\*Risk free rate is Average EUR 1 Month Deposit Rate



## Lower risk



#### **Fund facts**

Fund management company: GAM (Luxembourg) S A Investment management company: GAM Investment Management (Switzerland) AG, GAM Japan Limited Fund managed by: Ernst Glanzmann, Lukas Knüppel, Goro Takahashi Legal structure: SICAV (LU) - Partie I Domicile: Luxembourg Benchmark: MSCI Japan 100% Hedged in EUR Net Total Return IA Sector: Japan Inception date of the fund: 28.05.1993 Inception date of the class: 17.05.2013 Total fund assets: EUR 37.38 m Base currency of the class: EUR Currency hedging: hedged against base currency Dealing day: Daily Subscriptions (Cut off): Daily (Notice 1 BD 15:00 CET) Redemptions (Cut off): Daily (Notice 1 BD 15:00 CET) Management fee: 1.20% Please see the current fund prospectus for further details on fees and charges. Ongoing charge: 1.89%, 31.12.2023 ISIN: LU0915178924 Bloomberg: JBJPEAH LX Valoren: 21114420 **WKN:** A1T89K Data sources: RIMES

### **Contact details**

GAM (Luxembourg) S.A. Grand-Rue 25 1661 Luxembourd Tel: +352 26 48 44 01

26.84

47.25

12.74

n.a.

n.a.

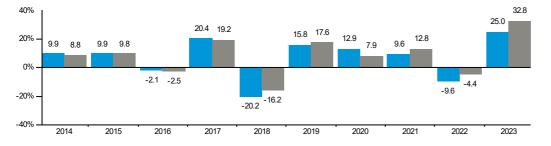
1.09

n.a.

2023 - 2024

For updates on this fund see www.gam.com. Access may be subject to certain restrictions.

#### Calendar year performance in %



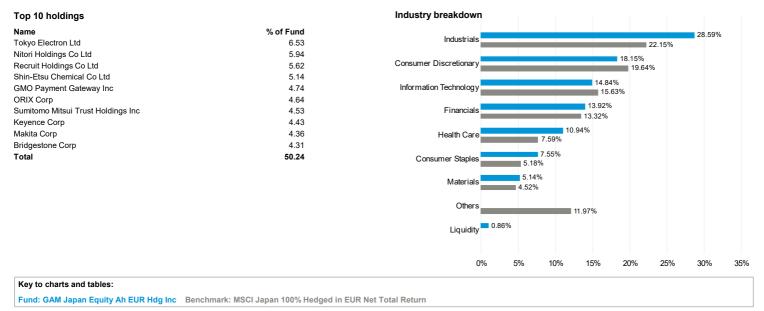
Key to charts and tables:

Fund: GAM Japan Equity Ah EUR Hdg Inc Benchmark: MSCI Japan 100% Hedged in EUR Net Total Return

Past performance is not an indicator of future performance and current or future trends. The performance values refer to the net asset value and are calculated without the commission and costs incurred on issue, redemption or swapping (e.g. transaction and custody costs of the investor). The fund does not include the security of capital which is characteristic of a deposit with a bank or building society. The indications are based on figures denominated in EUR. If this currency is different from the currency of the country in which the investor is resident, the return may increase or decrease as a result of currency fluctuations. Indices cannot be purchased directly.

Before subscribing, please read the prospectus and the KIID which are available at www.gam.com or from your distributor.

#### **Asset allocation**



Allocations and holdings are subject to change. Past performance is not an indicator of future performance and current or future trends.

#### Glossary

Ongoing charge: the ongoing charge is a measure of the annual expenses incurred by a fund and is expressed as a percentage. It allows an accurate comparison of the costs of funds from different companies to be made.

Risk rating: The summary risk indicator is a combination of a market risk measure and credit risk measure. The market risk measure is based on an annualized volatility measure, calculated over the last 5 years of history if available. Where 5 years' performance history is not available the data is supplemented by proxy fund, benchmark data or a simulated historical series as appropriate. This profile is determined using historical data, as such may not be a reliable indication for the future risk profile. The credit risk measure is assessing credit and concentration risk within the portfolio. The indicators are not guaranteed and may shift over time. The lowest category does not mean 'risk free'.

#### Important legal information

Source: CAM, unless otherwise stated. (Where applicable and, unless otherwise noted performance is shown not of fees, on a N4V to basis). CAM has not independently refined the information from other sources and the discounce in a contract two or compared is contrary to lows or other regulations. The responsibility for any high fragments of the version of the discounce in a contract two or compared is contrary to lows or other regulations. The responsibility of any high fragments of the discounce is an analysic to charge. The responsibility of a version of the discounce is and the discounce

# GAM Investments

other purpose, nor be furnished to any other person other than those to whom copies have been sent. Any offeree who purchases the product is purchasing it according to its own understanding, for its own benefit and on its own account and with no aim or intention of distributing or offering it to other parties. Any offeree who purchases the product has such knowledge, expertise, and experience in financial and business matters as to be capable of evaluating the risks and merits of an investment in the product. Nothing in this marketing document should be considered Investment Advice or Investment Marketing and Portfolio Management Law, 1995. Within the UK, this material has been issued and approved by GAM London Ltd, 8 Finsbury Circus, London EC2M 7GB, authorised and regulated by the Financial Conduct Authority. The Management Company may decide to terminate the marketing arrangements made for the fund(s) in accordance with Article 93a of Directive 2009/65/EC / Article 32a of Directive 2011/61/EU (as applicable). A summary of shareholder rights can be obtained, free of charge, on the internet: www.gam.com/en/policies-and-disclosures.