





LO FUNDS - ALL ROADS MULTI-ASSET, SYST. HDG, (GBP) M

FUND FACTS

Domicile	Luxembourg/SICAV
Fund inception date	19 January 2012
Currency of Fund Currency of share class	EUR GBP Hedged
Registered in	BE, CH, ES, FR, GB, LI, LU, NL, SG
Fund manager A	A. Storno (CFA), S.K. Wong, T. Béchu
Net assets (all classes) Number of positions	GBP 314.09 million 25
Liquidity (sub./red.)	Daily
Min. investment	EUR 3'000 or equivalent
Management fee	0.55%
Distribution fee	0.00%
Performance fee	0.00%
TER max (31 March 20	16) 0.90%

RISK AND REWARD PROFILE

1	2	3	4	5	6	7
Low						High

CODES	Class A
ISIN	LU0866411787
Bloomberg	LOARSMA LX
Telekurs	20273579
NAV	GBP 12.13

FISCAL INFORMATION

EUSD	In Scope
UKRFS	No
DE InvStG	Not transparent

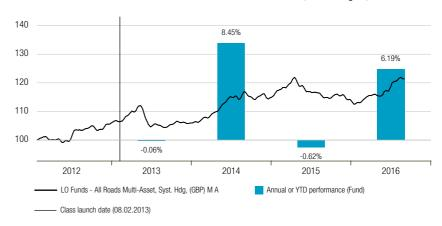
RATINGS

Morningstar Rating	****
--------------------	------

HIGHLIGHTS

LO Funds - All Roads Multi-Asset is a rule-based UCITS portfolio. Its long-only multi-asset strategy has been in place since January 2012. The fund applies a risk-based methodology. As asset classes tend to perform differently depending on the phase of the economic cycle, the fund aims to limit exposure to any particular economic phase but rather generate steady performance over the full market cycle. The fund aims to offer higher risk-adjusted returns than traditional asset allocation while controlling risk. It invests in various asset classes including equities, sovereign and corporate bonds (in both developed and emerging markets) and commodities through liquid instruments. Application of the strategy further diversifies by building exposures to alternative risk premia in a systematic, liquid and transparent manner. Risk management includes a dynamic drawdown mechanism that aims to limit excessive losses.

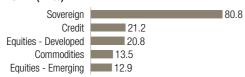
NET PERFORMANCE AND ANNUAL PERFORMANCE IN GBP Jan 26, 2012 - Aug 31, 2016



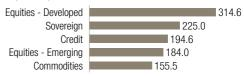
	Cumulative	Annualized	
NET PERFORMANCE IN GBP	Fund	Fund	
YTD	6.19%	_	
1 month	0.15%	_	
3 months	4.22%	_	
1 year	5.49%	_	
3 years	16.04%	5.06%	
Total return (since 26.01.2012)	21.32%	4.28%	

STATISTICS 26.01.2012 - 31.08.2016	Fund
Annualised volatility	4.79%
Sharpe ratio	0.76
Maximum drawdown	-6.45%

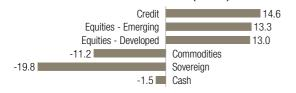
PORTFOLIO BREAKDOWN (IN %)



RISK CONTRIBUTION (IN BPS)



PERFORMANCE CONTRIBUTION - 1 MONTH (IN BPS)



PERFORMANCE CONTRIBUTION - YTD (IN BPS)

4
.4

	2012	2013	2014	2015	2016
MONTHLY RETURNS IN %	Fund	Fund	Fund	Fund	Fund
January	0.3	-0.0	0.2	2.0	-0.6
February	1.1	1.6	1.7	1.6	0.5
March	-1.2	2.3	0.7	0.4	1.6
April	0.5	1.4	1.1	0.1	-0.3
May	-0.5	-3.0	2.5	-0.5	0.7
June	0.2	-3.3	1.8	-2.0	2.1
July	3.6	0.3	-0.6	-0.1	2.0
August	0.1	-0.6	2.6	-1.4	0.2
September	1.1	0.8	-1.7	-0.5	
October	-1.7	1.2	0.4	1.4	
November	1.7	-0.3	0.7	-0.1	
December	0.9	-0.4	-1.2	-1.4	
Year	6.1	-0.1	8.4	-0.6	6.2



AUGUST 2016

PARTICULAR RISKS

The following risks may be materially relevant but may not always be adequately captured by the synthetic risk indicator and may cause additional loss:

- Counterparty risk: When a fund is backed by a guarantee from a third party, or where its investment exposure is obtained to a material degree through one or more contracts with a counterparty, there could be a material risk that the counterparty to the transactions will fail to honor its contractual obligations. This may result in a financial loss to the Fund.
- Risks linked to the use of derivatives and financial techniques: Derivatives and other

financial techniques used substantially to obtain, increase or reduce exposure to assets may be difficult to value, may generate leverage, and may not yield the anticipated results. All of this could be detrimental to fund performance.

 Model Risk: Models may be misspecified, badly implemented or may become inoperative when significant changes take place in the financial markets or in the organization. Such a model could unduly influence portfolio management and expose to losses.

For more details about risk, see section 5 "Risk Factors" of the prospectus.

GLOSSARY

Risk and Reward Profile: This indicator (SRRI) represents the annualized historical volatility of the Sub-Fund over a 5-year period. Where there are less than 5 years worth of data, missing returns are simulated using an appropriate benchmark. The SRRI may change over time and should not be used as an indicator of future risk or returns. Even the lowest risk classification does not imply that the Sub-Fund is risk-free or that

capital is necessarily guaranteed or protected.

Drawdown: A draw down is usually quoted as the percentage between the peak and trough of an investment during a specific period. It can help to compare an investment's possible reward to its risk.

DISCLAIMER

This document is intended as advertising material.

This document has been prepared by Lombard Odier Funds (Europe) S.A. and is issued by Lombard Odier Asset Management (Europe) Limited, a private limited company incorporated in England and Wales with registered number 07099556, having its registered office at Queensberry House, 3 old Burlington Street, London, United Kingdom, WIS 2/8P, London, United Kingdom, WIS 2/8P, London Goldier (London) Report Ordier (London) Report (Lond

W1S 3AB, Lombard Odier Investment Managers ("LOIM") is a trade name. The fund mentioned in this document (hereinafter the "Fund") is a Luxembourg investment company with variable capital (SICAV). The Fund is authorised and regulated by the Luxembourg Supervisory Authority of the Financial Sector (CSSF) as a UCITS within the meaning of EU Directive 2009/65/EC, as amended. The management company of the Fund is Lombard Odier Funds (Europe) S.A. (hereinafter the "Management Company"), a Luxembourg based public limited company (SA), having its registered office at 5, Allée Scheffer, L-2520 Luxembourg, authorized and regulated by the CSSF as a Management Company within the meaning of EU Directive 2009/65/EC, as amended. The Fund is only registered for public offering in certain jurisdictions. Consequently, the offering of the Fund's shares may be restricted in certain jurisdictions. Prospective investors must inform themselves of, and observe, such restrictions, including legal, tax, foreign exchange or other restrictions in their relevant jurisdictions. Posither this document nor any part of it shall form the basis of, or be relied on in connection with, any contract to purchase or subscription for the Fund's shares. Any such acquisition may only be made on the basis of the official documents of the Fund each in their final form. The articles of association, the prospectus, the Key Investor Information Document, the subscription form and the most recent annual and semi-annual reports are the only official offering documents of the Fund's shares (the "Offering Documents"). They are available in English and in French, free of charge, at the registered office of the Fund or of the Management Company, from the distributors of the Fund or from the local representatives as mentioned below.

the Fund or from the local representatives as mentioned below.

Austria Supervisory Authority: Finanzmarkaufsicht (FMA), Representative: Erste Bank der österreichischen Sparkassen AG, Graben 21, A-1010 Wien - Belgium: Supervisory Authority: Autorité des services et marchés financiers (FSMA), Financial Service: CACEIS Belgium S.A., Avenue du Port 86C, b320, 1000 Brusseis - The withholding tax applicable in Belgium is 25%. The Taxe sur les Opérations de Bourse (TOB) applicable on redemption and conversion of capitalizing shares is 1.32% with a maximum of EUR 2000 per transaction. The publication media where the NAV are available for Belgian investors (approved website by FSMA and choosen by LO): www.fundinfo.com. For the management of complaints you may refer to CACEIS Belgium SA, Avenue du Port 86C, b320, 1000 Brussels, Belgium. The mediation of all complaints will be handled by Lombard Odier (Europe) Luxembourg – succursale de Belgique, Service de mediation, Avenue Louise 81, bte 12, 1050 Brussels, Belgium as an affiliate institution to the Ombudsfin. - France. Supervisory Authority: Autorité des marchés financer (AMF), Representative: CACEIS Bank, place Valhubert 1-3, F-75013 Paris - Germany. Supervisory Authority: Bundesanstalt für Finanzdienstleistungsaufsicht (BaFin), Representative: DekaBank Deutsche Girozentrale, Mainzer Landstraße 16, F-60325 Frankfurt am Main - Italy. This facishet is for professional investor only. Supervisory Authority: Banca d'Italia (B0I) / ConSob, Paying Agents: Société Générale Securities Services S.p.A., Via Benigno Crespi, 19/A - MAC 2, 20159 Milano, State Street Bank S.p.A. Via Ferrante Aporti, 10, 20125 Milano, Banca Sella Holding S.p.A., Piazza Gaudenzio Sella, 1, 13000 Biella, Allfunds Bank S.A., filiale italianavia Santa Margherita 7, 20121 Milano, - Liechtenstein. Supervisory Authority: Finanzmarkaufsicht Liechtenstein ("FMA"), Representative: Verwaltungs- und Privat-Bank Aktiengesellschaft, Aeuleistrasse 6, LI-9490 Vaduz, LGT Bank AG Herrengasse 12, 9490 Vaduz, Liechtenst

NOTICE TO RESIDENTS OF THE UNITED KINGDOM The Fund is a Recognised Scheme in the United Kingdom under the Financial Services & Markets Act 2000. Potential investors in the United Kingdom are advised that none of the protections afforded by the United Kingdom regulatory system will apply to an investment in LO Funds and that compensation will not generally be available under the Financial Services Compensation Scheme. This document does not itself constitute an offer to provide discretionary or non-discretionary investment management or advisory

services, otherwise than pursuant to an agreement in compliance with applicable laws, rules and regulations. An investment in the Fund is not suitable for all investors. Making an investment in a Fund is speculative. There can be no assurance that the Fund's investment objective will be achieved or that there will be a return on capital. Past or estimated performance is not necessarily indicative of future results and no assurance can be made that profits will be achieved or that substantial losses will not be incurred. Where the fund is denominated in a currency other than an investor's base currency, changes in the rate of exchange may have an adverse effect on price and income All performance figures reflect the reinvestment of interest and dividends and do not take account the commissions and costs incurred on the issue and redemption of shares/units; performance figures are estimated and unaudited. Net performance shows the performance net of fees and expenses for the relevant fund/share class over the reference period. This document does not contain personalized recommendations or advice and is not intended to substitute any professional advice on investment in financial products. Before making an investment in the Fund, an investor should read the entire Offering Documents, and in particular the risk factors pertaining to an investment in the Fund, consider carefully the suitability of such investment to his/her particular circumstances and, where necessary, obtain independent professional advice in respect of risks, as well as any legal, regulatory, credit, tax and accounting consequences. This document is the property of LOIM and is addressed to its recipient exclusively for their personal use. It may not be reproduced (in whole or in part), transmitted, modified, or used for any other purpose without the prior written permission of LOIM. It is not intended for distribution, publication, or use in any jurisdiction where such distribution, publication, or use would be unlawful. This document contains the opinions of LOIM, as at the date of issue. The information and analysis contained herein are based on sources believed to be reliable. All information and opinions as well as the prices indicated may change without notice. The contents of this document are intended for persons who are sophisticated investment professionals and who are either authorised or regulated to operate in the financial markets or persons who have been vetted by LOIM as having the expertise, experience and knowledge of the investment matters set out in this document and in respect of whom LOIM has received an assurance that they are capable of making their own investment decisions and understanding the risks involved in making investments of the type included in this document or other persons that LOIM has expressly confirmed as being appropriate recipients of this document. If you are not a person falling within the above categories you are kindly asked to either return this document to LOIM or to destroy it and are expressly warned that you must not rely upon its contents or have regard to any of the matters set out in this document in relation to investment matters and must not transmit this document to any other person. Neither this document nor any copy thereof may be sent, taken into, or distributed in the United States of America, any of its territories or possessions or areas subject to its jurisdiction, or to or for the benefit of a United States Person. For this purpose, the term "United States Person" shall mean any citizen, national or resident of the United States of America, partnership organized or existing in any state, territory or possession of the United States of America, a corporation organized under the laws of the United States or of any state, territory or possession thereof, or any estate or trust that is subject to United

States Federal income tax regardless of the source of its income.

Source of the figures: Unless otherwise stated, figures are prepared by LOIM.

Important information on benchmarks: Any benchmarks/indices cited herein are provided for information purposes only. No benchmark/index is directly comparable to the investment objectives, strategy or universe of a fund. The performance of a benchmark shall not be indicative of past or future performance of any fund. It should not be assumed that the relevant fund will invest in any specific securities that comprise any index, nor should it be understood to mean that there is a correlation between such fund's returns and any index returns.

Important information on target performance/risk. Target performance/risk represents a portfolio construction goal. It does not represent past performance/risk and may not be representative of actual future performance/risk.

Important information on portfolio composition: The portfolio information provided in this document is for illustrative purposes only and does not purport to be recommendation of an investment in, or a comprehensive statement of all of the factors or considerations which may be relevant to an investment in, the referenced securities. They illustrate the investment process undertaken by the manager in respect of a certain type of investment, but may not be representative of the Fund's past or future portfolio investments as a whole and it should be understood that they will not of themselves be sufficient to give a clear and balanced view of the investment process undertaken by the manager or of the composition of the investment portfolio of the Fund. As the case may be, further information regarding the calculation methodology and the contribution of each holding in the representative account to the overall account's performance can be obtained by the Fund or the Management Company.

© 2016 Lombard Odier Investment Managers – all rights reserved.