

# UBAM - EUROPE EQUITY DIVIDEND+

PORTFOLIO INVESTED IN HIGH QUALITY EQUITIES DELIVERING SUSTAINABLE YIELDS

## MONTHLY FINANCIAL REPORT FOR THE CLASS A CAPITALISATION SHARE AS OF 31.07.2015

### INVESTMENT APPROACH

- Create a high-quality, diversified portfolio of defensive equities: average yield 5%, average rating A
- Exclude any company that has cut its dividend by 50% in any year of the last ten.
- Equity portfolio targets a 5% payout and lower volatility than the broad market.
- Option overlay: sell calls to generate additional income and further reduce portfolio volatility.

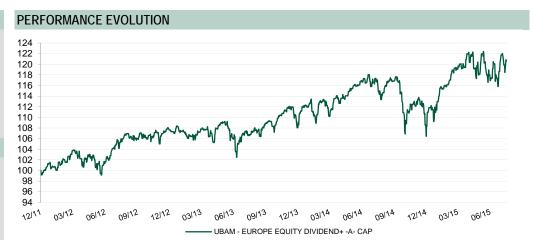
### ABOUT THE FUND

- Stock selection expertise: UBP's European Equity team consists of four experienced fund managers with an excellent long-term track record.
- Option overlay expertise: carried out by UBP's senior research analyst responsible for option-trading strategies and UBP's currency manager.
- Diversified portfolio of 20-25 stocks, maximum sector exposure 30%, maximum country exposure 50%, maximum non-EU exposure 25%.
- Average credit rating: A
- Equally-weighted portfolio
- All stocks individually covered by a systematic call strategy

## **FUND CHARACTERISTICS**

Currency	EUR
NAV	120.61
Bid / Offer price	NAV
Fund's AUM	EUR 49.25 millions
Track record since	15/12/2011
Investment horizon	3 to 5 years
Minimum investment	-
Subscription	Daily
Redemption*	Daily
Price publication	www.ubp.com
Index*	MSCI Eur. High Div.
Management fees	1.50%
Fund domicile	LU - Luxembourg
Number of holdings	23

<sup>\*</sup>The index is mentioned for information only. The investment goal is neither to follow nor to outperform a reference index.

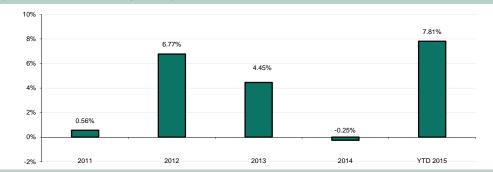


First value of the chart rebased to 100.

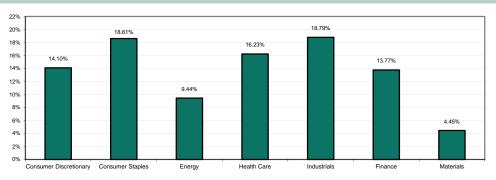
## PERFORMANCE HISTORY

	YTD	2014	2013	2012	2011	
UBAM - Europe Eq. Dividend+	7.81%	-0.25%	4.45%	6.77%	0.56%	
MSCI Europe High Div	14.16%	9.80%	21.72%	6.44%	3.61%	
ML EMU A-rated Corporate Large Cap Rated	-0.44%	8.53%	1.32%	12.21%	0.86%	
	July 2015	Three months	1 year	3 years	5 years	Since inception
UBAM - Europe Eq. Dividend+	3.28%	1.23%	4.23%	14.18%	14.18%	20.61%
MSCI Europe High Div	3.89%	-0.97%	15.49%	56.58%	56.58%	68.27%
ML EMU A-rated Corporate Large Cap Rated	1.12%	-1.09%	2.82%	13.57%	13.57%	23.91%
	Volatility	Sharpe	Informa	ation ratio	Tracki	ing error
UBAM - Europe Eq. Dividend+	8.07%	0.75	NA		NA	
MSCI Europe High Div	13.70%	1.12				
ML EMU A-rated Corporate Large Cap Rated	2.40%	2.38				

## **CALENDAR YEAR PERFORMANCE**



### **SECTOR ALLOCATION**





## **UBAM – EUROPE EQUITY DIVIDEND+**

PORTFOLIO INVESTED IN HIGH QUALITY EQUITIES DELIVERING SUSTAINABLE YIELDS

### MONTHLY FINANCIAL REPORT FOR THE CLASS A CAPITALISATION SHARE AS OF 31.07.2015

## **FUND REFERENCES**

 ISIN code C
 LU0717718067

 ISIN code D
 LU0717718224

 Security number C
 1443646700

 Security number D
 1443647000

 Swiss Valor C
 144364670

 Swiss Valor D
 144364700

 Bloomberg code
 UEEQDPA

#### **ADMINISTRATION**

Management Company

UBP Asset Management (Europe) S.A. 287-289 route d'Arlon, L-1150 Luxembourg

General distributor, Swiss representative and Swiss paying agent

Union Bancaire Privée, UBP SA, 96-98 rue du Rhône, case postale 1320, 1211 Genève 1

Administrative agent, registrar and transfer agent

CACEIS Bank Luxembourg S.A.

5, allée Scheffer, L-2520 Luxembourg

Custodian bank

Union Bancaire Privée (Europe) S.A. 287-289 route d'Arlon L-1150 Luxembourg

287-289 route d'Arlon L-1150 Luxembourç Auditor

Auditor

Deloitte Audit S.à.r.l.

560 rue de Neudorf, L-2220 Luxembourg

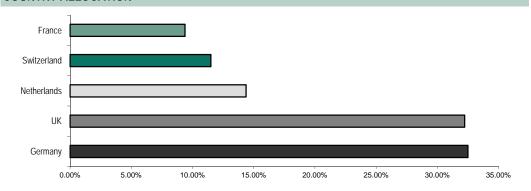
Legal form

Luxembourg SICAV (UCITS, Luxembourg law of 17/12/2010).

### **DISCLAIMER**

This document is a marketing document and reflects the opinion of Union Bancaire Privée, UBP SA or any entity of the UBP Group (hereinafter 'UBP') as of the date of issue. It is not intended for distribution, publication, or use in any jurisdiction where such distribution, publication, or use would be unlawful, nor is it directed to any person or entity to which it would be unlawful, nor is it directed to any person or entity to which it would be unlawful to direct such a document. This document has been made on a best efforts basis and is furnished for information purposes only and does not constitute an offer or a recommendation to purchase or sell any security, unless otherwise provided for in the present disclaimer. The opinions herein do not take into account individual clients' circumstances, objectives, or needs. Each client must make his own independent decisions regarding any securities or financial instruments mentioned herein. Before entering into any transaction, each client is urged to consider the suitability of the transaction in relation to his particular circumstances and to independently review, with professional advisors as necessary, the specific risks incurred, in particular at the financial, regulatory and tax levels. The information and analysis contained herein have been based on sources believed to be reliable. However, UBP does not guarantee their timeliness, accuracy, or completeness, nor does it accept any liability for any loss or damage resulting from their use. All information and opinions are subject to change without notice. Past performance is no guarantee for current or future returns. This document has not been produced by UBP's financial analysts and is not to be considered as financial research. The investments mentioned herein may be subject to risks that are difficult to quantify and to integrate into the valuation of investments. Upon request, UBP is available to provide more information to clients on risks associated with specific investments. The present document const

### **COUNTRY ALLOCATION**



### **HOLDINGS & EXPOSURES**

Stocks	Country	Sector	Exposure	Return EUR
ALLIANZ SE	Germany	Financials	4.61%	6.73%
ASTRAZENECA PLC	UK	Health Care	4.71%	7.56%
BASF N	Germany	Industrials	4.42%	-0.34%
BHP BILLITON PLC	UK	Materials	4.45%	-5.26%
BRITISH AMERICAN TOBACCO PLC	UK	Consumer Staples	4.91%	11.37%
DEUTSCHE BOERSE AG -NAMEN-AKT	Germany	Financials	4.50%	11.29%
DEUTSCHE POST AG NAMEN-AKT	Germany	Industrials	4.57%	5.02%
DEUTSCHE TELEKOM AG NAMEN-AKT.	Germany	Telecom Services	4.61%	6.47%
DIAGEO PLC	UK	Consumer Staples	4.32%	-2.74%
HSBC HOLDINGS PLC	UK	Financials	4.66%	1.75%
NESTLE SA -NOMINATIVE(S)-	Switzerland	Consumer Staples	4.68%	6.34%
NOVARTIS SA -NOMINATIVE(S)-	Switzerland	Health Care	4.52%	6.84%
PEARSON PLC	UK	Consumer Discretionary	4.42%	-0.10%
RELX NV NV	Netherlands	Consumer Discretionary	4.77%	8.60%
ROCHE HOLDING AG BON DE JOUISSANC	Switzerland	Health Care	2.30%	4.46%
ROYAL DUTCH SHELL PLC -A-	UK	Energy	4.75%	3.19%
ROYAL PHILIPS N.V.	Germany	Industrials	4.94%	10.93%
SANOFI	France	Health Care	4.70%	11.03%
SIEMENS AG	Germany	Industrials	4.85%	7.85%
SOUTH32 LTD -GBP	Australia	Materials	0.00%	-2.22%
TOTAL SA	France	Energy	4.69%	3.45%
UNILEVER NV CERT.	Netherlands	Consumer Staples	4.70%	9.25%
WOLTERS KLUWER NV	Netherlands	Consumer Discretionary	4.92%	13.27%

## REGISTRATION AND DOCUMENTATION

Countries where distribution is authorised:

Luxembourg, the Netherlands, Belgium (classes A and R), France, Germany, Austria, Spain (classes AC, IC and RC), the United Kingdom, Sweden, Finland and Singapore: only for (i) institutional investors pursuant to Section 304 of the Securities and Futures Act, Chapter 289 of Singapore ("SFA") and for (ii) relevant persons pursuant to Section 305(2), and in accordance with the conditions specified in Section 305 of the SFA.

Registered office Union Bancaire Privée (Europe) S.A., 287-289 route d'Arlon, L-1150 Luxembourg

Representatives:

Belgium Fund Administration Service & Technology Network Belgium, Avenue du Port 86 C,

b320, B-1000 Bruxelles

France Caceis Bank, 1-3, Place Valhubert, F-75206 Paris Cedex 13

Germany Sal. Oppenheim Jr. & Cie. KGaA, Unter Sachsenhausen 4, D-50667 Köln

Austria Erste Bank der Österreichischen Sparkassen AG, 21 Graben, A-1010 Wien

Spain Allfunds Banks S.a, 57 Nuria, E-28034 Madrid. UBP Gestion Institutional S.A.,

Avenida Diagonal 520 2°, 2a-B, E-08006 Barcelona

United Kingdom Union Bancaire Privée, 26 St James's Square, London SW1Y 4JH

Sweden Carnegie Investment Bank AB, Gustav Adolfs Torq 18, SE-Stockholm 103 38

Singapore Union Bancaire Privée (Singapore) Ltd, 6 Battery Rd # 15-01, SG-Singapore 049909