GAM Sustainable Emerging Equity Ordinary USD Acc

Marketing Material - Data as of 31.03.2023 NAV per share USD 14.9357

Fund description

Investment objective and overview

The investment objective of the Fund is to achieve capital appreciation. The Fund seeks to achieve this objective through investing primarily in equities (e.g. shares) of companies listed on or dealt in Recognised Markets in Emerging Markets or which are listed on or dealt in Recognised Markets outside of the Emerging Markets but which generate the bulk of their earnings in Emerging Markets.

The Fund invests in a broadly diversified equity universe and seeks opportunities for returns wherever they exist.

The Fund gives investors easy access to the emerging markets. Many of these countries may offer attractive potential returns in various asset

The objective is to identify the potential investments that, in the Investment manager's opinion, are attractive and could generate positive

A highly qualified and experienced management team actively manages the Fund on the basis of a fundamental valuation approach

Capital at Risk: all financial investments involve an element of risk. Therefore, the value of the investment and the income from it will vary and the

initial investment amount cannot be guaranteed.

Counterparty / Derivatives Risk: if a counterparty to a financial derivative contract were to default, the value of the contract, the cost to replace it

and any cash or securities held by the counterparty to facilitate it, may be lost.

Currency Risk: the value of investments in assets that are denominated in currencies other than the base currency will be affected by changes in the relevant exchange rates which may cause a decline. **Equity:** investments in equities (directly or indirectly via derivatives) may be subject to significant fluctuations in value

Market Risk / Emerging Markets: emerging markets will generally be subject to greater political, market, counterparty and operational risks.

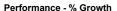
Single Country Risk: investment in companies of a single country may be subject to greater political, social, economic and tax risks and may be more volatile than investments in more broadly diversified funds. Local tax law may change retrospectively and without notice.

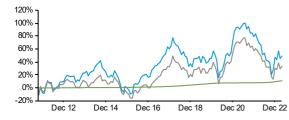
Special Country Risk / China: changes in China's political, social or economic policies may significantly affect the value of the Fund's investments.

China's tax law is also applied under policies that may change without notice and with retrospective effect

Fund performance

Performance in %	Cumulative						Annualised			
	YTD	1M	3M	1Y	3Y	5Y	Since launch	3Y	5Y	Since launch
Fund	3.88	2.61	3.88	-10.15	28.60	-10.25	49.36	8.75	-2.14	3.54
Benchmark	3.96	3.03	3.96	-10.70	25.36	-4.32	33.48	7.83	-0.88	2.53
Rolling performance										
Mar - Mar (%)		2018 - 2	019	2019 - 2	020	2020 - 20)21	2021 - 2022	20)22 - 2023
Fund		-12	2.50	-20	0.24	64	.22	-12.84		-10.15
Benchmark		-7	7.28	-11	7.69	58	.39	-11.37		-10.70





Fund statistics*

Statistic	Fund	Benchmark
Annualised standard deviation (%)	20.75	18.63
Beta	1.05	n.a.
Correlation	0.94	n.a.
Sharpe ratio**	0.35	0.34
Tracking error (%)	6.85	n.a.
* Computed over 3 years		

Statistic	Fund	Benchmark	
Annualised standard deviation (%)	20.75	18.63	
Beta	1.05	n.a.	
Correlation	0.94	n.a.	
Sharpe ratio**	0.35	0.34	
Fracking error (%)	6.85	n.a.	
Computed over 3 years			

Risk profile



Fund facts

Fund management company: GAM Fund

Management Limited

Investment management company: GAM International Management Limited, GAM Hong Kong Limited

Fund managed by: Tim Love, Joaquim Nogueira Legal structure: PLC (IE)

Domicile: Ireland

Benchmark: MSCI EM (Emerging Markets) in USD

Net Total Return

Benchmark 2: Average USD 1 Month Deposit Rate

Return

Inception date of the fund: 25.07.2011 Inception date of the class: 16.09.2011 Total fund assets: USD 11.95 m

Base currency of the class: USD Currency hedging: not hedged against base

currency Min investment of the class: USD 10,000

Dealing day: Daily Subscriptions (Cut off): Daily (Notice 1 BD 12:00 GMT Standard Time)

Redemptions (Cut off): Daily (Notice 1 BD 12:00

GMT Standard Time)

Investment manager and sponsor fees: 1.60% Please see the current fund prospectus for

further details on fees and charges. Ongoing charge: 1.82%, 31.12.2022 ISIN: IE00B5B44815 Bloomberg: GSNSEMA ID SEDOL: B5B4481

Valoren: 12309312 WKN: A1JKU5 Data sources: RIMES

Contact details

GAM Fund Management Limited Dockline

Mayor Street, IFSC, Dublin, Ireland Freephone: 0800 919 927 (UK only)

Tel: +353 (0) 1 6093927

Fax: +353 (0) 1 6117941

For updates on this fund see www.gam.com. Access may be subject to certain restrictions

Calendar year performance in %



Key to charts and tables:

Fund: GAM Sustainable Emerging Equity Ordinary USD Acc Benchmark: MSCI EM (Emerging Markets) in USD Net Total Return Benchmark 2: Average USD 1 Month Deposit Rate Return

**Risk free rate is Average USD 1 Month

Past performance is not an indicator of future performance and current or future trends. The performance values refer to the net asset value and are calculated without the commission and costs incurred on issue, redemption or swapping (e.g. transaction and custody costs of the investor). The fund does not include the security of capital which is characteristic of a deposit with a bank or building society. The indications are based on figures denominated in USD. If this currency is different from the currency of the country in which the investor is resident, the return may increase or decrease as a result of currency fluctuations. Indices cannot be purchased directly

Before subscribing, please read the prospectus and the KIID which are available at www.gam.com or from your distributor.



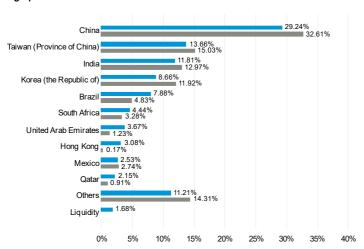


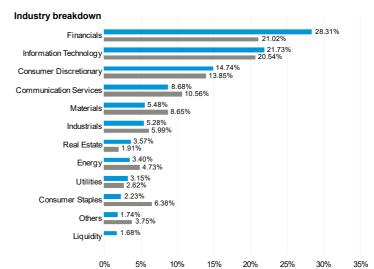
Asset allocation

Top 10 holdings

Name	% of Fund
Taiwan Semiconductor Manufacturing Co Ltd	8.51
Tencent Holdings Ltd	5.19
Samsung Electronics Co Ltd (PFD)	3.28
Housing Development Finance Corp Ltd	2.53
Meituan	2.47
Alibaba Group Holding Ltd (ADR)	2.41
Reliance Industries Ltd	2.22
Qatar National Bank QPSC	2.15
China Merchants Bank Co Ltd	1.93
China Resources Land Ltd	1.76
Total	32.45

Geographic breakdown





Key to charts and tables:

Fund: GAM Sustainable Emerging Equity Ordinary USD Acc Benchmark: MSCI EM (Emerging Markets) in USD Net Total Return

Allocations and holdings are subject to change. Geographic breakdown is classified using country of risk. Past performance is not an indicator of future performance and current or future frends

Glossary

Risk rating: The summary risk indicator is a combination of a market risk measure and credit risk measure. The market risk measure is based on an annualized volatility measure, calculated over the last 5 years of history if available. Where 5 years' performance history is not available the data is supplemented by proxy fund, benchmark data or a simulated historical series as appropriate. This profile is determined using historical data, as such may not be a reliable indication for the future risk profile. The credit risk measure is assessing credit and concentration risk within the portfolio. The indicators are not guaranteed and may shift over time. The lowest category does not mean 'risk free'.

Ongoing charge: the ongoing charge is a measure of the annual expenses incurred by a fund and is expressed as a percentage. It allows an accurate comparison of the costs of funds from different companies to be made.

Important legal information

Source: GAM, unless otherwise stated, (Where applicable and, unless otherwise noted, performance is shown net of fees, on a NAV to NaV basis) GAM has not independently verified the information from other sources and GAM gives no assurance, expressed or implied, as to whether such information is accurate, true or proping the property of the property



Exchange AB, Linnégatan 9-11, SE-114 47 Stockholm or on the internet at www.gam.com. UK: As far as UCITS domiciled in Ireland described herein are recognised schemes under section 264 of the Financial Services and Markets Act 2000: Copies of the legal documents can be obtained in English, free of charge, from the Facilities Agent GAM Sterling Management Limited, 8 Finsbury Circus, London EC2M 7GB (authorised and regulated by the FCA) or on the internet at www.gam.com. Investments in the funds are not protected by the Financial Services Compensation Scheme. ITALY: This document shall not be used as advertising material for public distribution or any other kind of public offering of the funds, their sub-funds or share categories. The Prospectus, the Key Investor Information Document KIID, the annual, the semi-annual reports as well as the subscription form and the Italian distribution partners'list of each subfund are not included in the above mentioned restriction. The English version of the prospectus and the Italian distribution partners'list of each subfund are not included in the above mentioned restriction. The English version of the prospectus and the Italian distribution partners'list of each subfund are not included in the above mentioned restriction. The English version of the prospectus and the Italian version of the KIID can be obtained, free of charge, on the internet at www.gam.com. ASIA PACIFIC: In other countries in Asia Pacific, this material should only be distributed in accordance with the applicable laws in the relevant jurisdiction. HONG KONG: In Hong Kong, this material is restricted to professional investors (as defined in the Securities and Futures Ordinance (Cap 571)) only. JAPAN: In Japan, the funds mentioned herein are not registered for public sale or private placement (except for some of the funds mentioned herein are not registered for public sale or private placement (except for some of the funds mentioned herein Trusts and Investors of the funds mentioned herein Japan. This materia