# BNY Mellon Emerging Markets Debt Local Currency Fund

#### INVESTMENT OBJECTIVE

To achieve a superior total return from a portfolio of bond and other debt instruments, including derivatives thereon, from emerging markets.

#### PERFORMANCE DISCLOSURE

Past performance is not a guide to future performance. The value of investments can fall. Investors may not get back the amount invested. Income from investments may vary and is not guaranteed.

#### **5 YEAR CUMULATIVE PERFORMANCE (%)**

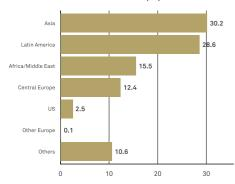


#### **RETURN BY YEAR (%)**

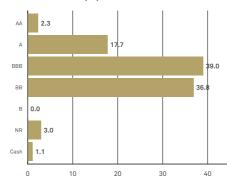
From	Mar 2	Mar 2018 Mar 2019 -3.80		Mar 2019 Mar 2020 -10.93		Mar 2020 Mar 2021 7.18		Mar 2021 Mar 2022 -4.77		Mar 2022 Mar 2023 5.37	
То	Mar										
Fund Return	-3.										
	2013	2014	2015	2016	2017	2018	2019	2020	2021	2022	
	2013	2014	2015	2016	2017	2010	2019	2020	2021	2022	
Fund	-13.77	3.72	-7.20	10.98	0.72	-6.35	12.91	-8.08	-2.74	-3.81	

Source: Lipper as at 30 April 2023. Fund performance Euro A (Inc.) calculated as total return, based on net asset value, including charges, but excluding initial charge, income reinvested gross of tax, expressed in share class currency. The impact of the initial charge, which may be up to 5%, can be material on the performance of your investment. Performance figures including the initial charge are available upon request. Returns may increase or decrease as a result of currency fluctuations.

## **GEOGRAPHICAL ALLOCATION (%)**







### TOP 10 HOLDINGS (%)

	Fund
South Africa (govt Of) 8% 31jan2030	7.6
Brazil (govt Of) Nota Do Tesouro Nacional 10% 01jan2027	7.0
Brazil (govt Of) Nota Do Tesouro Nacional 10% 01jan2025	6.1
China (govt Of) 3.29% 23may2029 #1906	5.2
South Africa (govt Of) 7% 28feb2031	5.1
Empresas Public Medellin 7.625% 10sep2024 (callable 10jun24) Regs	3.5
China (govt Of) 3.12% 05dec2026 #1916	3.2
Indonesia (govt Of) 6.125% 15may2028 Fr64	3.1
Hungary (govt Of) 4.5% 23mar2028	2.7
Malaysia (govt Of) 4.921% 06jul2048 #0518	2.6

Source: BNY Mellon Investment Management EMEA Limited

#### **INVESTMENT MANAGER**



Insight are leaders in absolute return investing, multi-asset, specialist equity solutions, fixed income and liability driven investment.

The Fund transitioned investment manager on the 1<sup>st</sup> September 2021. Prior to this date it was managed by Mellon Investments Corporation, LLC.

#### PERFORMANCE BENCHMARK

The Fund will measure its performance against JP Morgan GBI-EM Global Diversified Index (the "Benchmark"). The Investment Manager will use the Benchmark to construct the investment universe. The Fund is actively managed and does not seek to replicate the full constituents of the Benchmark. The Investment Manager has limited discretion to invest outside the Benchmark subject to the investment objective and policies disclosed in the Prospectus. The majority of the Fund's holdings will be constituents of the Benchmark and as a result the Fund's currency and sector exposures, as well its maturity and credit quality profile, will be similar to the Benchmark. The investment strategy restricts the extent to which the portfolio holdings of the Fund may deviate from the Benchmark, and consequently the extent to which the Fund can outperform the Benchmark. The investment strategy provides similar volatility to the Benchmark over the medium to long term.

#### **GENERAL INFORMATION**

Fund size (millions) JP Morgan GBI-EM Global Performance Benchmark Diversified TR Lipper sector Lipper Global Bond Emerging Markets Global LC Fund type **ICVC** Fund domicile Ireland Fund manager Team approach

\$29.94

#### **EURO A (INC.) SHARE CLASS DETAILS**

Inception date 04 Jul 2011 Min. initial investment €5,000 Annual mgmt charge 1 50% 1.76% Ongoing costs 5.00% Max. initial charget IE00B2Q4XN36

### **KEY DATES**

Base currency

Fund launch 28 Apr 2006 Close of financial year 31 Dec Costs incurred when purchasing, holding, converting or selling any investment, will impact returns. Costs may

increase or decrease as a result of currency and exchange rate fluctuations

### FUND RATINGS



Source & Copyright: Morningstar ratings © 2023 Morningstar. All Rights Reserved. Ratings are collected on the first business day of the month.

# **DISTRIBUTION YIELD (AS AT 31 MARCH 2023)**


Share class Euro A (Inc.) 4.94%

Distribution yield reflects the amounts that a fund may be expected to distribute over the forthcoming twelve months as a percentage of the fund's current price as at the date shown. Distribution yield is based on a snapshot of the portfolio as at the date shown. It does not include the impact of any initial charge and investors may be subject to tax on distributions.

#### KEY RISKS ASSOCIATED WITH THIS FUND

- There is no guarantee that the Fund will achieve its objectives.
- This Fund invests in international markets which means it is exposed to changes in currency rates which could affect the value of the Fund.
- Derivatives are highly sensitive to changes in the value of the asset from which their value is derived. A small movement in the value of the underlying asset can cause a large movement in the value of the derivative. This can increase the sizes of losses and gains, causing the value of your investment to fluctuate. When using derivatives, the Fund can lose significantly more than the amount it has invested in derivatives.
- Investments in bonds/money market securities are affected by interest rates and inflation trends which may negatively affect the value of the Fund.
- . Bonds with a low credit rating or unrated bonds have a greater risk of default. These investments may negatively affect the value of the Fund.
- The issuer of a security held by the Fund may not pay income or repay capital to the Fund when due.
- Emerging Markets have additional risks due to less-developed market practices.
- If this share class is denominated in a different currency from the base currency of the Fund. Changes in the exchange rate between the share class currency and the base currency may affect the value of your investment.
- For hedged share classes the hedging strategy is used to reduce the impact of exchange rate movements between the share class currency and the base currency. It may not completely achieve this due to factors such as interest rate differentials.
- The Fund may invest in China interbank bond market through connection between the related Mainland and Hong Kong financial infrastructure institutions. These may be subject to regulatory changes, settlement risk and quota limitations. An operational constraint such as a suspension in trading could negatively affect the Fund's ability to achieve its investment objective.
- The insolvency of any institutions providing services such as custody of assets or acting as a counterparty to derivatives or other contractual arrangements, may expose the Fund to financial loss.
- A complete description of risk factors is set out in the Prospectus in the section entitled "Risk Factors".

#### RISK AND REWARD PROFILE - EURO A (INC.)



The summary risk indicator is a guide to the level of risk of this product compared to other products. It shows how likely it is that the product will lose money because of movements in the markets or because we are not able to pay you.

We have classified this product as 3 out of 7, which is a medium-low risk class. This rates the potential losses from future performance at a medium low level, and poor market conditions are unlikely to impact the capacity of BNY Mellon Fund Management (Luxembourg) S.A. to pay you.

Please refer to the prospectus and the KIID before making any investment decisions. Documents are available in English and an official language of the jurisdictions in which the Fund is registered for public sale. Go to www.bnymellonim.com.

If you are unsure which type of investment is right for you, please contact a financial adviser.

### IMPORTANT INFORMATION

Investment Managers are appointed by BNY Mellon Investment Management EMEA Limited (BNYMIM EMEA), BNY Mellon Fund Managers Limited (BNYMFM), BNY Mellon Fund Management (Luxembourg) S.A. (BNY MFML) or affiliated fund operating companies to undertake portfolio management activities in relation to contracts for products and services entered into by clients with BNYMIM EMEA, BNY MFML or the BNY Mellon funds. Portfolio holdings are subject to change, for information only and are not investment recommendations. Calls may be recorded. For more information visit our Privacy Policy www.bnymellonim.com. BNY Mellon is the corporate brand of The Bank of New York Mellon Corporation and its subsidiaries. The Fund is a sub-fund of BNY Mellon Global Funds, plc, an open-ended investment company with variable capital (ICVC), with segregated liability between sub-funds. Incorporated with limited liability under the laws of Ireland and authorised by the Central Bank of Ireland as a UCITS Fund. The Management Company is BNY Mellon Fund Management (Luxembourg) S.A. (BNY MFML), regulated by the Commission de Surveillance du Secteur Financier (CSSF). Registered address: 2-4 Rue Eugène Ruppert L-2453 Luxembourg. Information on investor rights including the complaints handling policy and investor redress mechanisms is available at www.bnymellonim.com. The Manager may terminate the arrangements made for the marketing of one or more sub-funds of BNYMGF in one or more EU Member States and shareholders will receive prior notification in this event. In Spain, BNY Mellon Global Funds is registered with the CNMV, Registration No. 267. Issued in Spain by BNY Mellon Fund Management (Luxembourg) S.A. (BNY MFML), a public limited company (société anonyme) incorporated and existing under Luxembourg law under registration number B28166 and having its registered address at 2-4 Rue Eugène Ruppert L-2453 Luxembourg. BNY MFML is regulated by the Commission de Surveillance du Secteur Financier (CSSF).