Marketing Material - Data as of 29.02.2024

# NAV per share GBP 1.0775

# **Fund description**

### Investment objective and overview

The investment objective of the Fund is to achieve long term capital appreciation. The Fund seeks to achieve this objective by investing primarily in equities (e.g. shares) and equity related securities (e.g. warrants) listed on any Recognised Market which are issued by companies with principal offices or significant business activities in the People's Republic of China and Hong Kong.

### Opportunities

The Fund invests in a broadly diversified equity universe and seeks opportunities for returns wherever they exist. The Fund gives investors easy access to the emerging markets. Many of these countries may offer attractive potential returns in various asset

classes The objective is to identify the potential investments that, in the Investment manager's opinion, are attractive and could generate positive

opportunities for investors A highly qualified and experienced management team actively manages the Fund on the basis of a fundamental valuation approach

**Risk factors** 

Capital at Risk: all financial investments involve an element of risk. Therefore, the value of the investment and the income from it will vary and the initial investment amount cannot be guaranteed.

Currency Risk - Non Base Currency Share Class: non-base currency share classes may or may not be hedged to the base currency of the Fund. Changes in exchange rates will have an impact on the value of shares in the Fund which are not denominated in the base currency. Where hedging strategies are employed, they may not be fully effective.

Equity: investments in equities (directly or indirectly via derivatives) may be subject to significant fluctuations in value. Liquidity Risk: some investments can be difficult to sell quickly which may affect the value of the Fund and, in extreme market conditions, its ability to meet redemption requests

Market Risk / Emerging Markets: emerging markets will generally be subject to greater political, market, counterparty and operational risks Onshore Reminibil Currency Risk: Risk:

Shanghai-Hong Kong Stock Connect / Shenzhen Connect Risk: The Fund may be investing in China A Shares via the Shanghai - Hong Kong Stock Connect or Shenzhen Connect which may entail additional clearing and settlement, regulatory, operational and counterparty risks. Single Country Risk: investment in companies of a single country may be subject to greater political, social, economic and tax risks and may be

more volatile than investments in more broadly diversified funds. Local tax law may change retrospectively and without notice. Special Country Risk / China: changes in China's political, social or economic policies may significantly affect the value of the Fund's investments.

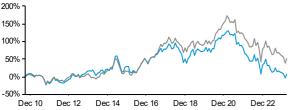
China's tax law is also applied under policies that may change without notice and with retrospective effect. List Not Exhaustive: This list of risk factors is not exhaustive. Please refer to the relevant Fund's Prospectus

# **Fund performance**

Performance in %	Cumulative							Annualised		
	YTD	1M	3M	1Y	3Y	5Y	Since launch	3Y	5Y	Since launch
Fund	-0.31	11.00	-3.79	-18.71	-53.26	-31.91	7.75	-22.34	-7.39	0.55
Benchmark	-2.21	9.50	-4.75	-17.28	-43.10	-19.37	52.21	-17.09	-4.21	3.16

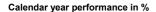
Rolling performance					
Feb - Feb (%)	2019 - 2020	2020 - 2021	2021 - 2022	2022 - 2023	2023 - 2024
Fund	13.88	27.91	-32.02	-15.41	-18.71
Benchmark	6.90	32.56	-26.41	-6.53	-17.28

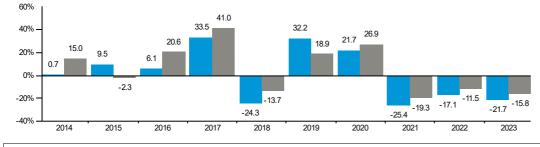
# Performance - % Growth



### Fund statistics' Statistic Fund Benchmark Annualised standard deviation (%) 28.72 27.76 Beta 1.02 Correlation 0.99

Sharpe ratio\*\* Tracking error (%) \* Computed over 3 years \*\*Risk free rate is Average GBP 1 Month Deposit Rate





### Key to charts and tables:

Fund: GAM Star China Equity Ordinary GBP Acc Benchmark: MSCI CHINA 10-40 Gross Total Return GBP Index

Past performance is not an indicator of future performance and current or future trends. The performance values refer to the net asset value and are calculated without the commission and costs incurred on issue, redemption or swapping (e.g. transaction and custody costs of the investor). The fund does not include the security of capital which is characteristic of a deposit with a bank or building society. The indications are based on figures denominated in GBP. If this currency is different from the currency of the country in which the investor is resident, the return may increase or decrease as a result of currency fluctuations. Indices cannot be purchased directly

### Before subscribing, please read the prospectus and the KIID which are available at www.gam.com or from your distributor.

Benchmark: Until 01.01.2020 MSCI China Index

# **Fund facts** Fund management company: GAM Fund Management Limited Investment management company: GAM Hong Kong Limited, GAM Investment Management (Switzerland) AG Fund managed by: Jian S Legal structure: PLC (IE) Jian Shi Cortesi

# **Contact details**

n.a.

n.a.

-0.76

n.a.

-0.97

4.15

GAM Fund Management Limited Dockline. Mayor Street, IFSC, Dublin, Ireland Freephone: 0800 919 927 (UK only) Tel: +353 (0) 1 6093927 Fax: +353 (0) 1 6117941

For updates on this fund see www.gam.com. Access may be subject to certain restrictions.





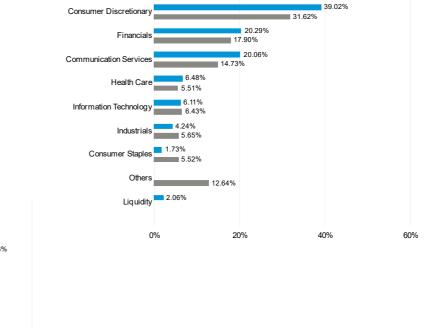
Investments

Domicile: Ireland Benchmark: MSCI CHINA 10-40 Gross Total Return GBP Index IA Sector: China/Greater China Inception date of the fund: 09.07.2007 Inception date of the class: 03.09.2010 Total fund assets: GBP 62.77 m Base currency of the class: GBP Currency hedging: not hedged against base currency Min investment of the class: GBP 6,000 Dealing day: Daily Subscriptions (Cut off): Daily (10:00 GMT) Redemptions (Cut off): Daily (10:00 GMT) Investment manager and sponsor fees: 1.35% Please see the current fund prospectus for further details on fees and charges. Ongoing charge: 1.39%, 31.12.2023 ISIN: IE00B1W3WM96 Bloomberg: GAMCOCA ID SEDOL: B1W3WM9 Valoren: 3192004 WKN: A0MXHY Data sources: RIMES

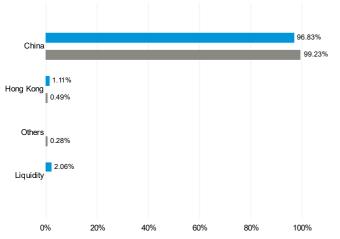
## **Asset allocation**

Top 10 holdings	
Name	% of Fund
Tencent Holdings Ltd	8.46
Alibaba Group Holding Ltd	7.96
New Oriental Education & Technology Group Inc	5.96
PDD Holdings Inc (ADR)	5.56
NetEase Inc	4.25
Li Auto Inc	4.04
Trip.com Group Ltd	3.66
China Galaxy Securities Co Ltd	3.24
China Merchants Bank Co Ltd	2.94
Industrial & Commercial Bank of China Ltd	2.80
Total	48.87

# Industry breakdown



### Geographic breakdown



### Key to charts and tables:

Fund: GAM Star China Equity Ordinary GBP Acc Benchmark: MSCI CHINA 10-40 Gross Total Return GBP Index

Allocations and holdings are subject to change. Geographic breakdown is classified using country of risk. Past performance is not an indicator of future performance and current or future trends.

120%

# Glossary

Ongoing charge: the ongoing charge is a measure of the annual expenses incurred by a fund and is expressed as a percentage. It allows an accurate comparison of the costs of funds from different companies to be made.

companies to be made. **Risk rating:** The summary risk indicator is a combination of a market risk measure and credit risk measure. The market risk measure is based on an annualized volatility measure, calculated over the last 5 years of history if available. Where 5 years' performance history is not available the data is supplemented by proxy fund, benchmark data or a simulated historical series as appropriate. This profile is determined using historical data, as such may not be a reliable indication for the future risk profile. The credit risk measure is assessing credit and concentration risk within the portfolio. The indicators are not guaranteed and may shift over time. The lowest category does not mean 'risk free'.

### Important legal information

Sources: GAM, unless otherwise stated, (Where applicable and, unless otherwise noted, performance is shown net of fees, on a NAV to NAV basis) GAM has not independently verified the information form other sources and GAM gives no assurance, expressed or implied, as to whether such information is accurate, true or complete. This document is not intended for distribution to or use by persons or entering the solely with the intermediary. Nothing contained herein constitutes investment, legal, tax or other advice, nor is it to be solely relied on in making an investment or other decision. This document qualifies as marketing material. The views expressed herein are those of the manager at the time and are subject to change. The price of shares may go down as well as up and the price will depend on fluctuations in financial markets outside GAM's control. As a result an investor may not get back the amount invested. Past performance is not indicative of future performance and reference to a security is not a recommendation to buy or sell that security. Allocations and holdings are subject to change. This document is a mere advertisement thand not an invisitation to invest in any GAM product or strategy. Investment should only be made after a thorough reading of the current prospectus, the collective investment agreement (contractual funds), the well as after consulting an independent finance and tax specialst. The legal documents can be obtained in hard copy and free of charge from the addresses indicated below. Some of the sub-funds may not be registred on the fund haves consulting an independent finance well warketing must be carried out for them. Subscriptions will only be received and shares or units is assol of the current fund prospectus. Shares of the fund haves or bus the entry advesses indicated below. Some of the sub-funds, incorporated under the dus of the scarte dus the dent the Securities Act and the Company Act or 1940. A sameded (the "Company Act"). Accordingly, such shares may not be effect, sold or d

# GAM Investments

Exchange AB, Linnégatan 9-11, SE-114 47 Stockholm or on the internet at www.gam.com. UK: As far as UCITS domiciled in Ireland described herein are recognised schemes under section 264 of the Financial Services and Markets Act 2000: Copies of the legal documents can be obtained in English, free of charge, from the Facilities Agent GAM Sterling Management Limited, 8 Finsbury Circus, London EC2M 7GB (authorised and regulated by the FCA) or on the internet at www.gam.com. Investments in the funds are not protected by the Financial Services Compensation Scheme. ITALY: This document is destined exclusively for internal use by intermediaries appointed by GAM and/or institutional or qualified investors and shall not be passed on to third parties. Particularly, this document shall not be used as advertising material for public distribution or any other kind of public offering of the funds, their sub-funds or share categories. The Prospectus, the Key Investor Information Document - KIID, the annual, the semi-annual reports as well as the subscription form and the Italian distribution partners'list of each subfund are not included in the above mentioned restriction. The English version of the prospectus and the Italian version of the KIDC can be obtained, free of charge, on the internet at www.gam.com. ASIA PACIFIC: In other countries in Asia Pacific, this material should only be distributed in accordance with the applicable laws in the relevant jurisdiction. HONG KONG: In Hong Kong, this material is restricted to professional investors (as defined in the Securities and Futures Ordinance (Cap 571)) only. JAPAN: In Japan, the funds in the elevant public/publicy pursuant to the Einancial Instruments and Exchange Law (the FIEL). Therefore, none of the Shares of the funds mentioned herein may be solicited in Japan or to residents in Japan about the funds mentioned herein. SINGAPORE: In Singapore, this material is limited to institutional investors (as defined in the Securities and Futures Act (Cap.289)) ('SFA') only and does