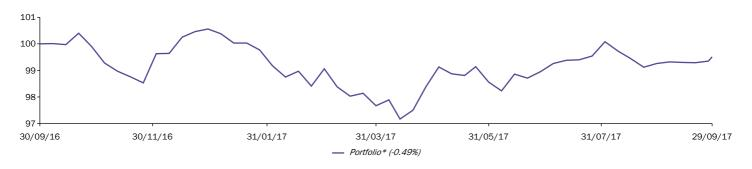
Key figures (in EUR)

| Total assets under management (in million) | 215.62 | Current NAV (A) | 89.25 |
|--|--------|-------------------------|-------|
| | | 12 month NAV price High | 90.39 |
| | | 12 month NAV price Low | 87.15 |

Performance evolution (in EUR)



Data is rebased to 100 by AXA IM on the graph start date.

Cumulative performance

| | 1 M. | 3 M. | YTD | 1 Y. | 3 Y. | 5 Y. | 8 Y. | Launch |
|-------------|-------|-------|--------|--------|--------|--------|------|---------|
| Portfolio* | 0.10% | 0.24% | -1.04% | -0.49% | -3.72% | -6.17% | - | -10.75% |
| Benchmark** | - | - | _ | - | _ | _ | - | |

Annualized performance

| | 1 Y. | 3 Y. | 5 Y. | 8 Y. | Launch |
|-------------|--------|--------|--------|------|--------|
| Portfolio* | -0.49% | -1.26% | -1.26% | - | -1.63% |
| Benchmark** | - | - | - | - | - |

Annual performance

| | 2016 | 2015 | 2014 | 2013 | 2012 | 2011 | 2010 |
|-------------|--------|-------|--------|--------|-------|--------|------|
| Portfolio* | -0.55% | 0.48% | -3.03% | -2.60% | 6.08% | -8.95% | - |
| Benchmark** | - | - | - | - | - | - | - |

The figures provided relate to previous months or years and past performance is not a reliable indicator as to future performance.

Risk analysis

| | 1 Y. | 3 Y. | 5 Y. | Launch |
|----------------------------------|-------|-------|-------|--------|
| Annualized volatility | | | | |
| Portfolio* | 3.03% | 3.57% | 3.15% | 4.58% |
| Benchmark** | - | - | - | - |
| Relative risk ('tracking error') | - | - | - | - |
| Sharpe ratio | 0.10 | -0.17 | -0.24 | -0.30 |
| Information ratio | - | - | - | - |
| | | | | |

Source(s): AXA Investment Managers as at 29/09/2017

Editor: AXA Investment Managers Paris



^{* 1}st NAV date: 26/10/2010

^{**} Benchmark : Please refer to the Benchmark section in the characteristics/disclaimers part of the document.

Portfolio analysis

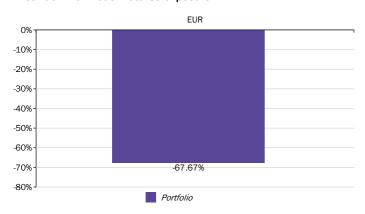
Fund indicators

| | Portfolio |
|----------------------------|-----------|
| Cash | 3.58% |
| Number of Holdings | 38 |
| Number of Issuers | 6 |
| Linear Average Rating | A |
| Exponential Average Rating | BBB+ |

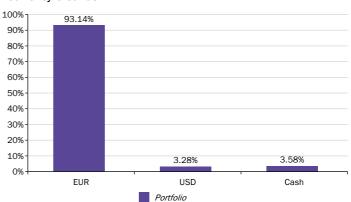
Fund indicators

| | Portfolio |
|-------------------|-----------|
| Average Life | 2.57 |
| Duration to worst | 1.93 |
| Average Coupon | 1.52% |

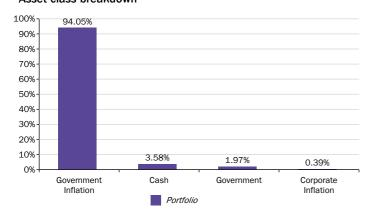
Breakdown of Redex futures exposure



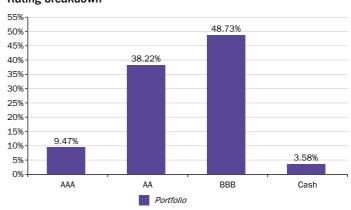
Currency breakdown



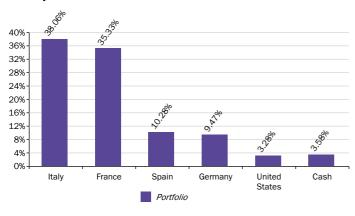
Asset class breakdown



Rating breakdown



Country Breakdown



Contribution to duration by country

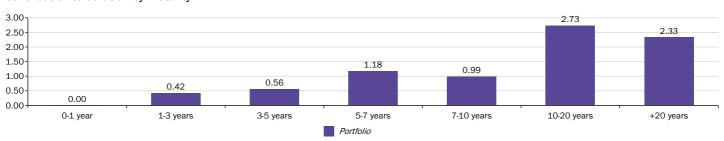
| Country | Benchmark | Duration |
|---------------|------------------|----------|
| Cash | Cash | 0.00 |
| France | Inflation EURO | 2.72 |
| | Inflation FRANCE | 0.82 |
| Germany | Inflation EURO | 1.08 |
| Italy | Inflation EURO | 2.57 |
| Spain | Inflation EURO | 0.58 |
| United States | Inflation U.S. | 0.15 |
| Total | | 7.92 |

Source(s): AXA Investment Managers as at 29/09/2017



Portfolio analysis

Contribution to duration by maturity



Allocation by rating / maturity

| | AAA | AA | BBB | Cash | Total |
|-------------|-------|--------|--------|-------|--------|
| Cash | | | | 3.58% | 3.58% |
| 0-1 year | | | 0.46% | | 0.46% |
| 1-3 years | | 4.77% | 14.59% | | 19.36% |
| 3-5 years | | 4.98% | 8.41% | | 13.39% |
| 5-7 years | 3.79% | 7.35% | 8.16% | | 19.29% |
| 7-10 years | 1.99% | 4.76% | 5.10% | | 11.85% |
| 10-20 years | 2.10% | 11.00% | 8.91% | | 22.00% |
| +20 years | 1.59% | 5.37% | 3.12% | | 10.07% |
| Total | 9.47% | 38.22% | 48.73% | 3.58% | |

Source(s): AXA Investment Managers as at 29/09/2017



Objective and investment strategy

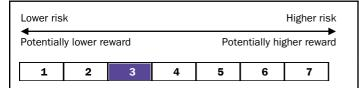
The Sub-Fund's investment objective is to seek performance by investing mainly in inflation-linked bonds in Euros, over a medium term period.

Benchmark

Nil

Risk characteristics

Recommended Investment Time Horizon : This Sub-Fund may not be suitable for investors who plan to withdraw their contribution within 3 years.



The risk category is calculated using historical performance data and may not be a reliable indicator of the Sub-Fund's future risk profile.

The risk category shown is not guaranteed and may shift over time. The lowest category does not mean risk free.

Why is this Sub-Fund in this category?

The capital of the Sub-Fund is not guaranteed. The Sub-Fund is invested in financial markets and uses techniques and instruments which are subject to some levels of variation, which may result in gains or losses.

Significant risks not taken account by the risk indicator Cf. KIID

General characteristics

| Legal form | SICAV |
|---------------------------------|--------------------------------------|
| Legal country | Luxembourg |
| Launch date | 25/11/02 |
| Fund Currency | EUR |
| Shareclass currency | EUR |
| Valuation | Daily |
| Share Type | Accumulation |
| ISIN code | LU0503838491 |
| Ongoing charges | 0.45% |
| Maximum Management Fees | 0.25% |
| Minimum initial subscription | 100 000 EUR |
| Minimum subsequent subscription | 10 000 EUR |
| Management company | AXA Funds Management SA (Luxembourg) |
| (Sub) Financial delegation | AXA IM Paris |
| Delegation of account | |
| administration | State Street Bank Luxembourg S.C.A |
| Custodian | State Street Bank Luxembourg S.C.A |

Subscription / Redemption

The subscription, conversion or redemption orders must be received by the Registrar and Transfer Agent on any Valuation Day no later than 3 p.m. Luxembourg time. Orders will be processed at the Net Asset Value applicable to such Valuation Day. The investor's attention is drawn to the existence of potential additional processing time due to the possible involvement of intermediaries such as Financial Advisers or distributors.

The Net Asset Value of this Sub-Fund is calculated on a daily basis.

Minimum initial investment: 100,000 euros or the equivalent in the relevant currency of the relevant Share class.

Minimum subsequent investment: 10,000 euros or the equivalent in the relevant currency of the relevant Share class.

Permanent minimum capital threshold of the Redex Share class: 1,000,000 euros or the equivalent in the relevant currency of the relevant Share Class.

Disclaimers

Performance calculations are net of management or distribution fees. Performance are shown as annual performance (365 days). Performance calculations are based on the reinvestment dividend.

Risk Ratios are calculated from gross performances. The ratings shown are those applicable at the time of publication of the document and not at the portfolio closing date. A change in rating between these two dates could therefore suggest that the rating conditions of the portfolio have not been complied with, even though the securities concerned could have been sold in the interim. If you have any questions on this subject, please contact your usual sales representative.

In the case where the currency of investment is different from the Fund's reference currency the gains are capable of varying considerably due to the fluctuations of the exchange rate.

Redex share class Risk factor relating to interest rate: Interest rate risk involves the risk that, when interest rates increase along the curve, as the market value of fixed-income securities tends to decline, as a result the Net Asset Value of standard shares tends to decrease. Conversely, when interest rates decline along the curve, the market value of fixed-income securities tends to increase, as a result, the Net Asset Value of the standard Shares tend to increase. Longterm fixed-income securities will normally have more price volatility because of this risk than short-term securities. The aim of the listed derivatives overlay strategy implemented at the Redex Share Class level is to reduce the exposure to interest rates parallel shifts along the curves. There fore, the impact of interest rates parallel shifts on the Redex Share Net Asset Value tends to be reduced compared to the impact of such move on the standard Shares. When interest rates increase, as the market value of fixed-income securities tends to decline, the market value of the overlay strategy tends to increase, as a result the impact of the interest rates increase on the value of the Redex Shares tends to be more limited. Conversely, when interest rates decline, the market value of fixed-income securities tends to increase, and the market value of the overlay strategy tends to decrease as a result the impact of the interest rates decrease on the value of the Redex Shares tends to be more limited.

The fund is registered for public distribution in Luxembourg. Please check the countries of registration with the asset manager, or on the web site www.axa-im-international.com, where a fund registration map is available.

The tax treatment relating to the holding, acquisition or disposal of shares or units in the fund depend on each investor's tax status or treatment and may be subject to change. Any potential investor is strongly encouraged to seek advice from its own tax advisors.



Depending on the investment strategy used the information contained herein may be more detailed than the information disclosed in the prospectus. Any such information (i) does not constitute a representation or undertaking on the part of the investment manager; (ii) is subjective and (iii) may be modified at any time within the limits provided in the fund prospectus.

The references to league tables and awards are not an indicator of the future places in league tables or awards.

Information contained in this document may be updated from time to time. Information contained herein may vary from previous or future published versions of this document.

This document is for informational purposes only and does not constitute, on AXA Investment Managers Paris part, an offer to buy or sell or a solicitation or investment advice. Due to its simplification, this document is partial and the information can be subjective. AXA Investment Managers Paris may but shall not be obligated to update or otherwise revise this document without any prior notice. All information in this document is established on the accounting information or on market data basis. All accounting information is un-audited. AXA IM and/or its affiliates may receive or pay fees or rebates in relation to the Mutual Fund or investment vehicle. AXA Investment Managers Paris disclaims any and all liability relating to a decision based on or for reliance on this document. The most recent prospectus is available to all investors and must be read prior subscription and the decision whether to invest or not must be based on the information contained in the prospectus.

AXA Investment Managers Paris, a company incorporated under the laws of France, having its registered office located at Tour Majunga, 6, Place de la Pyramide 92908 Paris - La Défense cedex – France, registered with the Nanterre Trade and Companies Register under number 353 534 506, a Portfolio Management Company, holder of COB approval no. GP 92-08, issued on 7 April 1992.

AXA Funds Management, a société anonyme organized under the laws of Luxembourg with the Luxembourg Register Number B 32 223RC, and whose registered office is located at 49, Avenue J.F. Kennedy L-1885 Luxembourg

AXA WORLD FUNDS 's registered office is 49, avenue J.F Kennedy L-1885 Luxembourg. The Company is registered under the number B. 63.116 at the "Registre de Commerce et des Sociétés" The Company is a Luxembourg SICAV UCITS IV approved by the CSSF.

This document is for sophisticated investors, including Institutional, Professional, Qualified, Permitted Clients, or the local legal equivalent in the recipient's respective jurisdiction or region, and must not be relied upon by retail investors. Circulation must be restricted accordingly. Any reproduction of this information, in whole or in part, is prohibited.

Depending on the recipient's respective jurisdiction or region, the following additional disclosures may apply:

For Chilean Investors: The funds, strategies, services and related information discussed herein are not registered in the Republic of Chile. Nothing in this document should be construed as a public offer of, or invitation to subscribe for or purchase any shares/units, strategies or services in the Republic of Chile.

For Peruvian Investors: AXA Investment Managers is not licensed and it is not legally required to be licensed by the Peruvian Securities Regulator (Superintendencia del Mercado de Valores – SMV) for these activities. Consequently, the Peruvian Securities Regulator does not exercise any kind of supervision regarding this fund, strategy and/or service; and, the information furnished to the investors and the rest of the services

rendered by AXA Investment Managers are subject to its exclusive responsibility. In Peru, this document is only for the exclusive use of persons or entities qualifying as "Invesionistas Institucionales" under Peruvian Law. This document is not for public distribution.

AXA Investment Managers no tiene y no está legalmente obligada a tener una autorización por parte de la Superintendencia del Mercado de Valores para estas actividades. En consecuencia, la Superintendencia del Mercado de Valores no ejerce ningún tipo de supervisión sobre el fondo, la estrategia, y/o los servicios; y la información proporcionada a los inversionistas y los demás servicios que les presta son de exclusiva responsabilidad de AXA Investment Managers. En el Perú, este documento es para el uso exclusivo de personas o entidades que califiquen como "Inversionistas Institucionales" bajo las leyes peruanas. Este documento no es para distribución al público.

For US Investors: This material is not directed at, nor is it available for distribution to U.S. investors or any persons in any jurisdictions in which the AXA Investment Managers, Inc. or its affiliates are prohibited by law from making this information available. No representation is made that any of the services, securities or investment funds referred to herein are suitable for any particular investor.

For your information

Fin. Info.

Bloomberg AXEIBCI LX

Regulatory documents are available on demand

AXA Investment Managers Paris

a company incorporated under the laws of France, having its registered office located at $% \left(1\right) =\left(1\right) \left(1\right)$

Tour Majunga

6, Place de la Pyramide

92908 Paris - La Défense cedex – France

a Portfolio Management Company, holder of AMF approval no. GP 92-08, issued on 7 April 1992,

A french corporation (Public Limited Company) with capital of euros $1,\!384,\!380$

RCS Nanterre 353 534 506

