STATE STREET GLOBAL State Street Euro Corporate Bond Screened Index Fund

31 December 2023



Share Class

[P] All Investors

Fund Objective

The objective of the Fund is to track the performance of the fixed-rate, investment grade, Euro-denominated corporate bond market.

Investment Strategy

The investment policy of the Fund is to track the performance of the Bloomberg Euro Aggregate Corporate Bond Index (or any other index determined by the Directors from time to time to track substantially the same market as the Index) as closely as possible seeking to minimize as far as possible the tracking difference between the Fund's performance and that of the Index while screening out securities based on an assessment of their adherence to ESG criteria i.e. international norms in relation to environmental protection, human rights, labour standards, anti-corruption and controversial weapons.

The Index measures the performance of the Euro corporate bond market. Securities must be fixed rate, Euro denominated and rated investment grade as defined by the Index methodology. Inclusion is based on the currency of the issue, not the domicile of the issuer.

Benchmark

BLOOMBERG EURO-AGGREGATE: CORPORATES

Structure

Investment Company

UCITS Compliant

Domicile

Luxembourg

Fund Facts

Paid to the fund	N/A	Up to 2%
Charge	Subscription	Redemption
Management Fees Actual TER	0.3% 0.35%	
Minimum Subsequent Investment	EUR 50.00	
Minimum Initial Investment	EUR 50.00	
Redemption	0.00%	
Subscription	0.35%	
Swing Factor ¹		
Valuation	Daily market close	
Notification Deadline	DD 11:00AM	CET time
Settlement	Redemption S Cycle, DD+2; Settlement Cy	Subscription
Zone	Economic Mo Eurozone	netary Union/
Investment Style	Index	
SFDR Fund Classification	SFDR - Article	e 8
Inception Date	06 June 2013	3
Net Assets(millions)	854.41 EUR a December 20	
Currency	EUR	
NAV	11.38 EUR as December 20	
ISIN	LU04380928	83
Fund Facts		

¹ Indicative as at the date of this factsheet and is subject to change

Performance

Annualised	Benchmark	Fund Gross	Difference	Fund Net	Difference
1 Year (%)	8.19	8.43	0.24	8.05	-0.14
3 Year (%)	-2.56	-2.42	0.14	-2.76	-0.20
5 Year (%)	0.20	0.36	0.16	0.02	-0.19
Since Inception (%)	1.47	1.58	0.11	1.23	-0.24
Cumulative					
1 Month (%)	2.73	2.75	0.02	2.36	-0.37
3 Month (%)	5.52	5.60	0.08	5.51	-0.01
1 Year (%)	8.19	8.43	0.24	8.05	-0.14
3 Year (%)	-7.48	-7.08	0.40	-8.05	-0.57
5 Year (%)	1.02	1.81	0.79	0.08	-0.94
Since Inception (%)	16.66	18.01	1.35	13.76	-2.90
Calendar					
2023 (year to date)	8.19	8.43	0.24	8.05	-0.14
2022	-13.65	-13.51	0.13	-13.81	-0.17
2021	-0.97	-0.92	0.05	-1.26	-0.29
2020	2.77	2.89	0.12	2.54	-0.23
2019	6.24	6.49	0.25	6.14	-0.10

Past performance is not a reliable indicator of future performance. Investing involves risk including the risk of loss of capital.

The performance figures contained herein are provided on a gross and net of fees basis. Gross of fees do not reflect the deduction of advisory or other fees which could reduce the return. Index returns reflect capital gains and losses, income, and the reinvestment of dividends. The performance includes the reinvestment of dividends and other corporate earnings and is calculated in the currency stated in the Fund Facts. Calendar year inception performance returns will be partial for the year where the inception date for either the Fund in question or the historic performance-linked Fund (whichever is the earliest) falls within that period.

The calculation method for value added returns may show rounding differences. When the Fund is closed according to its official Net Asset Value (NAV) calendar but, nonetheless, a significant portion of the underlying security prices can be determined, a Technical NAV is calculated. Past Performance indicated herein has therefore been calculated using a Technical NAV when required, as well as the official NAV of the Fund as at each other business day for the relevant period.

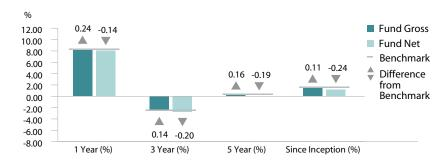
Previous to 1 December 2021, this Fund's Benchmark was the Bloomberg Barclays Euro-Aggregate Corporate

Previous to 28 May 2021, the Fund was known as State Street Euro Corporate Bond Index Fund. Previous to 1 January 2023, the Fund was known as State Street Euro Corporate Bond ESG Screened Index Fund

Source: SSGA.

All data is as at 31/12/2023

Annualised Performance



Fund Characteristics	Fund	Benchmark
Number of Issues*	2,481	3,588
Average Yield To Worst (%)	3.52	3.52
Yield to Maturity (%)	3.53	3.52
Current Yield (%)	2.41	2.24
Average Coupon (%)	2.39	2.21
Option Adjusted Spread (bps)	137.73	137.69
Effective Duration (Years)	4.43	4.41
Average Maturity (Years)	5.00	4.94
Effective Convexity	0.30	0.29
Average Credit Rating Quality	BAA1	BAA1

Ratios	3 Years
Standard Deviation (%)	6.31
Tracking Error (%)	0.08
Beta	1.01

^{*} Number of Issues quoted for the Fund may include Cash related items.

Country Allocation	Fund (%)	Benchmark (%)
United States	20.68	20.15
France	20.33	20.79
Germany	13.06	14.01
United Kingdom	8.72	8.26
Spain	6.32	6.03
Netherlands	5.94	5.59
Italy	5.21	5.16
Sweden	3.24	3.13
Belgium	1.85	1.80
Japan	1.84	1.59
Other	12.79	13.47
Total	100.00	100.00
Credit Rating Exposure	Fund	Benchmark

(%)

0.46

7.88

41 46

50 20

100.00

(%)

0.28

7.83

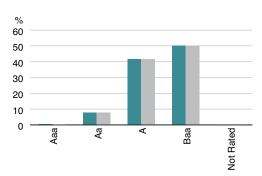
41.63

50 26

0.00

100.00

Sector Allocation	Fund (%)	Benchmark (%)
Corporate - Industrial	48.81	48.77
Corporate - Finance	43.00	43.29
Corporate - Utility	8.00	7.94
Cash	0.18	_
Total	100.00	100.00



For More Information

Visit our website www. ssga.com or contact your representative SSGA office.

SSGA Belgium

+32 (0) 2 663 2016

SSGA France

+33 (0) 1 44 45 40 48

SSGA Germany

+49 (0) 89 55878 999

SSGA Ireland

+353 (1) 776 3188 / +353 (1)

776 3029

SSGA Italy

+39 02 3206 6121

SSGA Middle East & Africa

+971 2 245 9000

SSGA Netherlands

+31 (0) 20 718 1701

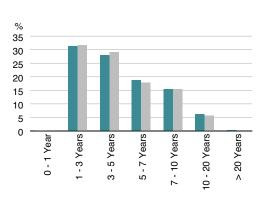
SSGA Switzerland

+41 (0) 44 245 7099

SSGA United Kingdom

+44 (0) 20 3395 2333

Maturity Allocation	Fund (%)	Benchmark (%)
0 - 1 Year	0.18	-
1 - 3 Years	31.29	31.64
3 - 5 Years	27.92	29.04
5 - 7 Years	18.80	17.90
7 - 10 Years	15.34	15.38
10 - 20 Years	6.24	5.70
> 20 Years	0.22	0.33



Source: SSGA.

Allocation

Aaa

Aa

Α

Baa

Total

Not Rated

Characteristics, Credit Rating Exposure Allocation, country allocations and sectors shown are as of the date indicated at the top of this factsheet and are subject to change. Within Country Allocation, 'Other' denotes the consolidation of any countries which are not already included in the Fund's top 10. Credit quality rating is based on an average of Moody's, S&P, and Fitch.

PLEASE NOTE THAT FULL DETAILS OF UNDERLYING FUND HOLDINGS CAN BE FOUND ON WWW.SSGA.COM

Marketing Communication - General Access. Professional Clients Only.

This material is for your private information. The information provided does not constitute investment advice as such term is defined under the Markets in Financial Instruments Directive (2014/65/EU) or applicable Swiss regulation and it should not be relied on as such. There is no representation or warranty as to the accuracy of the information and State Street shall have no liability for decisions based on such information.

Please refer to the Fund's latest Key Information Document (KID)/Key Investor Information Document (KIID) and Prospectus before making any final investment decision.

The latest English version of the prospectus and the KID/KIID can be found at www.ssga.com. A summary of investor rights can be found here: https://www.ssga.com/
library-content/products/fund-docs/summary-of-investor-rights/ssga-investors-rights-summary-template-non-etf-Lux.pdf Note that the Management Company may decide to terminate the arrangements made for marketing and proceed with de-notification in compliance with Article 93a of Directive 2009/65/EC.

This communication is directed at professional clients (this includes Eligible Counterparties) who are deemed both Knowledgeable and Experienced in matters relating to investments

The information contained in this communication is not a research recommendation or 'investment research' and is classified as a 'Marketing Communication' in accordance with the Markets in Financial Instruments Directive (2014/65/EU) or applicable Swiss regulation. This means that this marketing communication (a) has not been prepared in accordance with legal requirements designed to promote the independence of investment research (b) is not subject to any prohibition on dealing ahead of the dissemination of investment research.

This collective investment scheme and its distributor are authorized by the Swiss Financial Market Supervisory Authority (FINMA) in accordance with the Swiss Collective Investment Schemes Act (CISA) and the Swiss Ordinance on Collective Investment Schemes (CISO). The collective investment scheme is organized as an Undertaking for Collective Investment in Transferable Securities (UCITS) under the laws of Luxembourg and authorized as a UCITS by the Commission de Surveillance du Secteur Financier (CSSF). Prospective investors may obtain the current prospectus, the articles of incorporation, the KIID as well as the latest annual and semi-annual report free of charge from the Swiss Representative and Paying Agent, State Street Bank International GmbH, Munich, Zurich Branch, Beethovenstrasse 19, 8027 Zurich.

© 2021 Morningstar, Inc. All rights reserved. The information contained herein: (1) is proprietary to Morningstar and/or its content providers; (2) may not be copied or distributed; and (3) is not warranted to be accurate, complete, or timely. Neither Morningstar nor its content providers are responsible for any damages or losses arising from any use of this information.

"Bloomberg®" and all Bloomberg Indices are service marks of Bloomberg Finance L.P. and its affiliates, including Bloomberg Index Services Limited ("BISL"), the administrator of the index (collectively, "Bloomberg") and have been licensed for use for certain purposes by State Street Bank and Trust Company, through its State Street Global Advisors division ("SSGA"). Bloomberg is not affiliated with SSGA, and Bloomberg does not approve, endorse, review, or recommend any SSGA product. Bloomberg does not guarantee the timeliness, accurateness, or completeness of any data or information relating to any SSGA product.

The whole or any part of this work may not be reproduced, copied or transmitted or any of its contents disclosed to third parties without SSGA's express written consent.