GAM Global High Yield Bond

Share Class C / Currency USD

Marketing Material - Data as of 30.04.2018

NAV per share USD 162.60

Investments

Fund description

Investment objective:

The fund invests worldwide in mainly high-yield bonds. The increased investment risk due to a lower credit rating should be offset over the long term by a corresponding risk premium. The fund is suitable as an additional basis in a globally diversified portfolio. Owing to their positive diversification characteristics with their low correlation to the rest of the bond market, high-yield bonds are particularly suited to mixing with conventional bond portfolios. With the mixture, risk/yield characteristics can be improved overall.

Opportunities:

Risk factors:

The fund invests in a broadly diversified bond universe and seeks various opportunities for returns. The fund gives investors easy access to the emerging markets. Many of these countries may offer attractive potential returns in various asset classes.

A highly qualified and experienced management actively manages the fund on the basis of a fundamental valuation approach. The objective is to identify the potential investments that, in the Investment manager's opinion, are most attractive and to generate interesting and profitable opportunities for investors

The fund gives investors easy access to high yield bonds, which may offer attractive potential returns in various countries and

Credit Risk / Debt Securities: Bonds may be subject to significant fluctuations in value. Bonds are subject to credit risk and

Credit Risk / Non-Investment Grade: Non-investment grade securities, which will generally pay higher yields than more highly rated securities, will be subject to greater market and credit risk, affecting the performance of the Fund.

Interest Rate Risk: A rise or fall in interest rates causes fluctuations in the value of fixed income securities, which may result in a decline or an increase in the value of such investments.

Currency Risk: The value of investments in assets that are denominated in currencies other than the base currency will be affected by changes in the relevant exchange rates which may cause a decline.

Liquidity Risk: Some investments can be difficult to sell quickly which may affect the value of the Fund and, in extreme market

conditions, its ability to meet redemption requests.

Market Risk / Emerging Markets: Emerging markets will generally be subject to greater political, market, counterparty and

Capital at risk: All financial investments involve an element of risk. Therefore, the value of the investment and the income from it will vary and the initial investment amount cannot be guaranteed.

Risk profile

Lower risk	Higher risk				
Typically lower r	Typically higher rewards				
1 2	3	4	5	6	7

Fund facts

Fund management company GAM (Luxembourg)

Investment management company GAM

Investment management company GAMI International Management Ltd. Fund managed by Jack Flaherty Legal structure SICAV under Luxembourg law Domicille Luxembourg Benchmark BofA ML Global High Yield

Constrained / USD

Inception date of the fund 01.09.2009

Inception date of the class 01.09.2009
Total fund assets USD 46.93 m

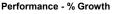
Base currency of the class USD Currency hedging hedged against base currency Min investment of the class EUR 500'000 or

equivalent Management fee 0.60% Issue fee max. 3.00% Redemption fee¹ max. 2.00% Ongoing charge 1.20% as at 31.12.2017 ISIN LU0443274492

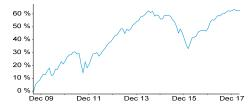
SEDOL B4JZ252 Valoren 10394868 WKN A0YB4Z

Share class performance

	Cumulative						Annualised		
YTD	1M	3M	1Y	3Y	5Y	Since launch	3Y	5Y	Since
0.02	0.23	-0.47	3.53	2.42	9.57	62.60	0.80	1.84	5.77
-0.17	0.06	-1.56	5.11	17.58	25.08	104.91	5.55	4.58	8.64
	201	13/	:	2014/	2	015/	2016/		2017/
	20	14		2015	2	2016	2017		2018
	7.	37		-0.36	-1	0.88	11.00		3.53
	7.	51		-1.05		0.29	11.55		5.11
	0.02	0.02 0.23 -0.17 0.06 20 20 7.	0.02 0.23 -0.47	0.02 0.23 -0.47 3.53 -0.17 0.06 -1.56 5.11 2014 7.37	YTD 1M 3M 1Y 3Y 0.02 0.23 -0.47 3.53 2.42 -0.17 0.06 -1.56 5.11 17.58 2013/ 2014/ 2014 2015 7.37 -0.36	YTD 1M 3M 1Y 3Y 5Y 0.02 0.23 -0.47 3.53 2.42 9.57 -0.17 0.06 -1.56 5.11 17.58 25.08 2013/ 2014/ 2 2014 2015 2 7.37 -0.36 -1	YTD 1M 3M 1Y 3Y 5Y Since launch launch 0.02 0.23 -0.47 3.53 2.42 9.57 62.60 -0.17 0.06 -1.56 5.11 17.58 25.08 104.91 2013/ 2014/ 2015/ 2016 7.37 -0.36 -10.88	YTD 1M 3M 1Y 3Y 5Y Since launch launch 3Y 0.02 0.23 -0.47 3.53 2.42 9.57 62.60 0.80 -0.17 0.06 -1.56 5.11 17.58 25.08 104.91 5.55 2013/ 2014/ 2015/ 2016/ 2017 7.37 -0.36 -10.88 11.00	YTD 1M 3M 1Y 3Y 5Y Since launch 3Y 5Y 0.02 0.23 -0.47 3.53 2.42 9.57 62.60 0.80 1.84 -0.17 0.06 -1.56 5.11 17.58 25.08 104.91 5.55 4.58 2013/ 2014/ 2015/ 2016/ 2017/ 2016/ 2017/ 7.37 -0.36 -10.88 11.00



Calendar year performance



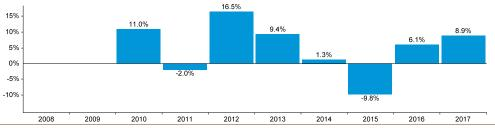
Statistics

Cidilotico	
Volatility fund/benchmark (%)*	5.81 / 5.76
Jensen alpha*	-4.35
Beta*	0.92
Information ratio*	-1.92
Sharpe ratio*	0.00
Tracking error (%)*	2.47
Correlation*	0.91
Average maturity in years	4.90
Modified duration	3.60
Yield to maturity (nominal) (%)	6.10

computed over 3 years

Key information regarding the share class: Sources: Bloomberg, Rimes, GAM. Please note the important legal information at the end of this document. Before subscribing, read the prospectus and the KIID which are available at www.funds.gam.com or from your distributor. Only if no issuing commission was charged.

Contact details



GAM (Luxembourg) S.A. Grand-Rue 25 1661 Luxembourg Tel: +352 26 48 44 01

Key to charts and tables:
Fund: GAM Global High Yield Bond - Share class C / Currency USD; Benchmark: BofA ML Global High Yield Constrained / USD

Change of name: Julius Baer Multibond - Global High Yield Bond Fund, as of 30.06.17 GAM Multibond - Global High Yield Bond

Past performance is not an indicator of current or future trends. The performance values refer to the net asset value and are calculated without the commission and costs incurred on issue, redemption or swapping (e.g. transaction and custody costs of the investor). The fund does not include the security of capital which is characteristic of a deposit with a bank or building society. The indications are based on figures denominated in USD. If this currency is different from the currency of the country in which the investor is resident, the return may increase or decrease as a result of currency fluctuations

Asset allocation

Largest positions				Structure by rating	
Security	Interest rate	Country	%		
Nemean Bondco Plc	0.000	GB	1.41	A	0.9 %
Ind & Com Bank of China Ltd	1.410	CN	1.28	BBB	3.7 %
DEA Finance SA	1.280	LU	1.27	BB	37.9 %
Petrobras Global Fin BV	1.270	BR	1.17	В	47.2 %
Post Holdings Inc	1.170	US	1.16	CCC	7.2 %
Total	1.160		6.29	N.R.	1.5 %
				Liquidity	1.5 %

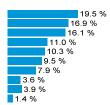
The rating breakdown is primarily based on the lower rating of Moody's or S&P; thereafter, a cascade system with additional ratings applies



Asset allocation, continued

Structure by sector

Financial Communications Energy Consumer, Non-Cyclical Consumer, Cyclical Industrial Basic Materials Technology Others Liquidity



The Global Industry Classification Standard ("GICS") was developed by and is the exclusive property and a service mark of MSCI Inc. ("MSCI") and Standard & Poor's, a division of The McGraw-Hill Companies, Inc. ("S&P") and is licensed for use by GAM. Neither MSCI, S&P nor any third party involved in making or compiling the GICS or any GICS classifications makes any express or implied warranties or representations with respect to such standard or classification nor shall any such party have any liability therefrom.

Glossary

Alpha (Jensen's): Jensen's Alpha measures the performance of an investment (fund) in relation to its benchmark. A positive alpha means that the value of the fund has generated a higher return than the

Benchmark (BM): an index that can be used by an investment fund as the basis of comparison for assessing the performance achieved.

Beta: a measure of the volatility of the performance of an investment relative to the performance of the underlying market. An investment with a beta of 1 indicates that its performance will move up or down in line with the performance of the market. An investment with a beta of less than 1 means that its performance rises and falls more than that of the market; beta of less than 1 means that its performance rises and falls less than that of the market.

Correlation: a statistic measurement which shows the linear relationship (or degree of parallel movement) between two series of figures, for example the performance of two equity investments. Information ratio: the information ratio expresses the ratio of additional returns generated to the extra risk involved. The value generated can be used to evaluate active management.

Modified duration: a risk indicator that measures the effect of price fluctuations on a bond issue or a portfolio of bond issues.

Ongoing charge (OCF): the ongoing charge is a measure of the annual expenses incurred by a fund and is expressed as a percentage. It allows an accurate comparison of the costs of funds from different companies to be made.

Risk rating: the risk indicator is based on the volatility of the Fund's performance over the last 5 years. Where 5 years' performance history is not available the data is supplemented by proxy fund, benchmark data or a simulated historical series as appropriate. This profile is determined using historical data, as such may not be a reliable indication for the future risk profile. It is not guaranteed and may shift over time. The lowest category does not mean 'risk free'.

snitt over time. The lowest category does not mean 'risk free'.

Sharpe ratio: the Sharpe ratio (risk-adjusted performance) is generated by calculating the difference between the average annualised return and the risk-free return. The resulting figure is divided by the annualised standard deviation of the returns. The higher the Sharpe ratio, the better the fund performance in relation to the risk potential of its portfolio.

Tracking error: the tracking error measures the divergence between the return of a fund in relation to its benchmark.

Volatility: a risk indicator demonstrating the fluctuation range (for example of the price or return of a security or fund unit) over a defined period; volatility is most often calculated using standard deviation. The

higher the volatility, the greater the fluctuation range.

Yield to maturity: the yield to maturity is the average yield generated by an investment each year if it is held until expiry.

Important legal information

Source: GAM, unless otherwise stated. (Where applicable and, unless otherwise noted, performance is shown net of fees, on a NAV to NAV basis). GAM has not independently verified the information from other sources and no assurance can be given as to whether such information is accurate, true or complete and GAM makes no warranty, expressed or implied, regarding such information. Every effort has been made to ensure the accuracy of the information provided, but GAM cannot be held responsible for any errors or omissions. While every effort has been made to ensure the accuracy of the information may be based on unaudited or otherwise unverified information.

This material is confidential and intended solely for the use of the person, persons or entities with nationality of or respectively with their residence, domicile or registered office in a State or Country in which such distribution, publication, making available or use is not contrary to laws or other regulations, and may not be reproduced, copied or given, in whole or in part, to any other person. It is aimed at sophisticated, professional, eligible, institutional and/or qualified investors/ intermediaries appointed by GAM who have the knowledge and financial sophistication to understand and bear the risks associated with the investments described.

Nothing contained herein constitutes investment, legal, tax or other advice, nor is it to be solely relied on in making an investment or other decision. This document qualifies as marketing material.

The views expressed herein are those of the manager at the time and are subject to change. The price of shares may go down as well as up and the price will depend on fluctuations in financial markets outside GAM's control. As a result an investor may not get back the amount invested. Past performance is not indicative of future performance and reference to a security is not a recommendation to buy or sell that security. Holdings and allocations are subject to change. Prices quoted refer to accumulation shares, unless otherwise stated. Historic data may be subject to restatement from time to time.

This is not an invitation to invest in any GAM product or strategy. Investments should only be made after a thorough reading of the current prospectus, offering memorandum, the Key Investor Information Document "KIID", the articles of association and the current annual and semi-annual reports (the "legal documents"), as well as after consulting an independent finance and tax specialist. The legal documents can be obtained in hard copy and free of charge from the addresses indicated below.

Some of the sub-funds may not be registered for sale in all jurisdictions. Therefore, no active marketing must be carried out for them. Subscriptions will only be received and shares or units issued on the basis of the current fund prospectus.

Shares of the fund have not been registered under the US Securities Act of 1933, as amended (the "Securities Act") and the fund is not registered under the US Investment Company Act of 1940, as amended (the "Company Act"). Accordingly, unless an exemption is available, such shares may not be offered, sold or distributed in the United States or to US persons. However, pursuant to an exemption from registration under the Securities Act and the Company Act, the shares may be sold or resold in the United States or to certain qualified US investors in transactions that do not constitute a public offering. In addition, certain GAM products are closed to all US investors.

This material/presentation may mention GAM Funds domiciled in Luxembourg, registered office at 25, Grand-Rue, L-1661 Luxembourg, each an umbrella investment company with variable capital and segregated liability between the sub-funds, incorporated under the laws of Luxembourg and authorised by the CSSF as a UCITS Fund in accordance with the Directive 2009/65/EC. Management Company is GAM (Luxembourg) S.A., 25, Grand-Rue, L-1661 Luxembourg.

AUSTRIA: The legal documents in English and the KIID in German can be obtained free of charge, from the Paying Agent in Austria, Erste Bank der oesterreichischen Sparkassen AG, Graben 21, A-1010 Vienna or on the internet at www.funds.gam.com.

Vienna or on the internet at www.funds.gam.com.

BELGIUM: Within the scope of this document the term "funds" shall be defined as SICAV, as sub-funds of a SICAV or FCPs. Stock-exchange taxes and commissions are borne by the investor. The stock-exchange tax is 1,32% applicable for the redemption and the conversion of accumulative shares (with a maximum of EUR 4000 per transaction). The issuing commission charged by intermediaries is a maximum of 5% for the sub-funds of GAM Multistock, Multicooperation SICAV and Multipartner SICAV, a maximum of 3% for the sub-funds of GAM Multibond and a maximum of 2% for the sub-funds of GAM Multistock is possible to the prospectus. A tax of 27% ("precompte mobilier") is applicable to dividends distributed by GAM Star Fund plc, GAM Star Fund plc, GAM Star Fund plc, GAM Multibond, GAM Multistock, Multicooperation SICAV and Multipartner SICAV. The English version of the prospectus, the annual report and the most recent half-yearly report and the French version of the Key Investor Information Document are available, free of charge, to the public at the following locations: the company's registered office in Luxembourg; at the head office of RBC Investor Services Belgium S.A., Zenith Building, Boulevard du Roi Albert II, 37, B-1030 Bruxelles, which provides financial services in Belgium; and at the counters of Belfius Banque, located at Boulevard Pacheco 44, 1000 Brussels. The net asset value is published on www.fundinfo.com. For information on filing a complaint, please refer to www.gam.com.

BULGARIA: The English version of the prospectus and the Bulgarian version of the KIID can be obtained, free of charge, on the internet at www.funds.gam.com.

CYPRUS: The English version of the prospectus and the KIID can be obtained, free of charge, on the internet at www.funds.gam.com or from the representative in Cyprus: Cyprus Development Bank Public Company Ltd, 50 Arch. Makarios III Ave., 1508 Nicosia, Cyprus.

DENMARK: This document is destined exclusively for professional or institutional investors in Denmark and shall not be passed on to third parties. Particularly, this document shall not be used as advertising material for distribution to retail investors or any other kind of public offering of the funds, their sub-funds or share categories. The English version of the prospectus, the articles of association and the most recent published annual- and semi-annual report, as well as the Danish version of the KIID, can be obtained free of charge on the internet at www.funds.gam.com.

ESTONIA: The English version of the prospectus and the Estonian version of the KIID can be obtained free of charge from the distributor: Swedbank, AS, Liivalaia 8, EE-15040 Tallinn or at www.funds.gam.com.

FINLAND: The English version of the prospectus and the Finnish version of the KIID can be obtained, free of charge, on the internet at www.funds.gam.com.

FRANCE: The prospectus, the annual report and the most recent half-yearly report in English and the KIID in French can be obtained free of charge from the centralising agent in France, CACEIS Bank, 1-3, place Valhubert – 75013 Paris or on the internet at www.funds.gam.com.

GERMANY: The legal documents in English and the KIID in German can be obtained free of charge, from the information agent GAM (Deutschland) GmbH, Taunusanlage 15, D-60325 Frankfurt am Main or on the internet at www.funds.gam.com. Paying Agent is DekaBank Deutsche Girozentrale, Hahnstrasse 55, D-60528 Frankfurt am Main.

ICELAND: The English version of the prospectus and the Icelandic version of the KIID can be obtained, free of charge, on the internet at www.funds.gam.com.

IRELAND: The legal documents can be obtained in English, free of charge, from GAM Fund Management Limited, George's Court, 54-62 Townsend Street, Dublin 2,on the internet at www.funds.gam.com.

ITALY: This document is destined exclusively for intermal use by intermediaries appointed by GAM and/or institutional or qualified investors and shall not be passed on to third parties. Particularly, this document shall not be used as advertising material for public distribution or any other kind of public offering of the funds, their sub-funds or share categories. The Prospectus, the Key Investor Information Document – KIID, the annual, the semi-annual reports as well as the subscription form and the Italian distribution partners' list of each subfund are not included in the above mentioned restriction. The English version of the KIID can be obtained, free of charge, on the internet at www.funds.gam.com. LATVIA: The English version of the prospectus and the Latvian version of the KIID can be obtained free of charge from the authorized representative: Swedbank AS, Balasta dambis 1a, LV-1048 Riga or at

www.funds.gam.com LIECHTENSTEIN: The legal documents in English and the KIID in German, can be obtained free of charge from the paying agent Liechtenstein LGT Bank AG, Herrengasse 12, FL-9490 Vaduz or on the

internet at www.funds.gam.com

LITHUANIA: The English version of the prospectus and the Lithuanian version of the KIID can be obtained free of charge from the authorized representative: Swedbank AB, Konstitucijos pr. 20A, LT - 03502

Vilnius or at www.funds.gam.com.

LUXEMBOURG: The legal documents in English can be obtained free of charge, from GAM (Luxembourg) SA or on the internet at www.funds.gam.com.

NETHERLANDS: The English version of the prospectus and the Dutch version of the KIID can be obtained free of charge on the internet at www.funds.gam.com.

NORWAY: The English version of the prospectus and the Norwegian version of the KIID can be obtained, free of charge, on the internet at www.funds.gam.com.

PORTUGAL: The English version of the prospectus and the Portuguese version of the KIID can be obtained, free of charge, on the internet at www.funds.gam.com.

SPAIN: The legal documents can be obtained in English, respectively for the KIID in Spanish, free of charge, from the Paying Agent in Spain, ATL 12 Capital Inversiones A.V., S.A., Montalbán 9, 28014 Madrid or on the internet at www.funds.gam.com.

SWEDEN: The English version of the prospectus and the Swedish version of the KIID can be obtained free of charge from the Paying Agent, MFEX Mutual Funds Exchange AB, Linnégatan 9-11, SE-114 47 Stockholm or on the internet at www.funds.gam.com.

SWITZERLAND: The legal documents can be obtained in German, free of charge, from the Swiss Representative: GAM Investment Management (Switzerland) Ltd., Hardstrasse 201, Postfach, CH-8037 Zurich or on the internet at www.funds.gam.com. Paying Agent is State Street Bank International GmbH, Munich, Zurich Branch, Beethovenstrasse 19, CH-8027 Zurich

UNITED KINGDOM: As far as UCITS described herein are recognised schemes under section 264 of the Financial Services and Markets Act 2000: Copies of the legal documents can be obtained in English, free of charge, from the Facilities Agent GAM Sterling Management Limited, 20 King Street, London SW1Y 6QY (authorised and regulated by the FCA) or on the internet at www.funds.gam.com. Investments in the funds are not protected by the Financial Services Compensation Scheme.

HONG KONG: In Hong Kong, this material is restricted to professional investors (as defined in the Securities and Futures Ordinance (Cap 571)) only.

JAPAN: In Japan, the funds mentioned herein are not registered for public sale or private placement (except for some of the funds, if applicable) pursuant to the Law on Investment Trusts and Investment Companies and shall not be disclosed publicly pursuant to the Financial Instruments and Exchange Law (the "FIEL"). Therefore, none of the Shares of the funds mentioned herein may be solicited in Japan or to residents in Japan. This material is intended for circulation to professional, institutional and/or qualified investors only. Any person in receipt of this material is not allowed to distribute it to residents in Japan about the funds mentioned herein.

SINGAPORE: In Singapore, this material is limited to institutional investors (as defined in the Securities and Futures Act (Cap.289)) ('SFA') only and does not constitute to an offer to subscribe for shares in any of the funds mentioned herein. (Fund not registered)

OR for restricted recognized schemes:

In Singapore, shares of the fund may only be offered to institutional and accredited investors (as defined in the Securities and Futures Act (Cap.289)) ('SFA') and this material is limited to the investors in those categories. (Fund REGISTERED)

ASIA PACIFIC: In other countries in Asia Pacific, this material should only be distributed in accordance with the applicable laws in the relevant jurisdiction.

ISRAEL: No action has been or will be taken in Israel that would permit an offering of the products or a distribution of this marketing document to the public in Israel. In particular, the marketing document had not been reviewed or approved by the Israeli Security Authority. Accordingly, this marketing document may be used to offer or sell any products directly only to investors of the type listed in the First Supplement to the Israeli Securities Law, 1968, and for that purpose only. This marketing document may not be reproduced or used for any other purpose, only the preson other than those to whom copies have been sent. Any offeree who purchases the product is purchasing it according to its own understanding, for its own benefit and on its own account and with no aim or intention of distributing or offering it to other parties. Any offeree who purchases the product has such knowledge, expertise, and experience in financial and business matters as to be capable of evaluating the risks and merits of an investment in the product. Nothing in this marketing document should be considered Investment Advice or Investment Marketing, as defined in the Regulation of Investment Advice, Investment Marketing and Portfolio Management Law, 1995.

Within the UK, this material has been issued and approved by GAM London Ltd, 20 King Street, London SW1Y 6QY, authorised and regulated by the Financial Conduct Authority.