GAM Star Fund p.l.c. GAM Star China Equity Selling Agent A USD Acc

Marketing Material - Data as of 31.07.2023

NAV per share USD 13.4214

Fund description

Investment objective and overview

The investment objective of the Fund is to achieve long term capital appreciation. The Fund seeks to achieve this objective by investing primarily in equities (e.g. shares) and equity related securities (e.g. warrants) listed on any Recognised Market which are issued by companies with principal offices or significant business activities in the People's Republic of China and Hong Kong.

Opportunities

The Fund invests in a broadly diversified equity universe and seeks opportunities for returns wherever they exist The Fund gives investors easy access to the emerging markets. Many of these countries may offer attractive potential returns in various asset

classes The objective is to identify the potential investments that, in the Investment manager's opinion, are attractive and could generate positive

opportunities for investors

A highly qualified and experienced management team actively manages the Fund on the basis of a fundamental valuation approach

Risk factors

Capital at Risk: all financial investments involve an element of risk. Therefore, the value of the investment and the income from it will vary and the initial investment amount cannot be guaranteed.

Currency Risk - Non Base Currency Share Class: non-base currency share classes may or may not be hedged to the base currency of the Fund. Changes in exchange rates will have an impact on the value of shares in the Fund which are not denominated in the base currency. Where hedging strategies are employed, they may not be fully effective.

Equity: investments in equities (directly or indirectly via derivatives) may be subject to significant fluctuations in value. Liquidity Risk: some investments can be difficult to sell quickly which may affect the value of the Fund and, in extreme market conditions, its ability to meet redemption requests

Market Risk / Emerging Markets: emerging markets will generally be subject to greater political, market, counterparty and operational risks Onshore Reminibil Currency Risk: Risk:

Shanghai-Hong Kong Stock Connect / Shenzhen Connect Risk: The Fund may be investing in China A Shares via the Shanghai - Hong Kong Stock Connect or Shenzhen Connect which may entail additional clearing and settlement, regulatory, operational and counterparty risks. Single Country Risk: investment in companies of a single country may be subject to greater political, social, economic and tax risks and may be

more volatile than investments in more broadly diversified funds. Local tax law may change retrospectively and without notice Special Country Risk / China: changes in China's political, social or economic policies may significantly affect the value of the Fund's investments.

China's tax law is also applied under policies that may change without notice and with retrospective effect

Fund performance Performance in %	Cumulative							Annualised		
	YTD	1M	3M	1Y	3Y	5Y	Since launch	3Y	5Y	Since launch
Fund	-2.90	10.13	5.44	-8.58	-40.55	-33.09	34.21	-15.91	-7.72	2.15
Benchmark	4.88	11.06	5.70	1.34	-22.00	-9.57	62.68	-7.95	-1.99	3.58
Rolling performance										
Jul - Jul (%)		2018 - 2019		2019 - 2020		2020 - 2021		2021 - 2022	2022 - 2023	
Fund		-8.42		22.89		-1.02		-34.30		-8.58
Benchmark		-4.70		21.65		4.68		-26.47		1.34

Fund statistics'

Annualised standard deviation (%)

**Risk free rate is Average USD 1 Month

Statistic

Correlation

Sharpe ratio**

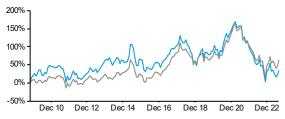
Deposit Rate

Tracking error (%)

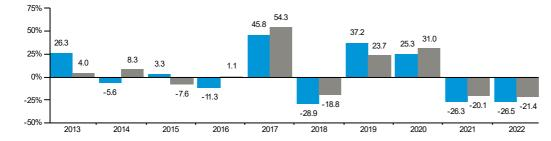
* Computed over 3 years

Beta

Performance - % Growth



Calendar year performance in %



Key to charts and tables:

Fund: GAM Star China Equity Selling Agent A USD Acc Benchmark: MSCI CHINA 10-40 Gross Total Return USD Index

Past performance is not an indicator of future performance and current or future trends. The performance values refer to the net asset value and are calculated without the commission and costs incurred on issue, redemption or swapping (e.g. transaction and custody costs of the investor). The fund does not include the security of capital which is characteristic of a deposit with a bank or building society. The indications are based on figures denominated in USD. If this currency is different from the currency of the country in which the investor is resident, the return may increase or decrease as a result of currency fluctuations. Indices cannot be purchased directly

Before subscribing, please read the prospectus and the KIID which are available at www.gam.com or from your distributor.

Benchmark: Until 01.01.2020 MSCI China Index

Investments

Risk profile



Fund facts

Fund management company: GAM Fund Management Limited Investment management company: GAM Hong Kong Limited, GAM Investment Management (Switzerland) AG Fund managed by: Jian S Legal structure: PLC (IE) Jian Shi Cortesi Domicile: Ireland Benchmark: MSCI CHINA 10-40 Gross Total Return USD Index IA Sector: China/Greater China Inception date of the fund: 09.07.2007 Inception date of the class: 01.10.2009 Total fund assets: USD 101.74 m Base currency of the class: USD Currency hedging: not hedged against base currency Min investment of the class: USD 10,000 Dealing day: Daily Subscriptions (Cut off): Daily (10:00 GMT Standard Time) Redemptions (Cut off): Daily (10:00 GMT Standard Time) Investment manager and sponsor fees: 1 10% Please see the current fund prospectus for further details on fees and charges Ongoing charge: 1.93%, 31.12.2022 ISIN: IE00B1W3X048 Bloomberg: GAMCUAA ID SEDOL: B1W3X04 Valoren: 3192029 WKN: A0MXH9 Data sources: RIMES

Contact details

Fund Benchmark

28.94

n.a.

n.a.

-0.34

n.a

29.55

1.01

0.99

-0.64

4.65

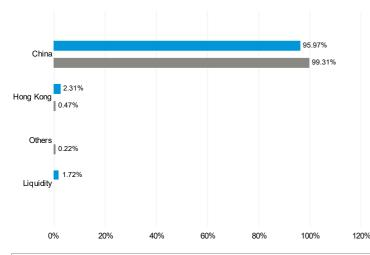
GAM Fund Management Limited Dockline, Mayor Street, IFSC, Dublin, Ireland Freephone: 0800 919 927 (UK only) Tel: +353 (0) 1 6093927 Fax: +353 (0) 1 6117941

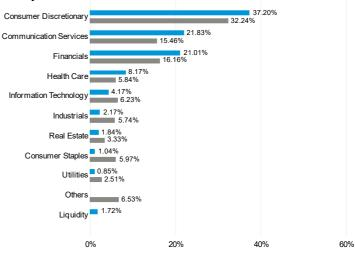
For updates on this fund see www.gam.com. Access may be subject to certain restrictions

Asset allocation

Top 10 holdings				
Name	% of Fund			
Alibaba Group Holding Ltd	8.82			
Tencent Holdings Ltd	8.26			
Meituan	4.61			
Ping An Insurance Group Co of China Ltd	4.55			
NetEase Inc	4.27			
China Merchants Bank Co Ltd	3.63			
China Pacific Insurance Group Co Ltd	3.60			
iQIYI Inc (ADR)	3.39			
New Oriental Education & Technology Group Inc	3.18			
Agricultural Bank of China Ltd	3.03			
Total	47.34			

Geographic breakdown





Key to charts and tables:

Fund: GAM Star China Equity Selling Agent A USD Acc Benchmark: MSCI CHINA 10-40 Gross Total Return USD Index

Allocations and holdings are subject to change. Geographic breakdown is classified using country of risk. Past performance is not an indicator of future performance and current or future trends.

Glossary

Ongoing charge: the ongoing charge is a measure of the annual expenses incurred by a fund and is expressed as a percentage. It allows an accurate comparison of the costs of funds from different companies to be made.

companies to be made. **Risk rating:** The summary risk indicator is a combination of a market risk measure and credit risk measure. The market risk measure is based on an annualized volatility measure, calculated over the last 5 years of history if available. Where 5 years' performance history is not available the data is supplemented by proxy fund, benchmark data or a simulated historical series as appropriate. This profile is determined using historical data, as such may not be a reliable indication for the future risk profile. The credit risk measure is assessing credit and concentration risk within the portfolio. The indicators are not guaranteed and may shift over time. The lowest category does not mean 'risk free'.

Important legal information

Sources: GAM, unless otherwise stated, (Where applicable and, unless otherwise noted, performance is shown net of fees, on a NAV to NAV basis), GAM has not independently verified the information form other sources and GAM gives no assurance, expressed or limited, as to whether such information is accurate, true or complete. This document is not intended for distribution to or use by persons or entering the solely with the intermediary. Nothing contained herein constitutes investment, legal, tax or other advice, nor is it to be solely relied on in making as well as up and the price will depend on functiants outside GAM's control. As a ressult an investor may not get back the amount invested. Past performance is not dividuo to strategy. Investment stoustide GAM's control. As a ressult an investor may not get back the amount invested. Past performance is not advertisement and not an invitation to invest in any GAM product or strategy. Investment state of the at brough reading of the current prospectus, the collective investment lagreement (contractual funds), the articles of association/investment regulations/company agreement (corporate funds), the Key Investor Information Document (TKID', "BIB" or similar) and the current annual and semi-annual reports (the "legal documents"), as well as affer consulting an independent finance and tax specialist. The legal documents can be obtained in hard corporate funds of the "Securites Act 1 and the funds were onsulting an independent finance were avere association investment and is not registrated under the US Securities Act 1 and the funds were onsulting an independent finance were avere association investment and the asso of the current fund prospectus. Shares of the fund have and the prospectus marketing must be carried out for these securities act 1 and State or to US persons unless an exemption from registratio under the Securities Act 1 and the funds of GAM State and State or Company Act or 1940, as amended (the "Securities Act 1 and the funds of GAM State Act 1). Acc

Industry breakdown

GAM Investments

Exchange AB, Linnégatan 9-11, SE-114 47 Stockholm or on the internet at www.gam.com. UK: As far as UCITS domiciled in Ireland described herein are recognised schemes under section 264 of the Financial Services and Markets Act 2000: Copies of the legal documents can be obtained in English, free of charge, from the Facilities Agent GAM Sterling Management Limited, 8 Finsbury Circus, London EC2M 7GB (authorised and regulated by the FCA) or on the internet at www.gam.com. Investments in the funds are not protected by the Financial Services Compensation Scheme. ITALY: This document is destined exclusively for internal use by intermediaries appointed by GAM and/or institutional or qualified investors and shall not be passed on to third parties. Particularly, this document shall not be used as advertising material for public distribution or any other kind of public offering of the funds, their sub-funds or share categories. The Prospectus, the Key Investor Information Document - KIID, the annual, the semi-annual reports as well as the subscription form and the Italian distribution partners'list of each subfund are not included in the above mentioned restriction. The English version of the prospectus and the Italian version of the KIDC can be obtained, free of charge, on the internet at www.gam.com. ASIA PACIFIC: In other countries in Asia Pacific, this material should only be distributed in accordance with the applicable laws in the relevant jurisdiction. HONG KONG: In Hong Kong, this material is restricted to professional investors (as defined in the Securities and Futures Ordinance (Cap 571)) only. JAPAN: In Japan, the funds evolution to professional, institutional and/or qualified investors only. Any person in receipt of this material is not allowed to distribute in Japan nor communicate to residents in Japan about the funds mentioned herein. SINGAPORE: In Singapore, this material is limited to institutional investors (as defined in the Securities and Futures Act (Cap.289)) ('SFA') only and does not constitute to a