Marshall Wace TOPS UCITS Fund (Market Neutral)



UCITS Luxembourg Fund

Monthly Factsheet for Retail investors only - 29 November 2013

EUR C (acc) Strategy: Equity Market Neutral Net Asset Value per Share: €115.22¹ Monthly performance: (0.09)%¹ Year to Date: 6.49%¹

INVESTMENT OBJECTIVE

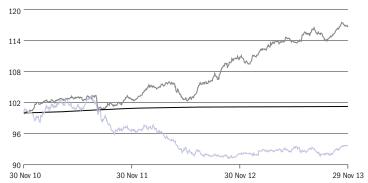
The Marshall Wace TOPS UCITS Fund (Market Neutral) aims to provide consistent absolute returns by capturing the value residing in the stock ideas of contributors from investment banks, research boutiques and local brokers worldwide. The Fund aims to generate an annualised return (after payment of fees and expenses) of 8% while targeting a low volatility level of 3% to 5%.

FUND DESCRIPTION

The Marshall Wace TOPS UCITS Fund (Market Neutral) offers investors access to the unique Market Neutral TOPS strategy with the benefits of limited exposure to systematic risk. MW TOPS is a unique investment process which captures the idea flow of approximately 1,200 individuals worldwide in real time. Through proprietary optimisation techniques and robust risk management processes, the MW TOPS European portfolios³ have delivered consistently strong performance since July 2002 with high success ratios and minimal sectoral, country or market cap risk. MW TOPS has a proven track record of alpha generation in a variety of market conditions. Marshall Wace has been operating a successful market neutral strategy within the European TOPS applications since October 2006.

PREVIOUS 3 YEAR PERFORMANCE

This chart shows how a &100 investment in the Marshall Wace TOPS UCITS Fund (Market Neutral) EUR A (acc) 3 years ago has performed relative to benchmarks over this period. 1



- Marshall Wace TOPS UCITS Fund (Market Neutral) EUR C (acc) 1
- EONIA ®2
- HFRX Equity Market Neutral Index

Fund performance is based on official daily valuations, shown since inception of share class. Source: Bank of America Merrill Lynch, Bloomberg

HISTORICAL MONTHLY RETURNS¹ (%)

	Jan	Feb	Mar	Apr	May	Jun	Jul	Aug	Sep	Oct	Nov	Dec	YTD
2013	1.83	0.81	1.23	0.14	(0.28)	1.30	0.93	(0.65)	(0.64)	1.76	(0.09)	-	6.49
2012	1.63	(0.22)	0.69	(1.51)	(1.03)	0.54	2.03	1.26	1.58	1.18	0.78	(1.11)	5.91
2011	1.21	0.23	0.45	0.28	0.21	(0.17)	0.51	(2.53)	0.69	0.58	0.55	0.77	2.76
2010	0.45	0.15	0.33	0.16	(1.74)	(1.04)	0.20	(0.28)	0.18	0.49	(0.14)	0.63	(0.63)
2009	1.63	0.24	0.66	0.13	0.97	0.45	(0.18)	0.58	1.41	(0.50)	(0.39)	0.23	5.34
2008	0.69	2.36	(1.77)	0.35	2.03	2.77	(3.58)	(1.04)	(7.14)	(0.75)	0.40	1.02	(4.98)
2007	-	-	-	-	-	-	-	-	-	-	(0.08)	0.04	(0.04)

Based on unaudited month-end valuations. Source: Bank of America Merrill Lynch

AVAILABLE SHARE CLASSES

Share Class	ISIN	BBG	SEDOL	NAV
EUR C (acc)	LU0333227550	MLISMWC LX Equity	B57H9Q7	115.22
GBP C (acc)	LU0333227634	MLISMAC LX Equity	B57H9S9	109.66
GBP C (inc)	LU0333227808	MLISCGB LX Equity	B4N3S87	115.12
USD C (acc)	LU0440029659	MLISMW3 LX Equity	B3LRNM3	110.94
EUR C (inc)	LU0333227717	n/a	B4N3S10	100.84
USD G (acc)	LU0734574329	MWTMNGU LX Equity	n/a	112.90
GBP G (acc)	LU0734574246	MWTMNGG LX Equity	n/a	113.24
EUR G (acc)	LU0734574162	MWTMNGE LX Equity	n/a	112.58

MARKET INDICATORS PAST PERFORMANCE (%)

	Eonia ²	HFRX Equity Market Neutra
2004	2.10	0.33
2005	2.14	0.21
2006	2.92	4.76
2007	3.99	3.11
2008	4.00	(1.16)
2009	0.72	(5.56)
2010	0.44	2.64
2011	0.88	(2.92)
2012	0.24	(4.81)
2013(YTD)	0.08	1.71

Source: Bloomberg

Source: Bank of America Merrill Lynch

Past performance is not indicative of future results.



www.invest.baml.com/funds investfunds@baml.com

¹ The performance figures contained herein are net of fees. The returns shown are based on share class EUR C (acc) and therefore such historical information does not represent actual returns that an investor in share classes other than EUR C (acc) may receive but is for information purposes to illustrate the performance of the Marshall Wace TOPS UCITS Fund (Market Neutral) (the "Fund") and should be interpreted accordingly. Past performance is not an indication of future performance or actual realised returns on an investment in the Funds (which may be affected by a number of factors including, but not limited to, applicable fees and the timing of subscriptions and redemption in the Fund).

² The Euro OverNight Index Average, overnight rate computed as a weighted average of all overnight unsecured lending transactions in the interbank market, initiated within the euro area by the contributing panel banks.

³ Inception of European TOPS: July 2002; inception of Americas TOPS: February 2005; inception of Asian TOPS: June 2006; inception of Global TOPS: May 2007; inception of Market Neutral TOPS: November 2007

Marshall Wace TOPS UCITS Fund (Market Neutral)

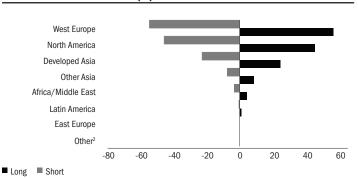


UCITS Luxembourg Fund

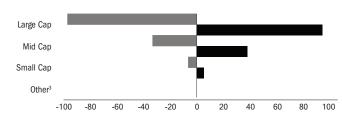
Monthly Factsheet for Retail investors only - 29 November 2013

EUR C (acc) Strategy: Equity Market Neutral Net Asset Value per Share: €115.22¹ Monthly performance: (0.09)%¹ Year to Date: 6.49%¹

GEOGRAPHIC ANALYSIS (%)



MARKET CAPITALISATION ANALYSIS (%)



■ Long ■ Short

Source: Bank of America Merrill Lynch

Source: Bank of America Merrill Lynch

ACCOUNT EXPOSURE (%)

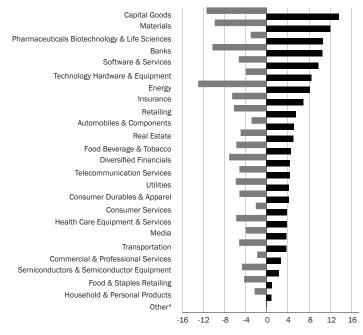
Long	137.57	Short	(136.64)
Gross	274.21	Net	0.93

Source: Bank of America Merrill Lynch

FUND CONTACTS

Birgit Sammer	Bank of America Merrill Lynch	+44 (0) 20 7995 5419	birgit.sammer@baml.com
Anthony Marber	Marshall Wace LLP	+44 (0) 20 7316 2256	a.marber@mwam.com
Federica Cucè	Marshall Wace LLP	+44 (0) 20 7316 2112	f.cuce@mwam.com
Greg Saffer	Marshall Wace LLP	+44 (0) 20 7316 2271	g.saffer@mwam.com

SECTOR ANALYSIS (%)



■ Long ■ Short

Source: Bank of America Merrill Lynch

FUND CHARACTERISTICS

Base Currency	EUR
Inception Date	23 November 2007
Redemption/Subscription Frequency	Daily
Redemption/Subscription Notice Period	2 banking days
Management Fee Class C Shares	2.25% p.a.
Performance Fee Class C Shares	20% above High Water Mark
Fund's Assets Under Management	EUR 791,673,784
Minimum Investment	€/\$/£ 1,000

FUND MANAGEMENT

Investment Manager	Marshall Wace LLP		
Sponsor	Merrill Lynch International		
Auditor	Price Waterhouse Coopers S.à r.I		
Custodian	State Street Bank Luxembourg S.A.		
Administrator	State Street Bank Luxembourg S.A.		

¹ The performance figures contained herein are net of fees. The returns shown are based on share class EUR C (acc) and therefore such historical information does not represent actual returns that an investor in share classes other than EUR C (acc) may receive but is for information purposes to illustrate the performance of the Marshall Wace TOPS UCITS Fund (Market Neutral) (the "Fund") and should be interpreted accordingly. Past performance is not an indication of future performance or actual realised returns on an investment in the Funds (which may be affected by a number of factors including, but not limited to, applicable fees and the timing of subscriptions and redemption in the Fund).



² The Euro OverNight Index Average, overnight rate computed as a weighted average of all overnight unsecured lending transactions in the interbank market, initiated within the euro area by the contributing panel banks.

Marshall Wace TOPS UCITS Fund (Market Neutral)

Bank of America Merrill Lynch

UCITS Luxembourg Fund

Monthly Factsheet for Retail investors only - 29 November 2013

Bank of America Merrill Lynch DISCLAIMER - IMPORTANT INFORMATION

"Bank of America Merrill Lynch" is the marketing name for the global banking and global markets businesses of Bank of America Corporation. Lending, derivatives, and other commercial banking activities are performed globally by banking affiliates of Bank of America Corporation, including Bank of America, N.A., member FDIC. Securities, strategic advisory, and other investment banking activities are performed globally by investment banking affiliates of Bank of America Corporation ("Investment Banking Affiliates"), including, in the United States, Banc of America Securities LLC and Merrill Lynch, Pierce, Fenner & Smith Incorporated, which are both registered broker dealers and members of FINRA and SIPC, and, in other jurisdictions, locally registered entities.

Investment products offered by Investment Banking Affiliates: Are Not FDIC Insured * May Lose Value * Are Not Bank Guaranteed.

This factsheet is a financial promotion and is issued and approved for distribution in the United Kingdom by Merrill Lynch International ("MLI") which is authorised and regulated by the Financial Services Authority of the United Kingdom. The Fund is a recognised collective investment scheme for the purposes of section 264 of the Financial Services and Markets Act 2000.

Risk factors: Investing in financial markets involves a substantial degree of risk. Investment in the Fund places an investor's capital at risk. There can be no assurance that the investment objectives of the Fund will be achieved. The price and value of investments can go down as well as up and an investor may not get back the original amount invested and may lose all of their investment in the Fund. No guarantee or representation is made that the Fund's investment approach (including, without limitation, its investment objectives and policies, diversification guidelines and risk management processes) will be successful and investment results may vary substantially over time. A description of many of the risks, conflicts of interest and other considerations involved in investing in the Fund is contained in the Prospectus.

Restrictions on distribution: This factsheet is supplied for information and discussion purposes only and neither the information nor any opinions expressed in this factsheet constitutes a solicitation by MLI or its affiliates for the purchase or sale of any securities or other financial instruments including, but not imited to, shares in the Fund ("Shares") in any jurisdiction. The Fund may only be offered and distributed to investors in accordance with relevant local laws and regulations. This factsheet is not intended for distribution to, or use by, any person or entity in any jurisdiction where such distribution or use would be contrary to local law or regulation.

It is the responsibility of any person in possession of this factsheet and any person wishing to apply for Shares to inform themselves of, and to observe, all applicable laws and regulations of any relevant jurisdiction. Prospective applicants for Shares should inform themselves as to the legal requirements of so applying and any applicable exchange control regulations and/or taxes in the countries of their respective citizenship, residence or domicile.

Investment only on the basis of Fund documentation: The terms of investment in the Fund are governed by the Prospectus (and the relevant Supplement). In the event of any inconsistency between the information in this factsheet and the terms of the Prospectus, the terms of the Prospectus shall prevail. Applications to invest in the Fund must only be made on the basis of the Prospectus, the Supplement, the simplified prospectus/Key Investor Information Document (KIID), the latest periodic reports, the constitutional documents and subscription documentation, copies of which are available at http:// www.invest.baml.com/funds. The Prospectus contains further information regarding the risks associated with an investment in the Fund.

No advice: The information in this factsheet does not constitute, and should not be construed as, investment advice or a recommendation to buy, sell or otherwise transact in any security or other financial instrument including, but not limited to, Shares. This factsheet is not intended to be, nor should it be construed or used as, financial, legal or tax advice.

Not suitable for all: Investment in the Fund is not suitable for all investors. This factsheet does not take into account the particular investment objectives or financial circumstances of any particular person who may receive it.

Seek professional investment advice: Before making any investment, or taking any decision to invest, in the Fund, you should thoroughly review the Prospectus, the simplified prospectus/KIID and/or other offering documents, and discuss whether an investment in the Fund is suitable for you, with your professional tax, accounting, financial or other adviser.

Information in this factsheet: The information in this factsheet has been obtained from various sources which are believed to be reliable. However, the information and opinions in this factsheet

are for background purposes only, do not purport to be full or complete and no reliance may be placed for any purpose on them. Neither MLI, its affiliates, the Investment Manager nor the Fund gives any representation, warranty or undertaking, or accepts any liability, as to the accuracy or completeness of the information or opinions contained in this factsheet. To the extent that any yield figures are quoted in this factsheet, these figures may not display all of the short and long term prospects for the investment. In addition, foreign currency denominated investments are subject to fluctuations in exchange rates that could have a positive or adverse effect on an investor's return.

Any projections or analysis provided to assist the recipient of this factsheet in evaluating the matters described herein may be based on subjective assessments and assumptions and may use one among alternative methodologies that produce different results. A variety of market factors and assumptions may affect such an analysis, and such an analysis does not reflect all possible loss scenarios. There is no certainty that the parameters and assumptions used in any such analysis can be duplicated with actual trades. Accordingly, any projections or analyses should not be viewed as factual and should not be relied upon as an accurate prediction of future results.

Price Information: Unless otherwise stated, any pricing information in this factsheet is indicative only, is subject to change and is not an offer to deal. Some investments or services may have complex charging structures and MLI may receive more than one element of remuneration. Where relevant, the price quoted is exclusive of tax and delivery costs. Any historical exchange rates, interest rates or other reference rates or prices which appear in this factsheet are not necessarily indicative of future exchange rates, interest rates or other reference rates or prices.

Past and Future Performance:

To the extent that this factsheet contains information on past or simulated past performance, such information is not a reliable indicator of future results and returns may increase or decrease as a result of currency fluctuations. To the extent that this factsheet contains an indication of future performance, such forecasts are not a reliable indicator of future performance.

Tax: The tax implications of investing in the Fund will depend upon individual financial circumstances and an investor's country of residence. To the extent that any of the information in this factsheet refers to a particular tax treatment, such tax treatment will depend upon an investor's individual circumstances and may be subject to change in the future.

Not Investment Research: This factsheet does not constitute investment research and is not a publication of Bank of America Merrill Lynch Global Research ("Global Research"), although a Global Research report may be referenced. Any summary of a Global Research report is qualified in its entirety by the views of Global Research and the specific disclaimers associated with that report

Conflicts of Interest: MLI and any of its affiliates may trade for their own account in any of the securities of issuers mentioned in this factsheet (including Shares) or in related investments, or other products, and may also from time to time perform or solicit investment banking or other services for, or from, any entity mentioned in this factsheet.

Shares are not Suitable for U.S. Persons: Shares may not be offered, sold or delivered directly or indirectly in the United States or to or for the account or benefit of (i) any U.S. Person, as defined in Regulation S of the U.S. Securities Act of 1933 or (ii) any person who is not a Non-United States Person, as defined in the U.S. Commodity Exchange Act.

The scheme is not authorised or recognised by the Monetary Authority of Singapore and units in the scheme are not allowed to be offered to the retail public and any written material issued in connection with the offer is not a prospectus as defined in the Securities and Futures Act, Chapter 289 of Singapore (the "SFA") and, accordingly, statutory liability under the SFA in relation to the content of prospectuses would not apply.

Warning: The contents of this document have not been reviewed by any regulatory authority in Hong Kong. You are advised to exercise caution in relation to the offer. If you are in any doubt about any of the contents of this document, you should obtain independent professional advice. Société Générale, Paris, Zweigniederlassung Zürich, is the representative and the paying agent for Switzerland. The prospectus and KIIDs, the articles of association, together with the annual and semi-annual reports may be obtained free of charge at the representative's offices, 50, Talacker, 8011 Zürich, Switzerland.

© 2013 Bank of America Corporation. All rights reserved.

Definitions: Small Cap- Companies with a Market Capitalisation of between €0-1 billion. Medium Cap - Companies with Market Capitalisation of between €1-5 billion. Large Cap - Companies with Market Capitalisation of between €1-5 billion. Large Cap - Companies with Market Capitalisation of above €5 billion. Annualised Return - The rate of return that would occur on average per year given a cumulative multi-year return or a fractional year return and taking into account compounding and discounting. Standard deviation - The square root of the mean of the squared deviations of members of a population from their mean. The most widely used measurement of variation about a mean, and, for many purposes, a proxy for risk. Downside Deviation - A measure of the risk of not achieving a Minimum Acceptable Return (MAR). Downside Deviation is similar to standard deviation in concept and calculation. Standard Deviation measures positive and negative variations about the mean value; however, Downside Deviation missures only variations that fall below the MAR threshold value. In effect Downside Deviation distinguishes downside (bad) variation from upside variation and tracks only the downside component. Calculation of the Downside Deviation involves taking the root mean square of the negative difference between the MAR and the data points over a specified period. Maximum Drawdown - The largest overall drop in the Fund's value which occurred in a given period before it returned to its previous high.

Past performance is not indicative of future results.

www.invest.baml.com/funds investfunds@baml.com

