NAV per share USD 396.80

Fund description

Investment objective and overview

The fund seeks to achieve long-term capital growth by investing globally in innovation-driven companies active in all health-care sub-sectors (pharmaceuticals, biotechnology, health-care services & supplies, medical technology, specialty pharmaceuticals and generics). The actively managed fund is suitable for equity investors with a long-term horizon and appropriate risk awareness who wish to complement their portfolio with a concentrated investment in the health-care sector.

Opportunities

The Fund invests in a broadly diversified equity universe and seeks opportunities for returns wherever they exist. The Fund gives investors easy access to the emerging markets. Many of these countries may offer attractive potential returns in various asset classes.

The Fund gives access to an actively managed portfolio of equities in the health-care sector. The objective is to identify the potential investments that, in the Investment manager's opinion, are attractive and could generate positive opportunities for investors

A highly gualified and experienced management team actively manages the Fund on the basis of a fundamental valuation approach

Risk factors

Capital at Risk: all financial investments involve an element of risk. Therefore, the value of the investment and the income from it will vary and the initial investment amount cannot be guaranteed.

Concentration Risk: concentration in a limited number of securities and industry sectors may result in more volatility than investing in broadly diversified funds

Currency Risk - Non Base Currency Share Class: non-base currency share classes may or may not be hedged to the base currency of the Fund. Changes in exchange rates will have an impact on the value of shares in the Fund which are not denominated in the base currency. Where hedging strategies are employed, they may not be fully effective. Equity: investments in equities (directly or indirectly via derivatives) may be subject to significant fluctuations in value

Liquidity Risk: some investments can be difficult to sell quickly which may affect the value of the Fund and, in extreme market conditions, its ability to meet redemption requests.

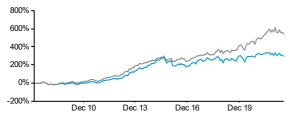
Market Risk / Emerging Markets: emerging markets will generally be subject to greater political, market, counterparty and operational risks. Single Country Risk: investment in companies of a single country may be subject to greater political, social, economic and tax risks and may be more volatile than investments in more broadly diversified funds. Local tax law may change retrospectively and without notice.

Fund performance

Performance in %	Cumulative						Annualised			
	YTD	1M	3M	1Y	3Y	5Y	Since launch	3Y	5Y	Since launch
Fund	-8.50	-2.66	-7.48	-8.98	6.40	15.41	296.80	2.08	2.91	10.03
Benchmark	-10.32	-3.17	-7.20	-2.26	36.94	59.19	538.49	11.02	9.74	13.72

Rolling performance							
Jun - Jun (%)	2017 - 2018	2018 - 2019	2019 - 2020	2020 - 2021	2021 - 2022		
Fund	5.81	2.52	5.26	11.06	-8.98		
Benchmark	4.88	10.84	13.87	23.04	-2.26		
Performance - % Growth	Fund statistics*						

Performance - % Growth



Statistic	Fund	Benchmark
Annualised standard deviation (%)	15.90	14.93
Beta	0.95	n.a.
Correlation	0.89	n.a.
Sharpe ratio**	0.08	0.65
Tracking error (%)	7.15	n.a.
* Computed over 3 years		
**Risk free rate is Average USD 1 Month Deposit Rate		

Calendar year performance



Key to charts and tables:

Fund: GAM Health Innovation Equity B USD Acc Benchmark: MSCI World/HealthCare in USD Net Total Return

Past performance is not an indicator of future performance and current or future trends. The performance values refer to the net asset value and are calculated without the commission and costs incurred on issue, redemption or swapping (e.g. transaction and custody costs of the investor). The fund does not include the security of capital which is characteristic of a deposit with a bank or building society. The indications are based on figures denominated in USD. If this currency is different from the currency of the country in which the investor is resident, the return may increase or decrease as a result of currency fluctuations

Before subscribing, please read the prospectus and the KIID which are available at www.gam.com or from your distributor.

Benchmark: NASDAQ Biotechnology from 01.03.2009 to 27.11.2013. As of 29.11.2013 the JB Biotech Fund was repositioned as JB Health Innovation Fund with the investment policy and the investment process being adjusted accordingly. Performance before 29.11.2013 refers to the values of the JB Biotech Fund.

vestmen

Risk profile

Lower	risk				Hi	gher risk		
Typically lower rewards				Typically higher rewards				
1	2	3	4	5	6	7		

Fund facts

Fund management company: GAM (Luxembourg) S.A.

Investment management company: GAM Investment Management (Switzerland) AG Fund managed by: Christophe Eggmann Legal structure: SICAV (LU) - Partie I Domicile: Luxembourg Benchmark: MSCI World/HealthCare in USD Net Total Return IA Sector: North America Inception date of the fund: 31.01.2008 Inception date of the class: 31.01.2008 Total fund assets: USD 69.84 m Base currency of the class: USD Currency hedging: not hedged against base currency Dealing day: Daily Subscriptions (Cut off): Daily (15:00 CET) Redemptions (Cut off): Daily (15:00 CET) Management fee: 1.60% Please see the current fund prospectus for further details on fees and charges. Ongoing charge: 1.80%, 31.12.2021 ISIN: LU0329426950 Bloomberg: JMBIODB LX SEDOL: B3CQN18 Valoren: 3505530 WKN: AONCNP Data sources: RIMES

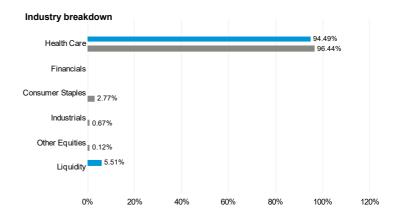
Contact details

GAM (Luxembourg) S.A Grand-Rue 25 1661 Luxembourg Tel: +352 26 48 44 01

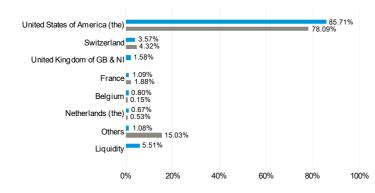
For updates on this fund see www.gam.com. Access may be subject to certain restrictions

Asset allocation

Top 10 holdings	
Name	% of Fund
UnitedHealth Group Inc	7.58
Bristol-Myers Squibb Co	7.37
Johnson & Johnson	6.40
Elevance Health Inc	4.46
Roche Holding AG	4.30
Cigna Corp	4.22
AbbVie Inc	4.21
Medtronic PLC	3.81
Abbott Laboratories	3.45
Thermo Fisher Scientific Inc	3.23
Total	49.03



Geographic breakdown



Key to charts and tables:

Fund: GAM Health Innovation Equity B USD Acc Benchmark: MSCI World/HealthCare in USD Net Total Return

Allocations and holdings are subject to change. Past performance is not an indicator of future performance and current or future trends.

Glossary

Risk rating: the risk indicator is based on the volatility of the Fund's performance over the last 5 years. Where 5 years'performance history is not available the data is supplemented by proxy fund, benchmark data or a simulated historical series as appropriate. This profile is determined using historical data, as such may not be a reliable indication for the future risk profile. It is not guaranteed and may shift over time. The lowest category does not mean 'risk free'.

Ongoing charge: the ongoing charge is a measure of the annual expenses incurred by a fund and is expressed as a percentage. It allows an accurate comparison of the costs of funds from different companies to be made.

Important legal information

Source: CAM, unless otherwise stated, Where applicable and, unless otherwise noted, performance is shown of frees, on a NAV to NAV basis). CAM has not independently verified the information from other sources and GAM gives no assurance, expressed or implicit, as to whether such information is accurate, true or complete. This document is not intended for distribution to or use by persons or entitles with nationality of or with their residence, domice is a source of the association, publication, making available or use is contrary to laws or other regulations. The responsibility for the further use of fund descriptions contained in this document lies solely with the intermediary. Notice CAM constitutes in merestor any not get back the amount invested. Past performance is not indicative of future performance and reference to a sourity is not a recommendation to by or sell that sourity. Allocations and holdings are subject to change. The price of shares may go down avertise of the submet investor any not get back the amount invested. Past performance is not indicative of future performance and reference to a sourity is not a recommendation to by or sell that sourity. Allocations and holdings are subject to change. This document is a miterial agreement (contractual funds), the articles of association/investment regulations/company agreement (corporate funds) and the current prospecitus, the collective investment and a single constitution in the obligation in that do pay and the address or unliss and the formating or sale and the subject of the sub-funds may not be registered for sale in all jurisdictions. Therefore, no active and to distributed for distributed the Company Add 1940, as amended the 'Company Add'. Accordingly sub schwares and you to distributed in the luried States or LUS person sufficies and estingtion of addition and the price and the company agreement (contractual funds), the articles and the Scower and the sub-funds, incorporate duried the 'Company Add 1840, company Add 1840, company Add 1840, comp

GAM Investments

prospectus and the Norwegian version of the KIID can be obtained, free of charge, on the internet at www.gam.com.PORTUGAL: The English version of the prospectus and the Portuguese version of the KIID can be obtained, free of charge, on the internet at www.gam.com.SPAIN: The legal documents can be obtained in English, respectively for the KIID in Spanish, free of charge, from the Paying Agent, MFEX Mutual Funds Exchange AB, Linnégatan 9-11, SE-114 47 Stockholm or on the internet at www.gam.com.SWITZERLAND: The legal documents can be obtained in German, free of charge, from the Swiss Representative: GAM Investment Management (Switzerland) Ltd., Hardstrasse 201, Postfach, CH-8037 Zurich or on the internet at www.gam.com.SWITZERLAND: The legal documents can be obtained in Street Bank International German, free of charge, from the Swiss Representative: GAM Investment Management (Switzerland) Ltd., Hardstrasse 201, Postfach, CH-8037 Zurich or on the internet at www.gam.com.SWITZERLAND: The legal documents can be obtained in English, free of charge, from the Facilities Agent GAM Sterling Management Limited, 8 Finsbury Circus, London EC2M 7GB (authorised and regulated by the FCA) or on the internet at www.gam.com. Investments in the funds are not protected by the Financial Services Compensation Scheme. HONG KONG: In Hong Kong, this material is restricted to professional investors (as defined in the Securities and Futures Ordinance (Cap 571)) only. JAPAN: In Japan, the funds mentioned herein are to repistered for public sale or private placement (except for some of the Shares of the funds mentioned herein may be solicited in Japan or to residents in Japan. This material is intended for circulation to professional, instruments and Exchange Law (the FIEL). Therefore, none of the Shares of the funds mentioned herein may be solicited in Japan or to residents in Japan about the funds mentioned herein in solicited in apapar ot to residents in Japan about the funds mentioned herein any ob solicited in apapan or tor sonicite to