# NAV per share USD 356.59

# **Fund description**

### Investment objective and overview

The fund seeks to achieve long-term capital growth by investing globally in innovation-driven companies active in all health-care sub-sectors (pharmaceuticals, biotechnology, health-care services & supplies, medical technology, specialty pharmaceuticals and generics). The actively managed fund is suitable for equity investors with a long-term horizon and appropriate risk awareness who wish to complement their portfolio with a concentrated investment in the health-care sector.

# Opportunities

The Fund invests in a broadly diversified equity universe and seeks opportunities for returns wherever they exist. The Fund gives investors easy access to the emerging markets. Many of these countries may offer attractive potential returns in various asset classes

The Fund gives access to an actively managed portfolio of equities in the health-care sector. The objective is to identify the potential investments that, in the Investment manager's opinion, are attractive and could generate positive

opportunities for investors A highly gualified and experienced management team actively manages the Fund on the basis of a fundamental valuation approach

# **Risk factors**

Capital at Risk: all financial investments involve an element of risk. Therefore, the value of the investment and the income from it will vary and the initial investment amount cannot be guaranteed.

Concentration Risk: concentration in a limited number of securities and industry sectors may result in more volatility than investing in broadly diversified funds

Currency Risk - Non Base Currency Share Class: non-base currency share classes may or may not be hedged to the base currency of the Fund. Changes in exchange rates will have an impact on the value of shares in the Fund which are not denominated in the base currency. Where hedging strategies are employed, they may not be fully effective. Equity: investments in equities (directly or indirectly via derivatives) may be subject to significant fluctuations in value

Liquidity Risk: some investments can be difficult to sell quickly which may affect the value of the Fund and, in extreme market conditions, its ability to meet redemption requests.

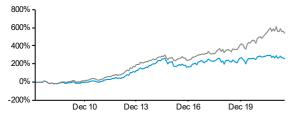
Market Risk / Emerging Markets: emerging markets will generally be subject to greater political, market, counterparty and operational risks. Single Country Risk: investment in companies of a single country may be subject to greater political, social, economic and tax risks and may be more volatile than investments in more broadly diversified funds. Local tax law may change retrospectively and without notice.

# Fund performance

| Performance in % | Cumulative |       |            |       |       |       | Annualised      |       |      |                 |
|------------------|------------|-------|------------|-------|-------|-------|-----------------|-------|------|-----------------|
|                  | YTD        | 1M    | 3 <b>M</b> | 1Y    | 3Y    | 5Y    | Since<br>launch | 3Y    | 5Y   | Since<br>launch |
| Fund             | -8.84      | -2.72 | -7.66      | -9.66 | 3.95  | 11.08 | 256.59          | 1.30  | 2.12 | 9.22            |
| Benchmark        | -10.32     | -3.17 | -7.20      | -2.26 | 36.94 | 59.19 | 538.49          | 11.02 | 9.74 | 13.72           |

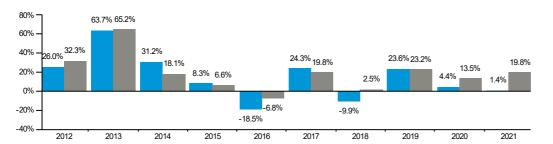
| Rolling performance |             |             |             |             |             |
|---------------------|-------------|-------------|-------------|-------------|-------------|
| Jun - Jun (%)       | 2017 - 2018 | 2018 - 2019 | 2019 - 2020 | 2020 - 2021 | 2021 - 2022 |
| Fund                | 5.02        | 1.75        | 4.40        | 10.22       | -9.66       |
| Benchmark           | 4.88        | 10.84       | 13.87       | 23.04       | -2.26       |
|                     |             |             |             |             |             |

# Performance - % Growth



| 10:01  | 20.04 |       | 2.20      |  |  |  |  |
|--|-------|-------|-----------|--|--|--|--|
| Fund statistics*                                     |       |       |           |  |  |  |  |
| Statistic  |       | Fund  | Benchmark |  |  |  |  |
| Annualised standard deviation (%)                    |       | 15.91 | 14.93     |  |  |  |  |
| Beta   |       | 0.95  | n.a.      |  |  |  |  |
| Correlation  |       | 0.89  | n.a.      |  |  |  |  |
| Sharpe ratio**                                       |       | 0.03  | 0.65      |  |  |  |  |
| Tracking error (%)                                   |       | 7.17  | n.a.      |  |  |  |  |
| * Computed over 3 years                              |       |       |           |  |  |  |  |
| **Risk free rate is Average USD 1 Mo<br>Deposit Rate | onth  |       |           |  |  |  |  |

# Calendar year performance



#### Key to charts and tables

Fund: GAM Health Innovation Equity E USD Acc Benchmark: MSCI World/HealthCare in USD Net Total Return

Past performance is not an indicator of future performance and current or future trends. The performance values refer to the net asset value and are calculated without the commission and costs incurred on issue, redemption or swapping (e.g. transaction and custody costs of the investor). The fund does not include the security of capital which is characteristic of a deposit with a bank or building society. The indications are based on figures denominated in USD. If this currency is different from the currency of the country in which the investor is resident, the return may increase or decrease as a result of currency fluctuations

#### Before subscribing, please read the prospectus and the KIID which are available at www.gam.com or from your distributor.

Benchmark: NASDAQ Biotechnology from 01.03.2009 to 27.11.2013. As of 29.11.2013 the JB Biotech Fund was repositioned as JB Health Innovation Fund with the investment policy and the investment process being adjusted accordingly. Performance before 29.11.2013 refers to the values of the JB Biotech Fund.

# vestmen

# **Risk profile**

| Lower  | risk      |         |   |                          | Hi | gher risk |  |  |
|--------|-----------|---------|---|--------------------------|----|-----------|--|--|
| Туріса | lly lower | rewards |   | Typically higher rewards |    |           |  |  |
| 1      | 2         | 3       | 4 | 5                        | 6  | 7         |  |  |

# Fund facts

#### Fund management company: GAM (Luxembourg) S.A.

Investment management company: GAM Investment Management (Switzerland) AG Fund managed by: Christophe Eggmann Legal structure: SICAV (LU) - Partie I Domicile: Luxembourg Benchmark: MSCI World/HealthCare in USD Net Total Return IA Sector: North America Inception date of the fund: 31.01.2008 Inception date of the class: 31.01.2008 Total fund assets: USD 69.84 m Base currency of the class: USD Currency hedging: not hedged against base currency Dealing day: Daily Subscriptions (Cut off): Daily (15:00 CET) Redemptions (Cut off): Daily (15:00 CET) Management fee: 1.60% Please see the current fund prospectus for further details on fees and charges. Ongoing charge: 2.55%, 31.12.2021 ISIN: LU0329427503 Bloomberg: JMBIODE LX Valoren: 3505541 WKN: A0NCNR Data sources: RIMES

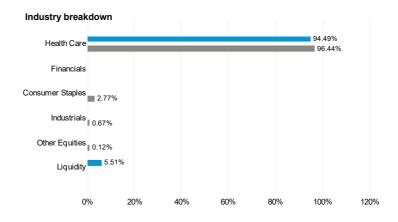
# **Contact details**

GAM (Luxembourg) S.A. Grand-Rue 25 1661 Luxembourg Tel: +352 26 48 44 01

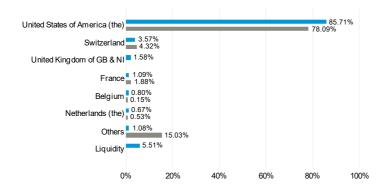
For updates on this fund see www.gam.com. Access may be subject to certain restrictions.

# Asset allocation

| Top 10 holdings              |           |
|------------------------------|-----------|
| Name                         | % of Fund |
| UnitedHealth Group Inc       | 7.58      |
| Bristol-Myers Squibb Co      | 7.37      |
| Johnson & Johnson            | 6.40      |
| Elevance Health Inc          | 4.46      |
| Roche Holding AG             | 4.30      |
| Cigna Corp                   | 4.22      |
| AbbVie Inc                   | 4.21      |
| Medtronic PLC                | 3.81      |
| Abbott Laboratories          | 3.45      |
| Thermo Fisher Scientific Inc | 3.23      |
| Total                        | 49.03     |



#### Geographic breakdown



# Key to charts and tables:

Fund: GAM Health Innovation Equity E USD Acc Benchmark: MSCI World/HealthCare in USD Net Total Return

Allocations and holdings are subject to change. Past performance is not an indicator of future performance and current or future trends.

# Glossary

Risk rating: the risk indicator is based on the volatility of the Fund's performance over the last 5 years. Where 5 years'performance history is not available the data is supplemented by proxy fund, benchmark data or a simulated historical series as appropriate. This profile is determined using historical data, as such may not be a reliable indication for the future risk profile. It is not guaranteed and may shift over time. The lowest category does not mean 'risk free'.

Ongoing charge: the ongoing charge is a measure of the annual expenses incurred by a fund and is expressed as a percentage. It allows an accurate comparison of the costs of funds from different companies to be made.

# Important legal information

Source: CAM, unless otherwise stated, Where applicable and, unless otherwise noted, performance is shown of frees, on a NAV to NAV basis). CAM has not independently verified the information from other sources and GAM gives no assurance, expressed or implicit, as to whether such information is accurate, true or complete. This document is not intended for distribution to or use by persons or entitles with nationality of or with their residence, domice is a source of the association, publication, making available or use is contrary to laws or other regulations. The responsibility for the further use of fund descriptions contained in this document lies solely with the intermediary. Notice CAM constitutes in merestor any not get back the amount invested. Past performance is not indicative of future performance and reference to a sourity is not a recommendation to by or sell that sourity. Allocations and holdings are subject to change. The price of shares may go down avertise of the submet price of the current prospectus, the collective investment and greement (contractual funds), the articles of association/investment regulations/company agreement (corporate funds), and not an invistant any not be registered for sale in all jurisdictions. Therefore, no active and the gree and to a fund active periods the legal documents as a there of charge from the addresses indicated below. Some of the sub-funds may not be registered for sale in all jurisdictions. Therefore, no active and to distributed for distributed the "Company Add" Accordingly such shares and you to offend distributed in the luried States or LUS person unless an expendie of the sub-funds, incorporated under the saws of Luxembourg and authorised by the CSSF as a UCTFS fund in accordance with the Directive 2009/65/EC. Management Company (add the sale and course) and the CCM and part of the sub-funds, incorporated under the laws of Luxembourg and authorised by the CSSF as a UCTFS fund in accordance with the Directive 2009/65/EC. Management Company (Add State or

# GAM Investments

prospectus and the Norwegian version of the KIID can be obtained, free of charge, on the internet at www.gam.com.PORTUGAL: The English version of the prospectus and the Portuguese version of the KIID can be obtained, free of charge, on the internet at www.gam.com.SPAIN: The legal documents can be obtained in English, respectively for the KIID in Spanish, free of charge, from the Paying Agent, MFEX Mutual Funds Exchange AB, Linnégatan 9-11, SE-114 47 Stockholm or on the internet at www.gam.com.SWITZERLAND: The legal documents can be obtained in German, free of charge, from the Swiss Representative: GAM Investment Management (Switzerland) Ltd., Hardstrasse 201, Postfach, CH-8037 Zurich or on the internet at www.gam.com.SWITZERLAND: The legal documents can be obtained in Street Bank International German, free of charge, from the Swiss Representative: GAM Investment Management (Switzerland) Ltd., Hardstrasse 201, Postfach, CH-8037 Zurich or on the internet section 264 herein are recognised schemes under section 264 herein are recognised schemes under section 264 herein are section 264 herein are section 264 herein are compresed by the FCA) or on the internet at www.gam.com. Investments in the funds are not protected by the FInancial Services Compensation Scheme HONG KONG: In Hong Kong, this material is restricted to professional investors (as defined in the Securities and Futures Ordinance (Cap 571)) only. JAPAN: In Japan, the funds mentioned herein are not registered for public sale or private placement (except for some of the funds mentioned herein may be solicited in Japan or to residents in Japan. This material is interded for institutional investors (as defined in the Securities and Futures ACI (Cap 280)) ('SFA') only and does not constitute to an offer os usbiche for sinares in any of the funds mentioned herein. This material is internet at www.gam.com.set (Cap 280) ('SFA') and this material sin interded for institutional investors (as defined in the Securities and Futures ACI (Cap 280)) ('SFA') and this mate